
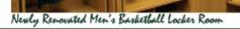
Colorado State University



RAMS BASKETBALL 2009-10 - MEDIA GUIDE -









STATE-OF-THE-ART

Table of Contents | Quick Facts

In Memoriam Rich Bircumshaw 1954-2009



The 2009-10 Colorado State men's basketball media guide is dedicated to the memory of Rich Bircumshaw, who passed away in April.

Rich was a member of the Colorado State radio network since 1999, and had been the play-by-play voice of CSU basketball since 2002.

Willing to serve unselfishly as an ambassador for the ideals of the athletic department, he volunteered as an emcee for dozens of events each year. And when he wasn't speaking to large audiences, he was having quality one-on-one coversations with people.

In more than a decade with the Rams, countless players, coaches and staff came to know him as more than their broadcaster. They came to know him genuinely as a friend and supporter.

Rich, who said on several occasions that he had the quintessential face for radio, knew that friendship was more than skin deep. He counted among his friends several prominent figures in athletics and politics

But throughout his three-plus decades in broadcasting, since his origins in Riverton, Wyo., he came in contact with junior high wrestlers, fourth-string offensive linemen, and walk-on forwards, and gave each one the same level of respect and authentic interest he would use to address any superstar. That did not go unnoticed, and will perhaps be his lasting legacy.



Table of Contents

This is Colorado State

4	Message from Dr. Anthony A. Frank
5	CSU System/Board of Governors
6	The University at a Glance
7	World-Class Academics
8	This is Fort Collins
9	Denver, The Mile High City
10-11	State-of-the-Art Facilities
12-13	Moby Arena
14	Homes of the Rams
15	Men's Basketball Facilities
16-17	Distinguished Alumni/Hall of Fame
18	Players in the Pros
19	

Staff

Otuli	
22-23	Head Coach Tim Miles
24	Assistant Coach Niko Medved
25	Assistant Coach Craig Smith
26	Assistant Coach DeMarlo Slocum
27-28	Men's Basketball Support Staff
30-31	Director of Athletics Paul Kowalczyk
32-33	Athletic Department Staff
34	Head Coaches

Student-Athletes

36-37	Mike Annese
38-39	Mame Bocar Ba
40-41	Jesse Car
42-43	Arin Dunr
44-45	Travis Franklir
46-47	Michael Lebsack
48-49	Andre McFarland
50-51	Adam Nigor
52-53	Andy Ogide
54-55	Harvey Perry
56	Travis Busch/Travis Del Bene

57	Wes Eikmeier/Dorian Green
58	Pierce Hornung/Greg Smith
59	Trevor Williams
60	2009-10 Roster

(62-63 2	2009-10 Season Preview
(64-74	Opponent Information

2008-09 Review

76	2008-09 Season Review
77	2008-09 Results
78	2008-09 Statistics
79-86	2008-09 Box Scores

History and Tradition

88-90	Rams Basketball Legacy
91	NCAA Tournament History
92-93	All-Time Letterwinners
94	Award Winners
95-100	Year-by-Year Results
	•

Record Book

102-104	Individual Records
105	Team Records
106	All-Time Series Results
107	Coaching Records
108-109	Annual Statistical Leaders
110	Moby Arena Facts and Records
	•

Media Information

Quick Facts
General Information
Location

Location	Fort Collins, Colo.
Founded	1870
Enrollment	25,413
Nickname	Rams
Colors	Green and Gold
Elevation	5,004 feet
Arena (Capacity)	Moby Arena (8,745)
Conference	Mountain West Conference
President	Dr. Anthony A. Frank
Director of Athletics	Paul Kowalczyk
Assoc. A.D./SWA	Christine Susemihl
Faculty Representative	Jackie Hartman
Athletic Department Phone	970/491-3350
Athletic Website	www.CSURams.com
Press Row Phone	970/491-3981

Staff Information

Head Coach

Tim Miles	Third Year (Univ. of Mary, '89)
Record at CSU	16-47 (Two Seasons)
Career Record	228-179 (14 Seasons)

Assistant Coaches

Niko Medved	.Third	Year
Craig Smith	.Third	Year
DeMarlo Slocum	.Third	Year
Director of Backethall Onerations		

First Year

Director of Basketball Operations Randy Baruth.....

VIUGO GOOLUIIIALOI	
Joe Kittell	First Year
Administrative Assistant	Dolores Price
Athletic Trainer	Mike Biggs

Team Information

2008-09 Record	9-22
2008-09 MWC Record (Finish)	4-12 (Eighth)
2008-09 Postseason Play	None
2008-09 Final AP/USA Today Ranking	NR/NR
Letterwinners Returning/Lost	10/4
Starters Returning/Lost	3/2
Newcomers	7

CSU History

riist teal of daskelball	1901-02
Overall Record	1,074-1,129 (.488)
NCAA Tournament	
Appearances (Record)	8 (3-9)
Last Appearance	2003
Result	Lost to Duke in first round
National Invitation Tournament	
Appearances (Record)	6 (6-6)
Last Appearance	1999

...... Lost to California in third round

...... Fort Collins, CO 80523

... 970/491-3981

Media Information

Moby Arena Press Row Phone:.....

Assistant Director/MDD	ContactDainty wattie
Office Phone	970/491-5050
Cell Phone	970/217-3140
E-Mail	D.Mattie@colostate.edu
FAX	970/491-1348
Media Relations Studer	rt-Assistants (MBB)
Garre	tt Finke, Nic Hallisey, Alan Rakowski
	311 McGraw Athletic Center

Credits: The 2009 CSU men's basketball media guide was published by the Colorado State Department of Athletics. The guide is a product of the Colorado State media relations office. Prepress formatting, desktop layout, design, writing and research by assistant director of media relations Danny Mattie. Additional writing, editing and research by student assistants Nic Hallisey, Garrett Finke, Alan Rakowski, Kaity Mallo, Nick Sebesta, and former assistant director of media relations John Manuszak. Editorial contributions by director of media relations Zak Gilbert. Cover design by Danny Mattie with assistance from director of marketing Ben Chulick. Photo credits to Dan Byers, Thomas Waido, Tim O'Hara, Jaren Wilkey, Denver Convention & Visitors Bureau, Rich Clarkson & Associates/Denver Broncos, Colorado Rockies Baseball Club, Colorado Avalanche, and University Photo Services (including John Eisele, Bill Cotton and Joe Mendoza). The guide was printed by Pioneer Printing, Inc., of Cheyenne, Wyo.

TV/Radio Roster



Mame Bocar Ba 6-9/245 • F • SR Dakar Senegal.



Travis Franklin 6-7/215 • F • JR Baton Rouge, La.



Wes Eikmeier 6-3/170 • G • SO Fremont, Neb.



Pierce Hornung 6-5/200 • F • FR Arvada, Colo.



Johnny Del Bene 6-1/175 • G • JR Clayton, Calif.



Travis Busch 6-4/220 • F • SR Mounds View, Minn. **10**



Jesse Carr 6-2/189 • DS • SO Ainsworth, Neb.



Adam Nigon 6-3/175 • G • JR Broomfield, Colo.



Andre McFarland 6-6/225 • F • JR Las Vegas, Nev. 13



Mike Annese 6-1/155 • G • SR Littleton, Colo.



Harvey Perry 6-5/205 • G • SR Las Vegas, Nev. **20**



Dorian Green6-2/170 • G • FR
Lawrence, Kan.



Trevor Williams 7-0/270 • C • FR Denver, Colo. **23**



Andy Ogide 6-9/245 • F • JR Marietta, Ga.

32



Michael Lebsack 6-4/190 • F • SR Yuma, Colo. 33



Arin Dunn 6-1/185 • G • SR Broomfield, Colo. **40**



Greg Smith
6-6/200 • F • FR
Omaha, Neb.
44



Tim Miles Head Coach Third Season



Niko Medved
Assistant Coach
Third Season



Craig Smith
Assistant Coach
Third Season



DeMarlo Slocum Assistant Coach Third Season



Randy Baruth
Director of Operations
First Season



Joe Kittell Video Coordinator First Season



This is Colorado State

Message from	10-11	State-of-the-Art Facilities
Dr. Anthony A. Frank	12-13	Moby Arena
CSU System/	15	Homes of the Rams
Board of Governors	16	Men's Basketball Facilities
The University at a Glance	16-17	Distinguished Alumni/
World-Class Academics		Hall of Fame
This is Fort Collins	18	Players in the Pros
Denver, The Mile High City	20	Media Exposure
	Dr. Anthony A. Frank CSU System/ Board of Governors The University at a Glance World-Class Academics This is Fort Collins	Dr. Anthony A. Frank 12-13 CSU System/ 15 Board of Governors 16 The University at a Glance 16-17 World-Class Academics This is Fort Collins 18

A Message From University President Dr. Anthony A. Frank







s one of America's leading research universities, Colorado State fosters a culture of academic excellence—and we strive for the same champion-caliber success in our athletic programs. We are committed to a strong, competitive athletics program that provides our student athletes a stage on which to shine and rewards our fans for their loyalty and confidence in CSU.

This commitment to quality in both athletics and academics is evident in our recent investments in people and new facilities. Athletic Director Paul Kowalczyk has set a high standard that's reflected in the leadership of our coaches, who run successful, above-board programs that focus not just on winning, but on the long-term personal and professional success of our student athletes. Our outstanding Ram athletes represent our University in the community, and we place a premium on recruiting students whose talent and dedication are matched by integrity, character, and a commitment to excel.

This fall—thanks to the leadership of Ram fans and the Board of Governors of the CSU System-Colorado State completed two new, state-of-the-art facilities dedicated to the development of both the mind and body. The new Academic and Training Center will support the recruitment, education, and graduation of our student athletes, with expanded weight rooms, improved study environments, academic support services, and a new computer lab. In August, we were proud to inaugurate our new indoor training facility. With a 70-yard synthetic turf field, four-lane track, basketball and volleyball courts, and hitting areas for softball and golf, this facility will allow our student-athletes to take additional training steps even during periods of cold Colorado weather.

Support from donors and Ram fans has helped make these upgrades possible—and demonstrates the commitment to excellence that makes a great University sports program possible. Thanks to all of you for supporting our teams, and let's have a great season.


authory a Truck

Go Rams!

Dr. Anthony A. Frank

President

Colorado State University System





Joe Blake Chancellor Colorado State University System



Patrick McConathy Chairman of the Board CEO, Yarmony Energy



Bonifacio A. Cosyleon Secretary President, Byerly and Cosyleon, Inc.



Tom Farley *Voting Member*Regent, Santa Clara University



Patrick Grant
Voting Member
President & CEO,
National Western Stock
Show Association



Ed Haselden
Vice Chairman
President & CEO,
Haselden Construction



John Ikard *Voting Member*President & CEO,
FirstBank Holding Company



Douglas L. Jones *Voting Member* President & Owner, The Jones Realty Group



Marguerite Salazar Treasurer President & CEO, Valley-Wide Health Systems, Inc.



Joseph C. Zimlich *Voting Member*CEO, Bohemian Companies

he Board of Governors of the Colorado State University
System represents the people of Colorado, assuring effective management, accountability, and responsible leadership of all the CSU System campuses – Fort Collins, Pueblo and the new online Global Campus.

Board members come from across the state and from many fields — business, public service, agriculture — and share a strong commitment to excellence, innovation, and student success.

The Board of Governors sets a standard of excellence for all the campuses that carry the Colorado State name, through the establishment of a bold vision, mission, and values coupled with ambitious stretch goals for each campus, and strongly supports Colorado State athletics programs as a source of pride for students, alumni, and the State of Colorado.

The Board of Governors and the CSU System work to further the roles of its three universities to be integral contributors to the economic development of the state. Work force education, research funding and new business and product development are some of the areas where the institutions are excelling.



The University at a Glance



olorado State University is transforming lives, solving problems, supporting economic vitality, and targeting our world's greatest challenges. Committed to the land-grant heritage of education, research, and outreach, Colorado State sets the standard as a 21st-century research university characterized by a global reach, scholarly excellence, and an immediate impact on the world. And as a land-grant university, we're particularly committed to creating access and opportunity for people in Colorado and around the world who can benefit from our special brand of hands-on, engaged learning.


As a Carnegie Community Engagement University, Colorado State University leads the world in disciplines such as human and animal health, clean energy and the environment, global and sustainable business, engineering, and climate research.

Challenging academic programs and world-changing research are hallmarks of Colorado State, and it is our special commitment to service, outreach, and transforming our world through innovation that sets this university apart from other institutions. That commitment is reflected in our classrooms, in the work of our faculty around the world, and in our groundbreaking commitment to move research breakthroughs rapidly from the laboratory to the marketplace. Even more important, it is reflected in the quality of our students and graduates, who embody the university's mission and go on from CSU to make a significant impact on our world.

With more than 150 programs of study and 78 undergraduate degree programs offered in eight colleges and the graduate school, and a faculty-to-student ratio of 17:1, students have access to a wealth of educational possibilities at Colorado State. Along with outstanding programs in the liberal and performing arts, humanities and social sciences, Colorado State offers some of the top professional programs in the country in construction management, occupational therapy, psychology, communications and agriculture.

Colorado State is also making investments in new facilities — \$27 million has been committed for building a new indoor practice facility and a new academic and training center dedicated to student-athletes. New residence halls, a parking garage, and both new and renovated academic buildings are just a few of the projects under construction across campus.

We invite you to learn more about Colorado State, a university with vision, character, and a commitment to excellence.





World-Class Academics





olorado State University takes very seriously its role in educating student-athletes. Excellence is expected on the field and in the classroom.

The most recent NCAA academic statistics reveal that Colorado State leads the Mountain West Conference in graduation rate for student-athletes at 66 percent – well ahead of the conference's overall student-athlete graduation rate of 57 percent. In football, Colorado State is second in the MWC, graduating 68 percent of its student-athletes – again, well ahead of the conference average of 49 percent.

Colorado State, however, is not resting on its reputation for graduating its student-athletes. The state-of-the-art Anderson Academic Center, which will greatly enhance the academic

facilities available for student-athletes, opens in August 2009.

While the athletic department takes its role in the educational process very seriously, Colorado State's mission to provide a world-class education is at the core of academic success. U.S. News and World Report ranked Colorado State in its top tier in its annual "America's Best Colleges" report. The university offers 79 majors and 27 minors, and many of its programs are ranked among the best in the country.

Colorado State continues to push forward in its mission to provide the best possible education. Construction recently was completed on the state-of-the-art University Center for the Arts and Computer Science buildings, and the Indoor Practice Facility, Academic and Training Center, and the College of Business' Rockwell Hall expansion soon will be completed.




- CSU's Veterinary Medicine program ranks second in the country and is the national leader in federal research dollars.
- BusinessWeek ranked CSU's undergraduate College of Business program 67th (up from 73rd in 2008). The program ranks 30th among all public schools and 14th among all colleges and
- universities in the West and Southwest. The marketing and business law programs were ranked in the nation's Top 10 by the magazine.
- In December 2008, CSU conferred its 150,000th bachelor's degree and 200,000th overall degree.
- According to NCAA statistics, CSU's graduation rate for student-athletes is higher than the graduation rate for the overall student body.



This is Fort Collins & Colorado



- No. 1 place to live in the United States (Money magazine, August 2006)
- No. 1 Best Place to Live and Work for Young Professionals (pop. 100,000-200,000), Next Generation Consulting, March 2009.
- No. 2 in Forbes magazine's best United States cities for business and careers (March 2009);
 Denver ranked 14th and Boulder was 20th among five Colorado locations in the publication's
- One of the Top 20 Places to Thrive (Best Boomer Towns, February 2009).
- Ranked 10th-best educated city in America (*Forbes* magazine, November 2008). One of the Best Places to Raise Your Kids (*BusinessWeek*, November 2008).
- Gold level Bicycle Friendly Community (League of American Bicyclists, September 2008).





ne of Colorado's most vibrant cities, Fort Collins is the best place in the country to live, work and play. Located on the northern Front Range of the majestic Rocky Mountains, the city is within an hour's drive of Denver, the nation's 25th-largest metro

This city of 137,200 residents basks in 300 days of sunshine per year — more than San Diego and Florida — and includes the historic Old Town district with its restaurants, shops, and entertainment, all within walking distance of Colorado State University's campus.


Since its founding as a military fort in 1864, Fort Collins has anchored northern Colorado's rich heritage of academic, business and recreational pursuits. Hiking, mountain biking, kayaking, river rafting and rock climbing are just a few popular outdoor pursuits for students and residents.

The city maintains more than 600 acres of parks, 5,000 acres of natural areas, 20 miles of off-street trails for hiking and biking, and three golf courses. The Lincoln Center and the University Center for the Arts, anchored in Fort Collins, are northern Colorado's cultural arts



The Mile High City







he Denver Metro Area, with a population of 2.4 million, is less than an hour's drive from Fort Collins. A major-league metropolis, twice named by the *Sporting News* at the best sports city in the United States, Denver is home to three teams that have competed for their respective world championships in the past 11 years — the Super Bowl XXXII and XXXIII champion Denver Broncos, the 1996 and 2001 Stanley Cup champion Colorado Avalanche, and the 2007 National League champion Colorado Rockies, who lost the World Series that season to the Boston Red Sox. The Denver Nuggets, meanwhile, just finished their most successful season in 24 years, going all the way to the NBA's Western Conference Finals before bowing out to the eventual world champion Lakers.


Sports fans in Colorado are among the most passionate in the nation, and for good reason — their teams are winners.

Denver has all the features of any big city, including great shopping and nightlife on the 16th Street Mall, a one-of-a-kind concert venue in Red Rocks Amphitheatre, an adrenaline-inducing amusement park in Elitch Gardens, and the world's 10th-busiest airport, Denver International.

Nicknamed the Mile High City because it is one mile above sea level, downtown Denver is home to the Colorado state capitol building, the 13th step of which is exactly one mile in elevation.







New Academic & Training Center



Cost: \$7 million

Size: 16,000 sqauare feet,

Location: Southeast of the McGraw Athletic

Center

Features:

- Training portion includes a state-of-the-art weight room, strength and conditioning offices, a nutrition center and restrooms.
- Academic center features five private tutorial rooms and large study areas
- Includes a computer lab with 30 workstations, more workspace and offices for CSU's academic staff.

n 1998, Colorado State enhanced its weight room and built an academic center as part of the McGraw Athletic Center project, but these facilities no longer meet the needs of its expanded student-athlete base, nor do they allow the Rams to compete for top-quality recruits.

Because of the heavy time constraints placed on CSU student-athletes through practice, travel, strength and conditioning, and community service, a quality learning environment is essential for the university's student-athletes to achieve the high standards of academic success expected of them.

The Academic and Training Center will be a centerpiece for CSU's athletic program and support its mission to recruit, educate, develop, and graduate Rams student-athletes within an environment that prusues excellence, values integrity and ethical conduct, promotes respect for all individuals, teaches sportsmanship, entertains our constituents and emphasizes championship performance.



The McGraw Athletic Center (right), which was built in 1998 and currently houses the CSU athletic department, is now accompanied by a pair of new, state-of-the-art facilities: the Academic & Training Center (top) and the Indoor Practice Facility (opposite). Both facilities were shown off at the grand opening celebration on Sept. 18, 2009.





New Indoor Practice Facility



Cost: \$13 million

Size: 66,267 square feet, including 48,125 dedicated to the football portion and 8,827 to the basketball and volleyball areas

Height: 65 feet at its tallest point

Location: East of Moby Pool and north of the Student Recreation Center

Features:

- Gymnasium easily encloses a regulation basketball court and two half courts.
- · Volleyball configuratioan can accommodate two full-length courts.
- Contains a 70-yard synthetic-turf football field (including one end zone).
- Features a four-lane, 70-meter track and a unique shoe-changing room adjacent to the football field.
- Has flexibility to allow the softball team to set up batting cages on the football field.
- Will provide shelter for any student-athlete in each of the Rams' 16 varsity sports.
- Includes training room, equipment storage, lobby and trophy display case, and restrooms.
- Uses an innovative air circulation system.





Moby Arena



Moby Arena





Largest Moby Arena Crowds

Lai	Jest Minn	y Alelia Glowus	
1.	11,642	vs. New Mexico	1978
2.	11,324	vs. Wyoming	1969
3.	10,758	vs. Wyoming	1970
4.	10,409	vs. Arkansas State	1988
5.	10,321	vs. Wyoming	1973
6.	10,230	vs. New Mexico	1972
7.	10,187	vs. Wyoming	1988
8.	10,186	vs. UTEP	1972
9.	10,000	vs. Wyoming	1990
10.	9,990	vs. BYU	1990






Colorado State Home Venues







Homes of the Rams

olorado State University student-athletes in all sports enjoy some of the finest facilities in the country, including (clockwise from top) Moby Arena, men's and women's basketball and volleyball; Miramont, tennis; Moby Pool, swimming & diving and water polo; Harmony Club, men's and women's golf; Jack Christiansen Track, outdoor track & field; South College Gym, indoor track & field; Ram Field, softball; Sonny Lubick Field at Hughes Stadium, football.











Men's Basketball Facilities







Facilities Upgrades

room at Colorado State received major upgrades in 2009, including an expanded dressing area, floorto-ceiling lockers, and an upgraded player lounge and meeting area complete with all the amenities, including a high-definition television.

In addition, the Rams now have access to state-of-the-art academic and weight-training facilities at the Academic & Training Center, and a brand new basketball practice gym at the Indoor Practice Facility. In total, more than \$20 million in upgrades have been made to CSU basketball facilities in the last year.





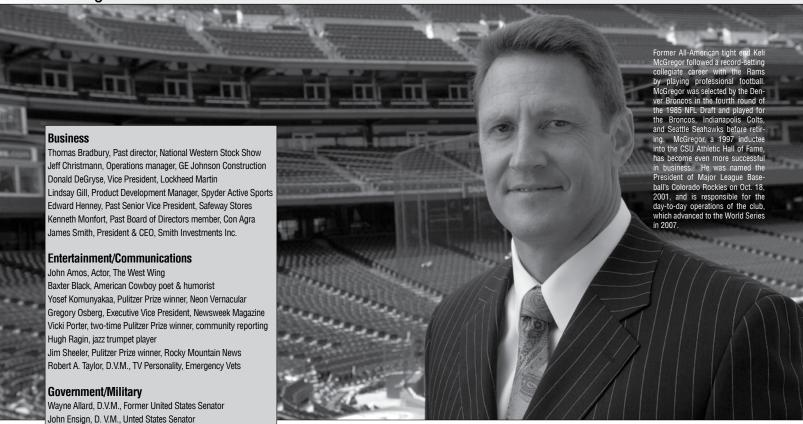


Training Room

The Colorado State University athletic training room features a multitude of taping (left) and treatment tables as well as top-tier equipment for rehabilitation (right), allowing the CSU training staff all the necessary tools to make sure that student-athletes are healthy enough to perform at their peak levels.



Distinguished Alumni



Science

Kent Rominger, Deputy Director, Flight Crew Operations, NASA James van Hoften, former NASA Astronaut, Lt. Col. USAF

Peter Lemon, Recipient of Congressional Medal of Honor Ed Rhoades, Former Commander, U.S.S. Halyburton

Bill Ritter, Current Colorado Governor Roy Romer, Former Colorado Governor Terry Slatic, Iraq veteran, U.S. Marine Corps

Sports

Less Browne, Canadian Football League Hall of Famer Jack Christiansen. Pro Football Hall of Famer Clark Haggans, current Pittsburgh Steeler Becky Hammon, current WNBA basketball player Raymond Jackson, player development, Pittsburgh Steelers Greg Jamison, President & CEO, San Jose Sharks Floyd Kerr, Director of Athletics, Morgan State University Casey Malone, 2004 Olympian, sixth place in the discus Felix "Tippy" Martinez, former Kansas City Royals player Keli McGregor, President, Colorado Rockies Mike Montgomery, basketball coach Milt Palacio, NBA player Jason Smith, NBA player Erik Phillips, Athletic Trainer, Phoenix Suns




Joey Porter, current Miami Dolphin

















Colorado State Athletics Hall of Fame

The Class of 2009

Jeanette Marie (Beitz) Crawshaw - Swiming (1991)

Moses Moreno - Football (1997) Kevin Sheesley - Wrestling, Football (1982) Rich Bircumshaw - Hall of Honor Special

The Class of 2008

Richie Harris - Track & Field (1980) Teresa (James) Hinz - Women's Basketball (1996)Anthoney Hill - Football (1994) Drew Loftin - Track & Field (2003) Ollie Woods - Football, Track & Field, Wrestling (1949) Christine Susemihl - Hall of Honor Special

The Class of 2007

Anthony Cesario - Football (1998) Ron Day - Wrestling (1956) Bob Parry - Track & Field (1976) Liz Toman - Track & Field (2000) Jack Upton - Football, Baseball (1979)

The Class of 2006

Bryan Berryhill - Track & Field (2001) Ivan Dyekman - Track & Field, Football (1932)Floyd Kerr - Basketball (1969)

Angela Knopf - Volleyball (2001) Mark Mullaney - Football (1975) Tom Hilbert - Hall of Honor Special Award

The Class of 2005

Mattias Borrman - Track & Field (1996) Kristin Elliot-Fox - Swimming & Diving

Sarah Fredstrom-Secrest - Softball (1998) Lavern (Nick) Kohls - Wrestling, Football (1962)

Brady Smith - Football (1995) Brian Bedard - Hall of Honor Special Award John Mattos - Hall of Honor Special Award

The Class of 2004

Stan Albert - Basketball (1958) Shelly Borrman - Track & Field (1999) Becky Hammon - Basketball (1999) Sean Moran - Football (1995) Dan Sniff - Wrestling (1955)

The Class of 2003

Nikki Johnson-Gregory - Softball (1997) Greg Primus - Football (1992) Rich Strong - Basketball (1986) Jim Ranson - Football, Basketball, Baseball, Track & Field (1950) Doug Max - Hall of Honor Special Award

The Class of 2002

Ron Baretta - Gymnastics (1969) Cindy Cox-Bellin - Volleyball (1988) Larry Hoffner - Basketball (1960) Brenda Straughan-Jackson - Swimming

George Jones - Football, Basketball, Wrestling, Track & Field (1950) Jim Henry - Hall of Honor Special Award



Legendary men's basketball head coach Jim Williams was a member of CSU's inaugural Hall of Fame Class of 1988

The Class of 2001

Mike Bell - Football (1978) Angie Knox-Duryea - Volleyball (1987) Greg Myers - Football (1995) Bob Weber - Football (1956) Dr. Harry Troxell - Hall of Honor Special Award

The Class of 2000

Alex Burl - Track & Field. Football (1954) Kay Dalton - Football (1953) Diane Saba-Johannsen - Volleyball, Basket-

Gary Rhoades - Basketball (1973) Fred Oglesby - Hall of Honor Special Award

The Class of 1999

Amy Brookover-Keen - Swimming (1990) Kevin Call - Football (1983) Glenn Goya - Baseball (1977) Richie Hall - Football (1982) Eddie Hughes - Basketball (1982) Susan Knox - Golf (1981) Dr. Albert C. Yates - Hall of Honor Special Award

The Class of 1998

Tammy Taylor-Bearly - Softball (1987) Steve Cyphers - Football, Baseball, Wrestling (1976) Linden King - Football (1976) Sonny Lubick - Football (present)

John Mosley - Football, Wrestling (1942) Fred Paoli - Football (1975) B.C. "Bo" Cowel - Hall of Honor Special Award

The Class of 1997

Libbie Johnson-Hickman - Track & Field (1988)

Keli McGregor - Football (1984) Joe Peters - Football, Basketball, Baseball

Tom Proulx - Gymnastics (1970) Gil Sanchez - Wrestling (1963)

The Class of 1996

Rick Dennison - Football (1979) Brady Keys - Football (1960) Chet Maeda - Football, Basketball, Track & Field (1941) Barbara Mencimer-Maxfield - Field Hockey, Track & Field, Tennis, Swimming, Basketball.

Volleyball, Softball (1959) Chuck Newcomb - Basketball (1960) Amy Van Dyken - Swimming (1994)

The Class of 1995

Steve Bartalo - Football (1986) Chester Cruikshank - Track & Field (1936) Del Hessel - Track & Field (1963) Ann Matlock - Basketball (1983) Art Solow - Swimming & Diving (1975) Dennis Stuehm - Basketball (1954)

The Class of 1994

Mary Harrington - Volleyball, Track & Field (1979)Willie Miller - Football (1975)

Virginia Frank Olson - Coach/Instructor

Bob Robbins - Gymnastics (1979) Earlie Thomas - Football (1970)

The Class of 1993

Walter "Bus" Bergman - Football, Basketball, Baseball (1942)

Leon "Red" Eastlack - Football, Basketball, Baseball (1942)

Lillian Greene-Chamberlain - Track & Field (1963)

Kenny Hyde - Football, Basketball, Track & Field (1926) Hal Kinard - Basketball (1956) Oscar Reed - Football (1967)

The Class of 1992

Charles Bresnahan - Football, Basketball, Track & Field, Baseball (1920) Gene Grenard - Wrestling (1940) Kay McFarland - Basketball, Track & Field, Football (1961) Dr. Nancy O'Connor - Swimming/Athletic Administrator (1977) Fay Rankin - Football, Track & Field (1920)

The Class of 1991

Al "Bubba" Baker - Football (1978) Fred Glick - Football (1959) Duane Hartshorn - Football, Basketball (1921)

Marcia Middel - Swimming (1972) Carlyle Vickers - Football, Basketball, Baseball (1929)

The Class of 1990

Don Burroughs - Football (1953) J. Ray French - Football (1928) Boyd Grant - Basketball (1991) Pamela Greene - Track & Field (1977) Don "Tuffy" Mullison - Football, Wrestling, Baseball (1949)

The Class of 1989

Norm Cable - Football (1938) Jim David - Football, Baseball (1949) Wendy Koenig-Knudson - Track & Field

Lawrence McCutcheon - Football (1972) Jon Sinclair - Track & Field (1980) Lonnie Wright - Basketball (1965)

The Class of 1988


Jack Christiansen - Football, Baseball, Track & Field (1951) Sherri Danielson - Volleyball (1985) Bob Davis - Football (1955) Dale Dodrill - Football (1952) Gary Glick - Football (1955) Bill Green - Basketball (1963) Harry Hughes - Football (1941) Felix "Tippy" Martinez - Baseball (1971) Thurman "Fum" McGraw - Football, Wrestling, Track & Field, Athletic Administrator (1986) Glenn Morris - Track & Field, Football,

Wrestling (1925)

Julius "Hans" Wagner - Football, Wrestling (1925)

Jim Williams - Basketball/Athletic Administrator (1981)


Players in the Pros



Rams	in the NBA			
Year	Name	Round	Pick	Team
1951	Glen Anderson	-	-	Syracuse Nationals
1951	Bill Gossett	-	-	Tri-Cities Blackhawks
1963	Bill Green	1	8	Boston Celtics
1966	Lonnie Wright	6	54	St. Louis Hawks
1967	Bob Rule	2	19	Seattle Supersonics
1967	Dale Schlueter	6	63	San Francisco Warriors
1967	Sonny Bustion	7	75	San Francisco Warriors
1969	Floyd Kerr	3	30	Phoenix Suns
1969	Lloyd Kerr	3	39	Phoenix Suns
1970	Cliff Shegogg	7	111	Buffalo Braves
1971	Rick Fisher	2	27	Portland Trailblazers
1971	Mike Childress	6	86	Cleveland Cavaliers
1973	Gary Rhoades	5	75	Houston Rockets
1978	Alan Cunningham	8	169	Philadelphia 76ers
1980	Barry Young	9	185	New Jersey Nets
1982	Eddie Hughes	7	140	San Diego Clippers
1983	Mark Steele	6	138	Los Angeles Lakers
1989	Pat Durham	2	35	Dallas Mavericks
1996	Joe Vogel	2	45	Seattle Supersonics
1999	Milt Palacio	-	-	Vancouver Grizzlies
2005	Brian Greene	-	-	Denver Nuggets
2005	Matt Nelson	-	-	Charlotte Bobcats
2007	Jason Smith	1	20	Miami Heat
	-			














NBA champion Boston Celtics, becoming the shool's initialfirst-round selection, and the highest player selected to







Media Exposure



Rams on the Radio

Rams basketball can be heard live worldwide on the Nelligan Sports Colorado State Sports Network. The 2009-10 season will feature live game coverage of all of Colorado State's regular-season and postseason contests.

Veteran broadcaster Jerry Shemmel, the play-by-play voice of the Denver Nuggets since 1992, enters his first season as the new voice of CSU men's basketball in 2009-10, giving the Rams a new and exciting connection to one of the top teams in the NBA.

Schemmel will continue his role as the play-by-play voice for Nuggets home games, and long-time CSU broadcaster Brian Roth will fill in for Schemmel as the play-by-play voice when the Nuggets' and Rams' schedules conflict.

All of CSU's contests can be heard on Nelligan Sports Marketing's Colorado State Sports Network, and flagship station KLZ, 560 AM, in the Denver Metro area. Locally, the games can also be heard on KCOL, 600 AM.

Rams on the Web

Live coverage isn't limited to the Colorado State Sports Network's normal coverage area. Ram fans worldwide can listen to the action live streaming on CSURams.com/



Jerry Schemmel

Brian Roth

Fans can also get an inside look into Colorado State University and Rams hoops as CSU continually expands its coverage through the use of new media. By logging onto www.CoachTim-Miles.com, fans can instantly access exclusive video content, blogs and more. In addition, CSU basketball Head Coach Tim Mlles gives fans an inside look at CSU basketball on Twitter at twitter.com/CoachMiles.



Rams on Television

Launched on Sept. 1, 2006, The Mtn. - MountainWest Sports Network - was the first network dedicated to a collegiate athletic conference. The Mtn. provides sports fans blanket coverage of MWC athletics across multiple sports. The network featured more MWC games on television than ever before during the 2008-09 academic year and is slated to bring more live coverage to fans during the 2009-10 men's basketball season.

In addition to The Mtn.'s in-depth coverage and wide array of original programming, fans can also catch many Mountain West Conference sporting events on either CBS College Sports or Versus. The trio of networks gives CSU fans all over the country unprecedented access to all things Rams!

The Rams continue to be one of the most televised teams in the country, and will appear on television 17 times during the 2009-10 regular season, including 16 appearances on The Mtn. and one on CBS College Sports.







Reaching the Peak: Colorado State Season Pass

CSU Rams Basketball and the MountainWest Sports Network have announced a new reality series. "Season Pass: Colorado State Basketball."

This series is a follow-up to the six-episode series, "Reaching the Peak," which chronicled the Rams' basketball program through the first three months of the 2008-09 season and was nominated for an Emmy.

Thirteen episodes of "Season Pass: CSU Basketball" will follow the Rams players and coaches on and off the court with the first episode set to air Dec. 17. The series will run weekly until the conclusion of the Rams season on The Mtn.



OVER 250 TOP COLLEGE PROGRAMS CHOOSE NIKE ELITE FOR THEIR GAME BALL

NIKEELI



Staff and Administration

Otali	ana Aumministration
22-23	Head Coach Tim Miles
24	Assistant Coach Niko Medved
25	Assistant Coach Craig Smith
26	Assistant Coach DeMarlo Slocum
27-28	Men's Basketball Support Staff
30-31	Director of Athletics Paul Kowalczy
32-33	Athletic Department Staff
- 4	

24 Head Coaches

When Tim Miles came to Colorado State University to

coach men's basketball he arrived on campus with a winning attitude and a smile. Both are essential to the program Miles is building with the Rams. His personality draws fans and student-athletes alike to him. His attitude is apparent in the feats that sprinkle through his resume.

Despite a pair of injury-plagued seasons to begin his tenure at Colorado State, Miles, his staff, and the team beat the odds time and time again, taking the first steps to re-establishing Colorado State men's basketball as a power in the Mountain West Conference, and on a national stage.

In 2007-08, Miles' first year with the program, he led a roster that featured just one returning starter to early season success, including a tournament championship at the BP Top of World Classic in Fairbanks, Alaska. And, after battling through a tough conference slate, the Rams ended the season on a high note with a victory over rival Wyoming in the opening round of the Mountain West Conference tournament.

His second season at Moby proved to be just as fruitful as the Rams continued to make strides. Miles led the Rams to early season victories over Montana and Northern Colorado, both of which had beaten the Rams the previous year, and CSU took national power Minnesota, led by Tubby Smith, to the brink of defeat before falling 72-71 at Moby Arena. In addition, the Rams boosted their win column with four conference wins against UNLV, Air Force (twice) and TCU.

Miles' persistence and hard work has not gone unnoticed by Colorado State and Athletic Director Paul Kowalczyk. In 2008, Miles was rewarded with a contract extension, and is now signed through the 2012-13 season.

"This university is committed to Tim and his staff," Kowalczyk said. "His leadership during tough times convinces us that we have the coach to lead our program to the upper echelon of the Mountain West."

Off the court, Miles believes strongly in academics, family and CSU.



Head Coach Tim Miles

"My job is to come in and establish a winning mentality in our basketball program," Miles said. "That means we're going to win outside hanging out with the students, we're going to win in the classroom when it comes to grades and we're going to win on the basketball floor."

While establishing a tradition of winning in college basket-ball, Miles' philosophy extends far beyond the basket-ball court. He and his staff are committed to academics and the success of their student-athletes in the classroom.

"It is essential that our players realize the value of their education at CSU," Miles said. "Academics are our top priority. We also want to represent this program, this university, and this community in a first-class manner at all times."

With 14 years of experience as a head coach at four institutions, he has compiled a career record of 228-179 that includes three conference championships and three national tournament appearances.

At North Dakota State, Miles earned 16 wins in each of his last five seasons, knocked off No. 8 Marquette and No. 15 Wisconsin, both on the road, and finished as one of only two independent programs with a winning record in 2006-07.

He also previously served as the head coach at Southwest Minnesota State University from 1997-2001 and Mayville State University from 1995-97. Miles began his coaching career in 1989 as an assistant at Northern State, where he served from 1989-95.

A native of Doland, S.D., Miles earned his bachelor's degree in elementary education and health/physical education from the University of Mary in 1989. He went on to earn his master's degree in health and physical science from Northern State in 1990.

Miles, and his wife, Kari, reside in Fort Collins with their daughter Ava, and son, Gabriel.

HOMETOWN:	COLLEGI	COACHING EXPERIE	NCE:			
• Doland, S.D.	Year	School	Rec.	Conf. Rec.	Place	Postseason
COLLEGE:	1995-96	Mayville State	17-11	10-2	1st	NAIA-II
1989 University of Mary B. S Elementary Education and Health/Physical Education	1996-97	Mayville State	18-11	9-3	1st	NAIA-II
• 1990 Northern State M.A Health and Physical Science		Two seasons	35-22	19-5		
FAMILY:	1997-98	SW Minnesota State	16-11	7-5	3rd	
• Wife, Kari	1998-99	SW Minnesota State	16-11	7-5	3rd	
Daughter, Ava	1999-00	SW Minnesota State	18-10	12-6	4th	
• Son, Gabriel	2000-01	SW Minnesota State	28-7	17-1	1st	NCAA Div. II Elite 8
HONORS:		Four seasons	78-39	43-17		
 University of Mary Hall of Fame Inductee, 2007 Division I Independent Coach of the Year, CBS Sportsline, 	2001-02	North Dakota State	11-15	5-13	T8th	
2005-06	2002-03	North Dakota State	20-11	9-7	4th	
• Finalist for the Hugh Durham Mid-Major Coach of the Year	2003-04	North Dakota State	16-13	8-6	T3rd	
Award, 2005-06	2004-05	North Dakota State	16-12			
North Central Region Coach of the Year at Southwest	2005-06	North Dakota State	16-12			
Minnesota State, 2000-01 Northern Sun Conference Coach of the Year at Southwest	2006-07	North Dakota State	20-8			
Minnesota State, 2000-01		Six seasons	99-71	22-26		
National Coach of the Month, (Division II Bulletin), December	2007-08	Colorado State	7-25	0-16	9th	
2000	2008-09	Colorado State	9-22	4-12	8th	
NDCAC Coach of the Year, 1996		Two seasons	16-47	4-28		
		Totals	228-179	88-76		



Niko Medved returns to the Rams for his third season as an assistant coach.

During his time at CSU, Medved has filled a key role for the Rams, serving as CSU's recruiting coordinator and director of player development.

A knowledgeable bench coach with a lot of experience, Medved handles scouting responsibilities and works primarily with the guards throughout the season.


Prior to joining Colorado State, Medved spent one season at the University of Minnesota. He was involved in all aspects of the program, including recruiting, scouting, player development and fundraising.


Preceding his year in Minnesota, he spent seven seasons as an assistant at Furman University. Medved served as the interim head coach in the spring of 2006. During his tenure the Paladins had the highest scoring freshman class in the country.

Medved started his career at the University of Minnesota in 1992 when he was a student manager and spent one year as a student-assistant. He also worked four years as an instructor at the prestigious Nike All-America camp.

Medved completed his B.S. in kinesiology in 1997 and his master's in sport management in 1999. While attending graduate school, he spent two seasons as the associate head coach at Division III Macalester College.

A native of St. Paul, Minn., he attended Roseville Area High School and was a two-sport standout in both basketball and golf. Medved is single and makes his home in Fort Collins.





Craig Smith returns to the Rams staff for his third season overall, and his second as an assistant coach, after making the transition from director of operations during the 2008-09 season.

Prior to Smith's arrival at Colorado State, he spent three seasons as head men's basketball coach at Mayville State University, where he compiled a record of 72-29 while advancing to three straight NAIA II national tournaments, including a trip to the NAIA II national championship game in 2007.

In his first season as a head coach in 2004-05, Smith resurrected a program that had only won a single game prior to his arrival and immediately earned a berth in the NAIA II national tournament. Smith followed that up in 2005-06 with a 28-6 mark, setting a record for most wins in school history while winning MSU's first ever Dakota Athletic Conference regular season and tournament championships. MSU advanced all the way to the national quarterfinals before losing to the eventual national champions. In 2006-07 MSU finished with a 27-9 record under Smith's leadership, winning MSU's second consecutive DAC regular season and tournament championships while advancing all the way to the NAIA II national championship game. Mayville's run to the national championship game marked the first time any men's basketball team from North Dakota had ever played for a national title.

Smith was named the NAIA II National Coach of the Year in 2007. He was also named Dakota Athletic Conference Coach of the Year in 2006 and 2007. Smith's MSU teams were characterized by their hard work and first-class attitude on and off the court. Mayville State's 2006-07 team was honored and recognized nationally with the Dr. James Naismith-Emil Liston Sportsmanship Award.

A native of Stephen, Minn., Smith began his collegiate coaching career at Mayville State University during the 1996-97 season. An assistant to then-Mayville State coach Tim Miles, MSU went 18-11, won the regular season NDCAC title and the conference postseason tournament before advancing to the NAIA II national tournament.

Prior to MSU, Smith worked as a graduate assistant at Northern State University during the 1997-98 season, followed by time at Minot State University as an assistant coach for three years, and then as an assistant coach under Miles at North Dakota State University.

Smith is a 1996 graduate of the University of North Dakota with a bachelor's degree in secondary education. He earned his master's degree from Northern State in teaching and learning. Smith and his wife, Darcy, have three boys—Landon (8), Brady (6) and Carson (4).



O SLOCUM

DeMarlo Slocum enters his third season with the Rams coaching staff. Much like the previous seasons, Slocum will work with the guards along with sharing recruiting responsibilities.

Prior to joining the Colorado State staff, Slocum served as an assistant coach at the University of Idaho.

The Las Vegas, Nev., native played two years at Dixie State College before spending his final two seasons at Georgia Southern, where he earned a degree in public recreation/kinesiology in 2001. During his junior season at Georgia Southern, he finished second on the team in scoring, and as a senior Slocum was fourth on the team in scoring.

Slocum served one season as an assistant coach at Dixie State before moving to Southern California as the Trojans' director of basketball operations for a season. While with the USC, Slocum was in charge of on-campus recruiting, team travel, scouting and camp coordination.

Prior to joining the Vandals, Slocum served as head coach of the Las Vegas Prospects AAU team for five years. During his tenure the team was ranked among the top five AAU teams on the west coast. Slocum has worked at various collegiate basketball development camps across America, as well as the West Coast All-Star Camp and the Adidas Superstar Camp.

Slocum makes his home in Fort Collins.



GEORGIA SOUTHERN (2001) THIRD SEASON AT CSU

Support Staff



RANDY **BARUTH**

DAKOTA WESLEYAN FIRST SEASON AT CSU

Randy Baruth, 31, rejoins Miles' staff after serving as a graduate assistant at North Dakota State for two seasons from 2002-04, when Miles was head coach of the Bison.

The Alpena, S.D., native is a graduate of Dakota Wesleyan University, where he majored in elementary education and played basketball.

Baruth and his wife, Meghan, live in Fort Collins.

Most recently, Baruth spent the last five seasons as an assistant coach at Northern State University under Wolves head coach Don Meyer, who ranks first all-time in college basketball history for coaching wins.

During the 2007-08 season, Northern State posted a 29-4 record and was ranked in the Division II Top 25 for nearly the entire season.



JOE **KITTELL**

NORTH DAKOTA STATE (2006) FIRST SEASON AT CSU

Joe Kittell, a former student-assistant under Tim Miles at North Dakota State (2002-06), joins the Rams after spending one season as a director for Every Child's Important (ECI) Youth Services, a non-profit organization that runs summer traveling basketball teams in North Dakota, South

Dakota and Minnesota. Kittell also worked as an assistant boy's basketball coach at Breckenridge (Minn.) High School prior to coming to CSU.

A 2002 graduate of Garrison (N.D.) High School, Kittell earned a bachelor's degree in physical education in 2006 and master's degree in health, nutrition, and exercise science in 2008, both at North Dakota State.

Kittell worked with Miles' staff for four seasons while pursuing his degree at NDSU. During his time in Fargo, the Bison recorded four straight winning seasons, and in 2004 made the transition from NCAA Division II to NCAA Division I.

In 2006 Kittell worked with Rams assistant Craig Smith, then the head coach at Mayville

State University. During his time on Smith's staff at Mayville State, the Comets went 27-9, won the Dakota Athletic Conference championship, and made the NAIA Division II national championship game.

In 2007-08 he was the assistant men's basketball coach at North Dakota State College of Science (NDSCS) an NJCAA Division I program. The team went 25-6 and won the Mon-Dak Conference tournament.

STUDENT MANAGERS



Noah Greenberg Head Manager Senior



Shawn Gutting Manager Junior



Maron Towse Manager Senior




Nick Petersohn Manager Sophomore

Support Staff



Mike Biggs Athletic Trainer



Ben Chulick Marketing



Linda Krone Equipment



Danny Mattie Media Relations



Jason Phillips Strength & Conditioning



Dolores Price Administrative Assistant



Brynn Richter Academics























Director of Athletics Paul Kowalczyk

PAUL **KOWALCZYK**

Director of Athletics | Fourth Season at CSU | Kent State, '80, '86

Director of Athletics Paul Kowalczyk has placed Colorado State's program on an ambitious path toward national prominence with his insightful and visionary leadership.

Kowalczyk is in his fourth year leading CSU's program. From the moment he arrived on campus, he has shown a leadership style that is steady and consistent with ambitious goals clearly established. Under his watchful eye, a founda-

tion has been built to cultivate long-term success throughout the program. With the foundation firmly in place, Colorado State's program stands on the threshold of taking a bold step forward nationally to reach "stretch goals" implemented by the Board of Governors when Kowalczyk arrived.

Perhaps nothing better illustrates the progress toward prominence that CSU's program has made during Kowalczyk's tenure than the changing skyline surrounding Moby Arena and the McGraw Athletic Center, both of which serve as centerpieces of the athletics department.

During the summer of 2009, CSU opened two state-of-the-art athletics facilities that are visually prominent to any avid Rams fan upon arriving on campus.

A training facility includes an indoor football practice field plus basketball and vol-

leyball practice courts, adjacent to Moby Arena. Also, a new academic and strength and conditioning center is next to the McGraw Athletic Center.

The new facilities are among the finest in the nation, and will make CSU competitive nationally and enhance the institution's image across a broad spectrum.

The facilities represent one of Kowalczyk's primary goals when he was appointed to his position at CSU. Almost immediately upon his arrival, he worked closely with campus leaders to develop the facilities initiative.

"These buildings show that Colorado State is unmistakably serious about achieving its stretch goals," Kowalczyk said. "Combined with the recent renovations at our football stadium, this puts us where we need to be in terms of offering quality, state-of-the-art facilities for our coaches and student-athletes,

KOWALCZYK AT A GLANCE

Education

- Bachelor of business administration, accounting; Kent State University,
 1980
- Master of arts, sports administration, Kent State University; 1986

Athletics Administration Experience

- 2000-06: Southern Illinois University; Director of Athletics
- 1995-00: Northwestern University; Associate Athletics Director for External Affairs
- 1991-95: Northwestern University; Assistant Athletics Director/Business Manager-Finance and Personnel
- 1988-91: Kansas State University; Assistant Athletics Director for Business Operations
- 1987-88: Portland State University; Athletics Business Manager
- 1986-87: Youngstown State University; Assistant to the Athletics Director, Marketing
- 1985-86: Kent State University; Assistant to the Associate Athletics Director, Fundraising

Personal

- Born: Feb. 17, 1958
- · Birthplace: Warren, Ohio
- Family: Married to Peg Lynch Kowalczyk
- · Last name is pronounced kuh-WALL-check



Director of Athletics Paul Kowalczyk

those who are here now and those who are thinking about coming here."

The facilities also reflect Kowalczyk's commitment to excellence throughout the program.

"Average is simply not good enough," he said. "We must continually find ways to improve every aspect of our program while meeting the needs of our student-athletes and providing resources for our coaches -- not just to compete, but to win, and do it while serving the university, the community and the region."

Soon after Kowalczyk's arrival in Fort Collins, he worked closely with the Board of Governors of the Colorado State University System and the university leadership to set in place a set of "stretch goals."

"The support of the board and campus administration, who were there every step of the way, was critical," Kowalczyk said. "We have leadership on this campus that not only recognizes the importance of investing in athletics, but also what a successful athletics department can do for the university."

Colorado State's stretch goals include:

 Achieve a No. 1 ranking in the Director's Cup, a ranking system that reflects overall program success;

Annual Bowl Championship Series inclusion:

 NCAA men's and women's basketball tournament participation.

While the entire program under Kowalczyk's guidance has moved forward with the completion of the facilities, he readily admits there are more challenges that lie ahead.

"We will never stand still. We will continue to move forward. As a program, we will strive for excellence in every area, just as we challenge our student-athletes in competition and in the classroom.

"Our efforts will always include continually and diligently working to expand our ticket and Ram Club donor base as a means to generate additional revenue and scholarship fund support." Colorado State's

expected emergence nationally has provided followers of the program optimism and excitement.

Kowalczyk brought a wealth of experience and knowledge to Fort Collins when he was named the school's 16th Director of Athletics on April 11, 2006, after having served for six successful years in the same capacity at Southern Illinois University.

In the spring of 2008, he was named to the prestigious NCAA Division I Leadership Council, an advisory body to the Division I Board of Directors. The council identifies issues important to the future of Division I and offers its expertise in defining appropriate action items.

Kowalczyk also remains involved in NCAA, NACDA and MWC activities.

During his tenure at SIU, he led the Salukis' emergence into a successful, nationally renowned athletics program, including 15 conference championships in seven sport programs.

Before his tenures at CSU and SIU, he was senior administrator at Northwestern University during a time in which the Wildcats program enjoyed national success. He also served as assistant athletics director for business operations at Kansas State, business manager for athletics at Portland State, and assistant to the associate athletics director at Kent State.

Kowalczyk holds a master's degree in sports administration and a bachelor's of business administration in accounting from Kent State University.

A native of Warren Ohio, Kowalc-

zyk was inducted into the Warren
High School Distinguished Hall
of Fame. The award recognizes and honors individuals
for their achievements and
performance. In 2004, he received the National Football
Foundation's Gen. Robert
R. Neyland Outstanding
A.D. Award, and in 2006
was named the Athletic
Director of the Year for
the Division I-AA Central
Division. Kowalczyk is also
in the midst of serving a four

year term on the NACDA Executive Council, representing District 7.

He is married to Peg Lynch Kowalczyk.

Athletic Department Mission Statement

The purpose of the Colorado State University Department of Athletics is to recruit, educate, develop and graduate student-athletes within an environment that pursues excellence, values integrity and ethical conduct, promotes respect for all individuals, teaches sportsmanship, entertains our constituents and emphasizes championship performance.

Atheltic Department Staff



Randy Baruth Director of Operations Men's Basketball



Brian Bedard Head Coach Track & Field



Jamie Bermel Head Coach Men's Golf



Bryan Berryhill Head Coach Cross Country



Mike Biggs Assistant Athletic Trainer



Keith Bingham Assistant Academic Coordinator



Kristi Bohlender Assistant Director of Development



Matt Brewer Assistant A.D. Compliance



Scott Brown Assistant Coach Football



Jeremy Bulen Assistant Business Manager



Dawn Burton Spirit Club Coordinator



Jeremy Busch Assistant Athletic Trainer



Peggy Busch Nelligan Sports Marketing



Cathleen Campbell Assistant Coach Track & Field



John Carter Assistant Coach



Tim Cawley Assistant Coach



Ben Chulick Director of Marketing



Deidra Church **Events Coordinator**



Jeff Collier Athletics Business Manager



Mark Devine Nelligan Sports Marketing



Terry DeZeeuw Head Athletic Trainer



Jeff Dotson Video Coordinator



Tim Duffie Assistant Coach Football



Tom Ehlers Director of Operations Football



Steve Fairchild Head Coach Football



Michelle Fargher Assistant Director of Marketing & Licensing



Crystal Finn Assistant Athletic Trainer



Bri Frech Assistant Coach Volleyball



Zak Gilbert Director of Media Relations



Fred Greener Assistant Strength & Conditioning Coordinator



Tonja Hadley Assistant Coach



Jackie Hartman Faculty Representative



Tom Hilbert Head Coach Volleyball



Anthoney Hill Assistant Coach Football



Kristen Holt Head Coach Women's Basketball



Angie Hopkins Head Coach Women's Golf



Dan Johnston **Annual Fund Director**



Marcie Johnston Administrative Assistant



Larry Kerr Assistant Head Coach Football



Director of Operations Men's Basketball



Matt Klein Director of Operations Women's Basketball



Paul Kowalczyk Athletics Director



Linda Krier Administrative Assistant



Linda Krone Assistant Equipment



Mike LaPlante Associate A.D. Development



Luke Langholz Administrative Assistant



Larry Lewis Assistant Coach Football



Dick Lien Women's Basketball



Assistant Athletic Trainer

Atheltic Department Staff



Marc Lubick Assistant Coach Football



Jesse Mahoney Associate Head Coach Volleyball



Danielle Marshall Assistant Director of Media Relations



Danny Mattie Assistant Director of Media Relations



John Mattos Head Coach Swimming & Diving/Water Polo



Doug Max Associate A.D. Facilities & Scheduling



Eric McCray Sodexo Concessions



Steve McDonnell Learning Specialist Academics



Niko Medved Assistant Coach Men's Basketball



Jon Messick Head Coach Tennis



Pat Meyer Assistant Coach Football



Tim Miles Head Coach Men's Basketball



Mike Moody Assistant Coach Water Polo



Ryan Murphy Assistant Equipment Manager



Gary Ozzello Senior Associate A.D. External Operations



Mark Paquette
Assistant Facilities



Doug Patmore
Donor Relations
Coordinator



Dedeann Pendleton Assistant Coach Softball



Greg Peterson Assistant Coach



Shannon Pfohl Account Technician



Jason Phillips Assistant Strength & Conditioning Coordinator



Dolores Price Administrative Assistant



Sharon Rady Athletic Ticket Manager



Brynn Richter Assistant Director of Academic Services



David Robinson Nelligan Sports Marketing



Mel Sanders Director of Academic Services



Greg Scanlan Head Strength & Conditioning Coach



Shalini Shanker Assistant Director of Compliance



Mike Silbernagel Assistant Strength & Conditioning Coach



DeMarlo Slocum Assistant Coach Men's Basketball



Craig Smith Assistant Coach Men's Basketball



Taylor Steven Assistant Coach Women's Basketball



Johnny Square Team Advisor



Christine Susemihl Senior Associate A.D. Internal Operations



Kendra Talkin Assistant Ticket Manager



Karen Taylor Assistant to the Director

Kevin Witt



Daren Wilkinson Assistant Coach Football

Mary Yori



Ken Winstead Assistant Director of Development



Kris Young Equipment Manager

Medical Support Staff

The medical support staff at Colorado State University is second to none. The experienced staff that works with CSU student-athletes is charged with evaluating, diagnosing, treating and rehabilitating athletes in each of the Rams' 16 varsity programs. Along with the Colorado State athletic training staff, CSU's medical team enjoys state-of-the-art facilities and equipment that give Ram athletes the ability to be successful.



Dr. Sean Gray



Dr. Rocci Trumper



Dr. Steve Yemm



Colorado State University Head Coaches



Brian Bedard Track & Field



Jamie Bermel Men's Golf



Bryan Berryhill Cross Country



Steve Fairchild Football



Tom Hilbert Volleyball



Kristen Holt Women's Basketball



Angie Hopkins Women's Golf



John Mattos Swimming & Diving Water Polo




Jon Messick Tennis



Mary Yori Softball




Tim Miles Men's Basketball





Student-Athlete Bios

36-37 38-39 40-41 42-43 44-45 46-47 48-49	Mike Annese Mame Bocar Ba Jesse Carr Arin Dunn Travis Franklin Michael Lebsack Andre McFarland	52-53 54-55 56 57 58 59 60	Andy Ogide Harvey Perry Travis Busch/Johnny Del Bene Wes Eikmeier/Dorian Green Pierce Hornung/Greg Smith Trevor Williams 2009-10 Roster
50-51	Adam Nigon	00	2009-10 NOSIGI
46-47 48-49	Michael Lebsack Andre McFarland	59	Trevor Williams






ANNESE'S GAME-BY-GAME STATISTICS


2008-09 (JUNIOR)																
OPPONENT (DATE)	START	MIN	FG-FA	PCT.	3G-3A	PCT.	FT-FTA	PCT.	OR-DR-T	AVG	PF	Α	TO	BLK	STL	PTS
Montana (11-14)		3	0-1	.000	0-0	.000	0-2	.000	0-0-0	0.0	0	0	0	0	0	0
Northern Colorado (11-18)) DNP															
Minnesota (11-22)	DNP															
Saint Martin's (11-24)		4	0-1	.000	0-0	.000	0-0	.000	0-0-0	0.0	2	1	1	0	1	0
New Orleans (11-26)	DNP															
at San Francisco (11-29)	DNP															
Nevada (12-2)	DNP															
at Boise State (12-6)	DNP															
at Colorado (12-10)		1	0-0	.000	0-0	.000	0-0	.000	0-0-0	0.0	0	0	0	0	0	0
Stanford (12-14)	DNP															
at Denver (12-20)	DNP															
at Hawai'i (12-27)	DNP															
vs. Vermont (12-29)	DNP															
vs. Buffalo (12-30)	DNP															
at TCU (1-3)	DNP															
BYU (1-10)		3	2-2	1.000	1-1	1.000	0-0	.000	0-0-0	0.0	0	0	0	0	2	5
UNLV (1-14)	DNP															
at Utah (1-17)	DNP															
AIR FORCE (1-20)		0	0-0	.000	0-0	.000	0-0	.000	0-0-0	0.0	1	0	0	0	0	0
at Wyoming (1-24)	DNP															
at New Mexico (1-28)	DNP															
San Diego State (1-31)	DNP															
TCU (2-7)	DNP															
at BYU (2-11)	DNP															
at UNLV (2-14)		2	0-0	.000	0-0	.000	0-0	.000	0-0-0	0.0	0	0	0	0	0	0
Utah (2-18)	DNP															
at Air Force (2-21)	DNP															
Wyoming (2-25)	DNP															
New Mexico (2-28)	DNP															
at San Diego State (3-4)	DNP															
vs. Air Force (3-11)	DNP															
Totals	0	13	2-4	.500	1-1	1.000	0-2	.000	0-0-0	0.0	3	1	1	0	3	5



ANNESE'S CAREER STATISTICS AT CSU

					TOTAL			3-PTS	i					REBOL	JNDS								
Year	GP-GS	Min	Avg	FG	FGA	Pct	3FG	FGA	Pct	FT	FTA	Pct	Off	Def	Tot	Avg	PF-FO	Α	TO	Blk	Stl	Pts	Avg
2008-09	6-0	13	2.2	2	4	.500	1	1	1.000	0	2	.000	0	0	0	0.0	3-0	1	1	0	3	5	0.8
TOTAL	6-0	13	2.2	2	4	.500	1	1	1.000	0	2	.000	0	0	0	0.0	3-0	1	1	0	3	5	0.8





BA'S GAME-BY-GAME STATISTICS

2008-09 (JUNIOR)																
Opponent (Date)	Start	Min	Fg-Fa	Pct.	3g-3a	Pct.	Ft-Fta	Pct.	OR-DR-T	Avg	PF	A	TO	Blk	Stl	Pts
Montana (11-14)		18	0-2	.000	0-0	.000	2-4	.500	0-3-3	3.0	1	1	0	1	1	2
Northern Colorado (11-18)		18	1-1	1.000	0-0	.000	2-6	.333	2-1-3	3.0	4	0	0	0	0	4
Minnesota (11-22)	*	13	1-1	1.000	0-0	.000	1-1	1.000	0-3-3	3.0	3	0	1	0	0	3
Saint Martin's (11-24)	*	18	3-7	.429	0-0	.000	0-0	.000	2-2-4	3.3	0	0	1	0	0	6
New Orleans (11-26)	*	7	0-0	.000	0-0	.000	0-0	.000	0-0-0	2.6	3	0	3	1	0	0
at San Francisco (11-29)		3	0-1	.000	0-0	.000	0-0	.000	0-1-1	2.3	1	0	2	0	0	0
Nevada (12-2)	*	23	0-4	.000	0-0	.000	0-0	.000	1-1-2	2.3	2	0	1	0	0	0
at Boise State (12-6)		6	0-1	.000	0-0	.000	0-0	.000	0-0-0	2.0	1	0	0	0	0	0
at Colorado (12-10)		7	1-2	.500	0-0	.000	0-0	.000	1-1-2	2.0	1	0	0	0	0	2
Stanford (12-14)		9	1-2	.500	0-0	.000	1-2	.500	1-1-2	2.0	0	1	0	0	0	3
at Denver (12-20)	DNP															
at Hawai'i (12-27)	DNP															
vs. Vermont (12-29)	DNP															
vs. Buffalo (12-30)	DNP															
at TCU (1-3)	DNP															
BYU (1-10)		17	1-2	.500	0-0	.000	2-3	.667	3-3-6	2.4	1	0	1	1	0	4
UNLV (1-14)	DNP															
at Utah (1-17)		12	0-2	.000	0-0	.000	1-2	.500	1-2-3	2.4	0	0	0	1	0	1
Air Force (1-20)		13	0-2	.000	0-0	.000	2-3	.667	1-1-2	2.4	1	0	0	0	0	2
at Wyoming (1-24)		9	0-1	.000	0-0	.000	0-0	.000	0-1-1	2.3	2	1	0	0	0	0
at New Mexico (1-28)		7	1-1	1.000	0-0	.000	0-0	.000	0-1-1	2.2	3	0	1	1	0	2
San Diego State (1-31)		5	1-3	.333	0-0	.000	0-0	.000	2-1-3	2.3	2	1	1	0	0	2
TCU (2-7)		6	0-0	.000	0-0	.000	0-0	.000	0-0-0	2.1	0	0	0	0	0	0
at BYU (2-11)	DNP															
at UNLV (2-14)	DNP															
Utah (2-18)		11	0-2	.000	0-0	.000	1-2	.500	0-4-4	2.2	2	0	1	0	0	1
at Air Force (2-21)	DNP															
Wyoming (2-25)		11	0-1	.000	0-0	.000	2-2	1.000	2-2-4	2.3	1	0	2	0	0	2
New Mexico (2-28)		17	0-1	.000	0-0	.000	2-2	1.000	1-5-6	2.5	1	0	1	0	0	2
at San Diego State (3-4)		14	1-2	.500	0-0	.000	0-0	.000	2-1-3	2.5	1	0	3	0	0	2
vs Air Force (3-11)		12	0-0	.000	0-0	.000	5-6	.833	0-2-2	2.5	0	0	0	0	0	5
Totals	4	256	11-38	.289	0-0	.000	21-33	.636	19-36-55	2.5	31	4	18	5	1	43



BA'S CAREER STATISTICS AT CSU

					TOTAL			3-PTS						REBO	UNDS								
١	Year GP-GS	Min	Avg	FG	FGA	Pct	3FG	FGA	Pct	FT	FTA	Pct	Off	Def	Tot	Avg	PF-FO	Α	TO	Blk	Stl	Pts	Avg
	2008-09 22-4	256	11.6	11	38	.289	0	0	.000	21	33	.636	19	36	55	2.5	31-0	4	18	5	1	43	2.0
	TOTAL 22-4	256	11 6	11	38	289	0	0	000	21	33	636	19	36	55	25	31-0	4	18	5	1	43	20



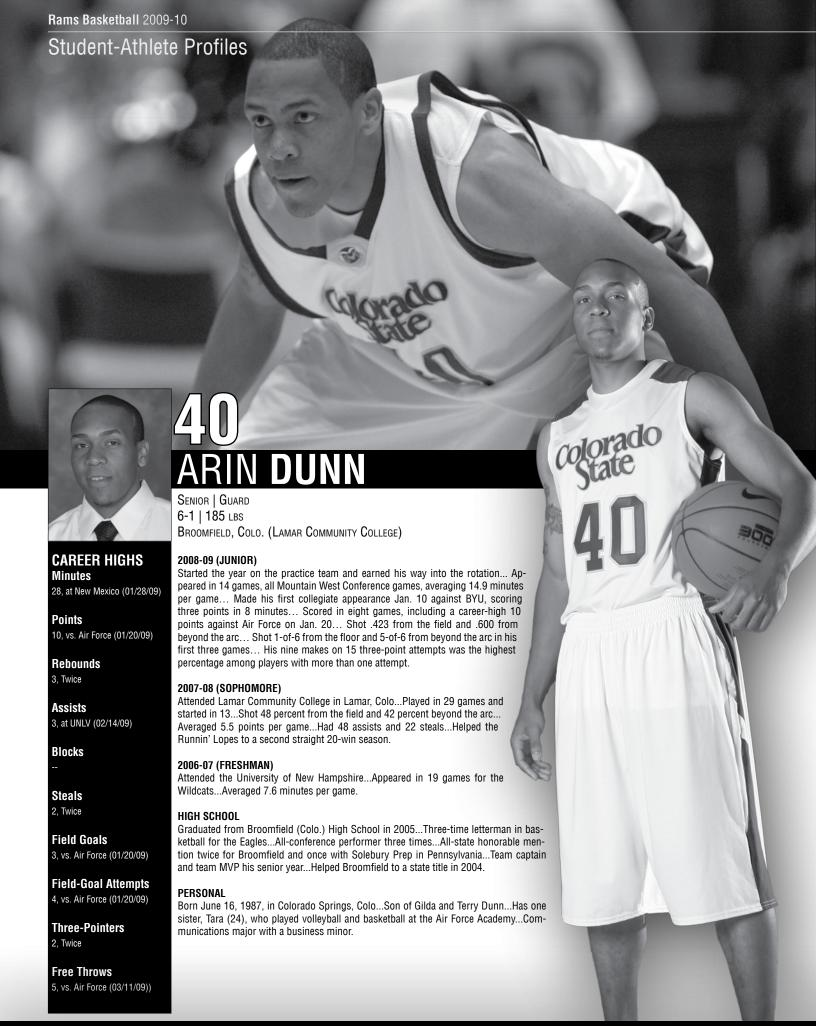
CARR'S GAME-BY-GAME STATISTICS



2008-09 (FRESHMAN)																
Opponent (Date)	Start	Min	Fg-Fa	Pct.	3g-3a	Pct.	Ft-Fta	Pct.	OR-DR-T	Avg	PF	Α	TO	Blk	Stl	Pts
Montana (11-14)		20	2-3	.667	1-2	.500	9-10	.900	1-5-6	6.0	2	2	2	0	1	14
Northern Colorado (11-18))	18	3-8	.375	1-4	.250	0-0	.000	1-1-2	4.0	3	3	1	0	1	7
Minnesota (11-22)		32	1-2	.500	1-2	.500	3-4	.750	0-1-1	3.0	4	3	2	0	1	6
Saint Martin's (11-24)	*	35	4-13	.308	3-9	.333	2-2	1.000	0-1-1	2.5	2	3	7	0	3	13
New Orleans (11-26)		32	1-3	.333	1-3	.333	3-4	.750	0-0-0	2.0	1	5	1	1	2	6
at San Francisco (11-29)	*	22	1-5	.200	1-4	.250	0-0	.000	0-1-1	1.8	3	2	1	0	0	3
Nevada (12-2)	*	36	0-5	.000	0-3	.000	1-2	.500	0-2-2	1.9	0	0	1	0	1	1
at Boise State (12-6)	*	25	3-6	.500	1-4	.250	2-2	1.000	2-1-3	2.0	3	0	2	1	1	9
at Colorado (12-10)		19	4-7	.571	4-7	.571	0-2	.000	0-1-1	1.9	5	2	1	0	0	12
Stanford (12-14)		10	3-4	.750	1-2	.500	0-0	.000	0-0-0	1.7	0	0	3	0	2	7
at Denver (12-20)		22	2-3	.667	0-1	.000	0-2	.000	1-0-1	1.6	4	3	0	0	0	4
at Hawai'i (12-27)	*	21	4-8	.500	1-4	.250	0-0	.000	0-3-3	1.8	3	4	1	0	0	9
vs. Vermont (12-29)	*	31	3-8	.375	2-5	.400	4-6	.667	1-3-4	1.9	4	4	1	0	3	12
vs. Buffalo (12-30)	*	28	3-6	.500	2-5	.400	1-1	1.000	1-0-1	1.9	5	2	1	0	1	9
at TCU (1-3)	*	31	2-8	.250	0-5	.000	1-2	.500	1-3-4	2.0	2	5	2	0	2	5
BYU (1-10)	*	19	1-4	.250	0-1	.000	1-2	.500	0-1-1	1.9	1	1	2	1	0	3
UNLV (1-14)	*	27	2-2	1.000	1-1	1.000	0-0	.000	0-5-5	2.1	4	2	2	0	0	5
at Utah (1-17)	*	29	5-7	.714	1-1	1.000	0-0	.000	0-3-3	2.2	3	1	1	0	0	11
Air Force (1-20)	*	25	6-10	.600	5-8	.625	0-0	.000	0-0-0	2.1	0	1	3	0	0	17
at Wyoming (1-24)	*	36	8-15	.533	3-8	.375	2-3	.667	1-3-4	2.2	5	4	2	0	1	21
at New Mexico (1-28)	*	33	5-12	.417	2-5	.400	3-4	.750	1-2-3	2.2	3	4	3	0	0	15
San Diego State (1-31)	*	25	1-6	.167	0-3	.000	0-0	.000	0-0-0	2.1	1	2	3	0	0	2
TCU (2-7)	*	36	5-8	.625	0-1	.000	6-8	.750	0-1-1	2.0	0	2	1	0	3	16
at BYU (2-11)	*	29	4-10	.400	1-4	.250	0-0	.000	0-1-1	2.0	0	3	4	0	1	9
at UNLV (2-14)	*	25	1-4	.250	1-4	.250	0-0	.000	0-0-0	1.9	0	5	3	0	0	3
Utah (2-18)	DNP															
at Air Force (2-21)	DNP															
Wyoming (2-25)	DNP															
New Mexico (2-28)	DNP															
at San Diego State (3-4)	DNP															
vs. Air Force (3-11)	DNP															
Totals	18	666	74-167	.443	33-96	.344	38-54	.704	10-38-48	1.9	64	63	50	3	23	219



	CARR'S CA	RE	ER S	TAT	IST	ICS	AT C	SU																
						TOTAL			3-PTS					ı	REBOL	JNDS								
	Year GI	P-GS	Min	Avg	FG	FGA	Pct	3FG	FGA	Pct	FT	FTA	Pct	Off	Def	Tot	Avg	PF-FO	Α	TO	Blk	Stl	Pts	Avg
	2008-092	5-18	666	26.6	74	167	.443	33	96	.344	38	54	.704	10	38	48	1.9	64-3	63	50	3	23	219	8.8
1	TOTAL	- 40	000	00.0	74	407	4.40	00	00	044	00	- A	704	40	00	40	4.0	040	00		_	00	040	0.0





											Ram	is Ba	sket	ball	2009) -10
									Stud	len	t-A	thl	ete	Pr	nfil	es
DUNN'S GA	M	-R	Y-G	ΔM	F S	ΤΔ	LIS.			011	. , ,			•	• • • • • • • • • • • • • • • • • • • •	00
2008-09 (JUNIOR)	VIVIL	<u>. D</u>	<u> </u>	AIVI	LU	1/1	110	110	<u> </u>							
Opponent (Date)	Start	Min	Fg-Fa	Pct.	3g-3a	Pct.	Ft-Fta	Pct.	OR-DR-T	Avg	PF	Α	TO	Blk	Stl	Pts
Montana (11-14)	DNP															
Northern Colorado (11-18)	DNP															
Minnesota (11-22)	DNP															
Saint Martin's (11-24)	DNP															
New Orleans (11-26)	DNP															
at San Francisco (11-29)	DNP															
Nevada (12-2)	DNP															
at Boise State (12-6)	DNP															
at Colorado (12-10)	DNP															
Stanford (12-14)	DNP															
at Denver (12-20)	DNP															
at Hawai'i (12-27)	DNP															
vs. Vermont (12-29)	DNP															
vs. Buffalo (12-30)	DNP															
at TCU (1-3)	DNP															
BYU (1-10)		8	1-2	.500	1-1	1.000	0-0	.000	0-0-0	0.0	0	0	2	0	1	3
UNLV (1-14)	DNP															
at Utah (1-17)	DNP															
Air Force (1-20)		19	3-4	.750	2-3	.667	2-3	.667	0-2-2	1.0	1	0	2	0	2	10
at Wyoming (1-24)		19	2-2	1.000	2-2	1.000	0-0	.000	0-1-1	1.0	0	0	2	0	1	6
at New Mexico (1-28)		28	0-2	.000	0-0	.000	0-0	.000	0-2-2	1.3	3	2	0	0	2	0
San Diego State (1-31)		11	0-0	.000	0-0	.000	0-0	.000	0-1-1	1.2	1	0	0	0	0	0
TCU (2-7)		6	0-1	.000	0-0	.000	0-0	.000	0-1-1	1.2	1	0	0	0	0	0
at BYU (2-11)		10	1-2	.500	0-1	.000	0-0	.000	0-2-2	1.3	1	0	0	0	0	2
at UNLV (2-14)		13	0-3	.000	0-0	.000	0-0	.000	0-2-2	1.4	2	3	0	0	1	0
Utah (2-18)		24	1-2	.500	1-2	.500	0-0	.000	0-1-1	1.3	2	1	0	0	0	3
at Air Force (2-21)		16	1-3	.333	1-2	.500	2-2	1.000	1-2-3	1.5	1	1	1	0	1	5
Wyoming (2-25)		9	0-0	.000	0-0	.000	0-0	.000	0-0-0	1.4	1	0	0	0	0	0
New Mexico (2-28)		13	1-1	1.000	1-1	1.000	0-0	.000	0-1-1	1.3	0	1	1	0	0	3
at San Diego State (3-4)		9	0-1	.000	0-1	.000	0-0	.000	0-1-1	1.3	2	1	0	0	0	0
vs. Air Force (3-11)		23	1-3	.333	1-2	.500	5-7	.714	0-3-3	1.4	2	1	2	0	0	8
Totals	0	208	11-26	.423	9-15	.600	9-12	.750	1-19-20	1.4	17	10	10	0	8	40
100		200		366				colline.	A 180	Res (100	-	000	200	



DU	NN'S CARE	ER S	STAT	IST	ICS	AT (CSU																
					TOTAL			3-PTS					1	REBO	JNDS								
Year	GP-GS	Min	Avg	FG	FGA	Pct	3FG	FGA	Pct	FT	FTA	Pct	Off	Def	Tot	Avg	PF-FO	Α	TO	Blk	Stl	Pts	Avg
2008-	-09 14-0	208	14.9	11	26	.423	9	15	.600	9	12	.750	1	19	20	1.4	17-0	10	10	0	8	40	2.9
TOTAL	L 14-0	208	14.9	11	26	.423	9	15	.600	9	12	.750	1	19	20	1.4	17-0	10	10	0	8	40	2.9



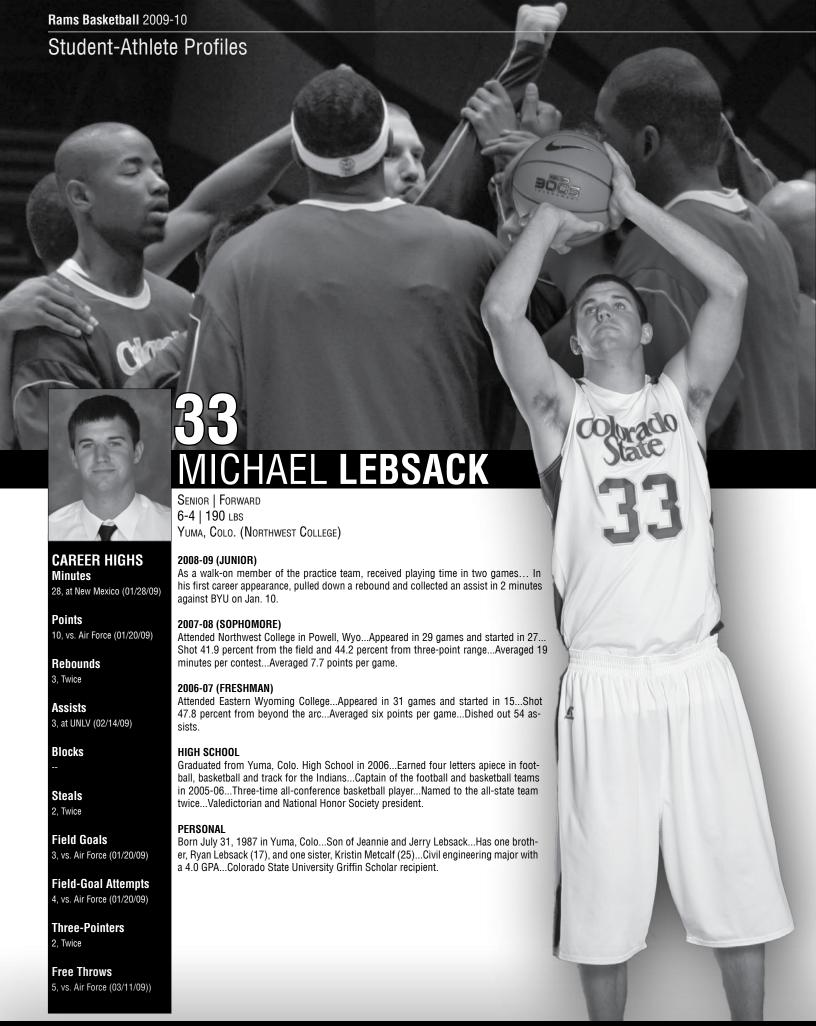
Student-Athlete Profiles FRANKLIN'S GAME-BY-GAME STATISTICS 2008-09 (SOPHOMORE)

2008-09 (SOPHOMORE)																
Opponent (Date)	Start	Min	Fg-Fa	Pct.	3g-3a	Pct.	Ft-Fta	Pct.	OR-DR-T	Avg	PF	Α	TO	Blk	Stl	Pts
Montana (11-14)		4	0-0	.000	0-0	.000	0-0	.000	0-1-1	1.0	0	0	1	0	0	0
Northern Colorado (11-18)	DNP															
Minnesota (11-22)	DM{															
Saint Martin's (11-24)		4	1-2	.500	0-0	.000	1-2	.500	1-0-1	1.0	1	0	1	0	0	3
New Orleans (11-26)	DNP															
at San Francisco (11-29)		11	0-1	.000	0-0	.000	3-4	.750	1-0-1	1.0	2	0	2	0	0	3
Nevada (12-2)		13	6-8	.750	0-0	.000	6-8	.750	1-5-6	2.3	5	1	2	0	2	18
at Boise State (12-6)		13	2-6	.333	0-0	.000	2-2	1.000	3-0-3	2.4	2	0	2	0	0	6
at Colorado (12-10)		25	3-7	.429	0-0	.000	1-2	.500	5-4-9	3.5	3	5	2	1	2	7
Stanford (12-14)		12	1-2	.500	0-0	.000	0-1	.000	0-0-0	3.0	2	0	2	0	0	2
at Denver (12-20)		19	4-8	.500	0-0	.000	3-5	.600	2-4-6	3.4	2	0	0	1	0	11
at Hawai`i (12-27)		27	4-7	.571	0-0	.000	5-8	.625	3-4-7	3.8	1	1	2	0	2	13
vs. Vermont (12-29)		29	1-13	.077	0-0	.000	8-10	.800	6-1-7	4.1	2	0	1	0	0	10
vs. Buffalo (12-30)		23	2-7	.286	0-0	.000	0-0	.000	0-3-3	4.0	3	0	0	0	1	4
at TCU (1-3)	*	21	1-2	.500	0-0	.000	2-4	.500	4-1-5	4.1	3	2	4	0	0	4
BYU (1-10)	*	20	2-4	.500	0-0	.000	0-1	.000	1-0-1	3.8	1	1	2	0	0	4
UNLV (1-14)		9	1-3	.333	0-0	.000	0-3	.000	1-0-1	3.6	3	1	0	0	1	2
at Utah (1-17)		6	0-1	.000	0-0	.000	1-2	.500	0-0-0	3.4	0	0	0	0	0	1
Air Force (1-20)		25	4-5	.800	0-0	.000	4-5	.800	2-5-7	3.6	4	1	1	1	1	12
at Wyoming (1-24)		25	7-10	.700	0-0	.000	3-6	.500	3-2-5	3.7	2	0	7	0	2	17
at New Mexico (1-28)		24	1-1	1.000	0-0	.000	4-4	1.000	0-1-1	3.6	1	1	5	0	1	6
San Diego State (1-31)		22	2-4	.500	0-0	.000	1-1	1.000	4-1-5	3.6	3	0	2	0	0	5
TCU (2-7)		22	1-3	.333	0-0	.000	3-4	.750	0-3-3	3.6	4	0	0	1	1	5
at BYU (2-11)		11	1-3	.333	0-0	.000	3-5	.600	2-0-2	3.5	4	0	1	1	0	5
at UNLV (2-14)		9	2-3	.667	0-0	.000	5-5	1.000	2-3-5	3.6	2	0	0	1	0	9
Utah (2-18)		20	2-3	.667	0-0	.000	6-7	.857	1-1-2	3.5	2	1	0	0	1	10
at Air Force (2-21)		17	2-5	.400	0-0	.000	2-3	.667	1-2-3	3.5	3	0	1	0	0	6
Wyoming (2-25)		16	1-2	.500	0-0	.000	2-2	1.000	0-3-3	3.5	2	0	1	0	0	4
New Mexico (2-28)		30	1-5	.200	0-0	.000	5-7	.714	2-4-6	3.6	3	2	1	1	3	7
at San Diego State (3-4)		24	1-3	.333	0-0	.000	3-5	.600	3-5-8	3.7	4	1	1	0	0	5
vs Air Force (3-11)		23	0-1	.000	0-0	.000	2-4	.500	1-0-1	3.6	1	0	0	0	1	2
Totals	2	504	53-119	.445	0-0	.000	75-110	.682	49-53-102	3.6	65	17	41	7	18	181



FRANKLIN'S CAREER STATISTICS AT CSU

	TOTAL	3-PTS	REBOUNDS	
Year GP-GS Min Avg	FG FGA Pct	3FG FGA Pct FT	FTA Pct Off Def Tot Avg	PF-FO A TO Blk Stl Pts Avg
2008-09 28-2 504 18.0	53 119 .445	0 0 .000 75	110 .682 49 53 102 3.6	65-1 17 41 7 18 181 6.5
TOTAL 28-2 504 18.0	53 119 .445	0 0 .000 75	110 .682 49 53 102 3.6	65-1 17 41 7 18 181 6.5






									<u> </u>					_	4	
									Stud	len	t-A	thl	ete	Pr	ofil	es
LEBSACK'S	G/	AΜ	F-B	Y-G	AM	F S	AT?	ris [.]	TICS							
2008-09 (JUNIOR)																
Opponent (Date)	Start	Min	Fg-Fa	Pct.	3g-3a	Pct.	Ft-Fta	Pct.	OR-DR-T	Avg	PF	Α	TO	Blk	StI	Pts
Montana (11-14)	DNP															
Northern Colorado (11-18)	DNP															
Minnesota (11-22)	DNP															
Saint Martin's (11-24)	DNP															
New Orleans (11-26)	DNP															
at San Francisco (11-29)	DNP															
Nevada (12-2)	DNP															
at Boise State (12-6)	DNP															
at Colorado (12-10)	DNP															
Stanford (12-14)	DNP															
at Denver (12-20)	DNP															
at Hawai'i (12-27)	DNP															
vs. Vermont (12-29)	DNP															
vs. Buffalo (12-30)	DNP															
at TCU (1-3)	DNP															
BYU (1-10)		2	0-0	.000	0-0	.000	0-0	.000	1-0-1	1.0	0	1	0	0	0	(
UNLV (1-14)	DNP															
at Utah (1-17)	DNP															
Air Force (1-20)		0+	0-0	.000	0-0	.000	0-0	.000	0-0-0	0.5	0	0	0	0	0	(
at Wyoming (1-24)	DNP															
at New Mexico (1-28)	DNP															
San Diego State (1-31)	DNP															
TCU (2-7)	DNP															
at BYU (2-11)	DNP															
at UNLV (2-14)	DNP															
Utah (2-18)	DNP															
at Air Force (2-21)	DNP															
Wyoming (2-25)	DNP															
New Mexico (2-28)	DNP															
at San Diego State (3-4)	DNP															
vs. Air Force (3-11)	DNP															
Totals	0	2	0-0	.000	0-0	.000	0-0	.000	1-0-1	0.5	0	1	0	0	0	0



LEBSACK'S	CAREER	STATIS	TICS AT	CSU

				TOTAL			3-PTS					- 1	REBOL	JNDS								
Year GP-GS	Min	Avg	FG	FGA	Pct	3FG	FGA	Pct	FT	FTA	Pct	Off	Def	Tot	Avg	PF-FO	Α	TO	Blk	Stl	Pts	Avg
2008-09 2-0	2	1.0	0	0	.000	0	0	.000	0	0	.000	1	0	1	0.5	0-0	1	0	0	0	0	0.0
TOTAL 2-0	2	1.0	0	0	.000	0	0	.000	0	0	.000	1	0	1	0.5	0-0	1	0	0	0	0	0.0






	McFARLANI	<u>)'S</u>	3 <u>G</u>	AME	<u>-B</u>	Y-G	AN	IE S	STA	<u> TISTI</u>	<u>cs</u>						
Membrand (11-14) 24 35 500 35 500 0-00 0-22 2-00 0-0 0-2 2-0 0-2	2008-09 (SOPHOMORE) Opponent (Date)	Start	Min	Fa-Fa	Pct.	3a-3a	Pct.	Ft-Fta	Pct.	OR-DR-T	Ava	PF	Α	TO	Blk	Sti	Pts
Mamestack (11-22)		*		-		•					•		0				
Sairt Marrins (11-24) * 34 8-11 727 4-5 800 3-3 1000 2-8-10 5-8 2 11 0 0 0 0 0 25 85 85 81 81 81 0 0 0 0 25 85 81 81 81 81 81 81 81 81 81 81 81 81 81	, ,	*	29	1-8	.125	0-3	.000	5-5	1.000	3-5-8	5.0	3	0	4	0	2	7
New Officials (11-26) 3 35 6-10 800 2-5 300 1-2 500 0-14-5 504 4 1 1 0 0 0 1 1 1 1 1	Minnesota (11-22)	*	27	6-8	.750	4-4	1.000	0-0	.000	1-2-3	4.3	0	1	1	0	0	16
Sair Francisco (11-22) * 2	Saint Martin's (11-24)	*	34	8-11	.727	4-5	.800	3-3	1.000	2-8-10	5.8	2	1	0	0	0	23
Novada (12-2)	New Orleans (11-26)	*	35	6-10	.600	2-5	.400	1-2	.500	0-4-4	5.4	2	2	0	0	2	15
al Bales Saltes (17-49) ** 30 36 375 1-3 333 6-07 0.00	San Francisco (11-29)	*	27	5-10	.500	4-7	.571	0-0	.000	1-4-5	5.3	4	1	1	0	0	14
at Columbia (12-41) * 0 20 0-3 0.00 0-3 0.00 1-4 250 0-3-3 5.1 2 0 1 1 0 0 0 1 1-4 at Columbia (12-22) * 1 20 0-2 7 286 25 400 0-0 0 1-2-3 0.00 1-2-3 0.	Nevada (12-2)	*	34	3-7	.429	2-3	.667	6-6	1.000	3-3-6	5.4	2	1	2	0	0	14
Sharfford (12-41) * 30	at Boise State (12-6)	*	30	3-8	.375	1-3	.333	0-0	.000	2-3-5	5.4	3	1	2	0	0	7
at Denwer (17-20)	at Colorado (12-10)	*								0-3-3	5.1			1			
al Halwari (17,227) * 31	, ,	*															
six Vermont(12-29) *** 30** 3-9** 5-500	, ,	*															
vs. Bufface (12-30) *** 31 3-10** 300 3-6 500 0-0 000 2-1-3 50 2 2 2 0 0 0 0 0 0 9 7 8 9 1 1 1 1 1 1 1 1 1 1 1 1 1 1 1 1 1 1	, ,	*															
al TOU (1-3) * 30 3-8 8 375 1-3 333 0-10 000 3-2-5 5.0 2 3 3 0 1 1 1 0 75 1 1 1 1 1 1 1 1 1 1 1 1 1 1 1 1 1 1	, ,	*															
BYUL (1-10)	, ,	*															
JUNIV (-14)	, ,	*															
at Ulah (1-17)	, ,																
Air Force (1-20) Air Server (1	, ,																
at Myoming (1-24) * 25 3-8 375 2-4 500 1-0 500 1-5-6 4.7 2 1 1 0 0 0 1 1 88 at New Mexico (1-28) * 26 2-3 667 2-3 667 2-3 667 0-0 000 0-5-5 4.7 1 0 0 2 0 0 0 0 2 0 0 2 0 0 0 0 0 0 0 0	, ,	*															
at Niew Mexico (1-28) * 28	, ,	*															
San Diago State (1-31) * 18	/	*															
TCU (2-7)	, ,	*															
at BYU (2-11)	- ' '	*															
at UNILV (2-14)	, ,																
Utah (2-18) * 27	, ,																
at Air Force (2-21)	, ,	*															
Wyoming (2-25)	, ,	*															
New Mexico (2-28) * 47	` '	*															
at San Diego State (3-4)	,	*															
vs. Air Force (3-11)	, ,	*															
Totals No. N	- ' '	*															
Propose Prop	, ,	31															259
at Montana (11-9) * 24 * 0-5 * 0.00 * 0-0 * 0.00 * 0-0 * 0.00 * 0-3-3 * 3.0 * 2 * 1 * 3 * 0 * 0 * 0 * 0 * 0 * 0 * 0 * 0 * 0	2007-08 (FRESHMAN)																
at Municipal (11-15) * 28 5-8 625 0-0 0.00 0-1-2 500 0-2-2 4 3.5 1 2 1 0 0 0 11 1 vs. Portland State (11-17) * 34 4-8 500 2-3 667 0-1 1.000 1-2-5 500 2-2-4 3.5 1 2 1 0 0 0 11 vs. Portland State (11-17) * 34 4-8 500 2-3 667 0-1 1.000 0-0 0.000 0-2-2 3.0 0 1 1 0 0 0 5 at Stanford (11-24) * 31 3-6 500 1-2 500 2-4 5.500 2-6-8 4.0 0 1 1 0 0 0 5 at Stanford (11-24) * 29 2-6 3.33 0-1 0.000 1-1 1.000 0-2-2 3.7 0 0-2-2 3.7 0 0 1 0 0 0 7 at Northern Colorado (12-1) * 29 2-6 3.33 0-1 0.000 1-1 1.000 0-0 0.000 0-4-4 3.8 0 0 0 0 0 0 0 0 0 0 0 0 0 0 0 0 0 0 0	Opponent (Date)	Start	Min	Fg-Fa	Pct.	3g-3a	Pct.	Ft-Fta	Pct.	OR-DR-T	Avg	PF	Α	TO	Blk	Stl	Pts
vs. Fennessee State (11-17) * 34	at Montana (11-9)	*	24	0-5	.000	0-0	.000	0-0	.000	0-3-3	3.0	2	1	3	0	0	0
vs. Portland State (11-18) * 25 2-7 .286 1-1 1.000 0-0 .000 0-2-2 3.0 2 0 2 0 0 5 at Stanford (11-24) * 31 3-6 .500 1-2 .500 2-4 .500 2-6-8 4.0 0 1 1 1 0 0 0 9 Arkansas-Pine Bluff (11-28) * 26 2-3 .667 0-0 .000 3-4 .750 0-2-2 3.7 2 0 1 1 0 0 0 7 Arkansas-Pine Bluff (11-28) * 26 2-3 .667 0-0 .000 3-4 .750 0-2-2 3.7 2 0 1 1 0 0 0 7 Arkansas-Pine Bluff (11-28) * 26 2-3 .667 0-0 .000 3-4 .750 0-2-2 3.7 2 0 1 1 0 0 0 7 Arkansas-Pine Bluff (11-28) * 26 2-3 .300 0-1 .000 0-1 .000 0-0 .000 0-4-4 3.8 0 0 2 0 0 0 0 0 0 0 0 0 0 0 0 0 0 0 0	vs. Oregon State (11-15)	*	28	5-8	.625	0-0	.000	1-2	.500	2-2-4	3.5	1	2	1	0	0	11
at Stanford (11-24) * 31 3-6 5.00 1-2 5.00 2-4 5.00 2-6-8 4.0 0 1 1 1 0 0 0 9 4 Arkansas-Pine Bluff (11-28) * 26 2-3 6.67 0-0 0.000 3-4 7.50 0-2-2 3.7 2 0 1 1 0 0 0 7 7 at Northern Colorado (12-1) * 29 2-6 3.33 0-1 0.000 1-1 1.000 2-2-4 3.7 4 1 3 1 1 1 5 5 0 0 0 0 0 0 0 0 0 0 0 0 0 0 0	vs. Tennessee State (11-17)	*	34	4-8	.500	2-3	.667	1-1	1.000	1-2-3	3.3	0	1	1	0	1	11
Arkansas-Pine Bluff (11-28) * 26 2-3 .667 0-0 .000 3-4 .750 0-2-2 3.7 2 0 1 0 0 0 7 at Northern Colorado (12-1) * 29 2-6 .333 0-1 .000 1-1 1.000 2-2-4 3.7 4 1 3 3 1 1 1 5 5 5 5 5 1-5 .200 0-1 .000 0-1 .000 0-0 .000 0-4-4 3.8 0 0 0 2 0 0 0 0 0 0 0 0 0 0 0 0 0 0 0	vs. Portland State (11-18)	*	25	2-7	.286	1-1	1.000	0-0	.000	0-2-2	3.0	2	0	2	0	0	5
at Northern Colorado (12-1) * 29	at Stanford (11-24)	*	31	3-6	.500	1-2	.500	2-4	.500	2-6-8	4.0	0	1	1	0	0	9
Denver (12-5)	Arkansas-Pine Bluff (11-28)	*	26	2-3		0-0	.000	3-4	.750	0-2-2	3.7	2					
at Minnesota (12-8)	at Northern Colorado (12-1)	*				0-1	.000	1-1	1.000	2-2-4	3.7	4					
at North Dakota State (12-15)* 32 2-6 3.33 0-1 0.00 0-0 0.00 1-3-4 3.9 2 2 1 0 0 0 4 at Nevada (12-19) * 33 6-10 0.00 4-5 0.00 1-1 1.000 1-2-3 3.8 1 1 1 1 2 1 1 7 Colorado (12-22) * 35 3-5 0.00 2-3 0.667 0-0 0.000 0-4-4 3.8 3 1 1 1 0 0 0 8 Western State College (12-29) * 19 2-5 0.400 2-2 1.000 2-2 1.000 0-4-4 3.8 3 1 1 0 0 0 1 8 Western State College (12-29) * 30 6-11 0.545 2-3 0.667 0-0 0.000 0-4-4 3.8 3 1 1 0 0 0 0 1 8 Western State College (12-29) * 30 6-11 0.545 2-3 0.667 0-0 0.000 0-4-4 3.8 3 1 1 0 0 0 0 1 8 Western State College (12-29) * 30 6-11 0.545 2-3 0.667 0-0 0.000 0-4-4 3.8 3 1 1 0 0 0 0 1 8 Western State College (12-29) * 30 6-11 0.545 2-3 0.667 0-0 0.000 0-4-4 3.8 3 0 1 0 0 0 0 1 0 0 1 0 0 1 4 0 0 1 1 0 0 0 0 1 1 0 0 0 0 1 1 0 0 0 0 1 1 0 0 0 0 1 1 0	Denver (12-5)	*		0-2		0-1	.000	0-0	.000	0-4-4	3.8						0
at Nevada (12-19) * 33 6-10 .600 4-5 .800 1-1 1.000 1-2-3 3.8 1 1 1 1 2 1 17 Colorado (12-22) * 35 3-5 .600 2-3 .667 0-0 .000 0-4-4 3.8 3 1 1 0 0 0 88 Western State College (12-29) * 19 2-5 .400 2-2 1.000 2-2 1.000 0-4-4 3.8 0 1 0 0 0 1 88 UNLV (1-5) * 30 6-11 .545 2-3 .667 0-0 .000 4-2-6 4.0 1 1 0 0 0 1 88 UNLV (1-5) * 30 6-11 .545 2-3 .667 0-0 .000 4-2-6 4.0 1 1 0 0 0 1 40 Oklahoma Panhandle (1-8) * 36 5-8 .625 2-5 .400 1-2 .500 0-5-5 4.1 2 0 1 0 0 0 1 34 BYU (1-12) * 22 1-5 .200 0-2 .000 2-2 1.000 0-4-4 4.1 5 2 2 2 0 0 0 4 TCU (1-19) * 34 4-9 .444 1-5 .200 0-0 .000 2-1-3 4.0 1 0 1 0 0 0 9 at Air Force (1-22) * 34 1-6 .167 1-3 .333 2-2 1.000 0-5-5 4.1 4 1 0 0 0 1 5 at Wyoming (1-26) * 33 2-11 .182 1-5 .200 2-2 1.000 2-2 1.000 2-5-7 4.2 1 1 0 0 0 1 5 San Diego State (1-29) * 27 1-5 .200 0-4 .000 2-4 .500 2-3-5 4.3 4 2 0 0 0 1 4 Utah (2-2) * 25 1-5 .200 0-4 .000 0-2 .000 1-0-1 4.1 2 0 0 2 0 0 0 1 BYU (2-13) * 24 5-7 .714 3-3 1.000 2-2 1.000 0-3-3 4.1 1 1 1 1 4 0 0 0 7 Air Force (2-23) * 34 2-6 .333 0-3 .000 3-4 .750 4-4-8 4.3 0 2 0 0 0 1 1 BYU (2-13) * 34 4-9 .444 4-6 .667 2-4 .500 2-2 1.000 0-3-3 4.1 3 2 0 0 0 1 1 BYU (2-13) * 34 2-6 .333 0-3 .000 3-4 .750 4-4-8 4.3 0 2 2 3 0 0 1 1 BYU (2-13) * 34 2-6 .333 0-3 .000 3-4 .750 4-4-8 4.3 0 2 2 2 3 0 0 1 BYU (2-13) * 34 2-6 .333 0-3 .000 3-4 .750 4-4-8 4.3 0 2 2 2 3 0 0 1 BYU (2-13) * 35 5-200 5-5 5-5 5-5 5-5 5-5 5-5 5-5 5-5 5-5 5	, ,																
Colorado (12-22) * 35 3-5 .600 2-3 .667 0-0 .000 0-4-4 3.8 3 1 1 0 0 0 8 Westerm State College (12-29) * 19 2-5 .400 2-2 1.000 2-2 1.000 0-4-4 3.8 0 1 0 0 0 1 8 Westerm State College (12-29) * 19 2-5 .400 2-2 1.000 2-2 1.000 0-4-4 3.8 0 1 0 0 0 1 8 Westerm State College (12-29) * 30 6-11 .545 2-3 .667 0-0 .000 4-2-6 4.0 1 1 1 4 1 0 14 0 14 0 14 0 14 0 14	,	5) *															
Western State College (12-29) * 19 2-5 .400 2-2 1.000 2-2 1.000 0-4-4 3.8 0 1 0 0 1 8 UNLV (1-5) * 30 6-11 .545 2-3 .667 0-0 .000 4-2-6 4.0 1 1 4 1 0 14 Oklahoma Panhandle (1-8) * 36 5-8 .625 2-5 .400 1-2 .500 0-5-5 4.1 2 0 1 0 0 13 at BYU (1-12) * 22 1-5 .200 0-2 .000 2-2 1.000 0-4-4 4.1 5 2 2 0 0 4 TCU (1-19) * 34 4-9 .444 1-5 .200 0-0 .000 0-5-5 4.1 4 1 0 0 34 Wyoming (1-26) * 33 2-11 .182 1-5 .200	, ,	*															
UNLV (1-5)		*															
Oklahoma Panhandle (1-8) * 36 5-8 .625 2-5 .400 1-2 .500 0-5-5 4.1 2 0 1 0 0 13 at BYU (1-12) * 22 1-5 .200 0-2 .000 2-2 1.000 0-4-4 4.1 5 2 2 2 0 0 0 4 TCU (1-19) * 34 4-9 .444 1-5 .200 0-0 .000 2-1-3 4.0 1 0 1 0 0 9 at Air Force (1-22) * 34 1-6 .167 1-3 .333 2-2 1.000 0-5-5 4.1 4 1 0 0 0 1 by San Diego State (1-29) * 27 1-5 .200 0-3 .000 2-4 .500 2-5 4.1 4 1 0 0 0 1 by San Diego State (1-29) * 27 1-5 .200 0-3 .000 2-4 .500 2-3 5 4.3 4 2 0 0 1 1 0 by San Diego State (1-29) * 25 3-7 .429 1-4 .250 0-0 .000 1-0-1 4.1 2 0 2 0 1 1 by U(2-13) * 25 3-7 .429 1-4 .250 0-0 .000 1-3-4 4.1 1 1 4 0 0 0 by San Diego State (1-29) * 26 0-2 .000 0-2 .000 1-2 .500 0-6-6 4.2 1 0 0 1 0 0 0 by San Diego State (1-29) * 26 0-2 .000 0-2 .000 1-2 .500 0-6-6 4.2 1 0 0 1 0 0 0 by U(2-13) * 34 2-6 .333 0-3 .000 3-4 .750 4-4-8 4.3 0 2 0 0 0 1 by U(2-13) * 34 2-6 .333 4-9 .444 4-6 .667 2-4 .500 1-5-6 4.3 0 2 2 3 3 0 14 by San Diego State (3-1) * 30 5-10 .500 1-1 1.000 2-2 .1000 0-1 1 4.5 by San Diego State (3-1) * 30 5-10 .500 1-1 1.000 2-2 .1000 0-1 1 4.5 by San Diego State (3-1) * 30 6-10 .600 4-6 .667 2-2 1.000 0-1 .000 1-3-4 4.5 0 0 0 2 0 0 0 15 by San Diego State (3-1) * 30 6-10 .600 4-6 .667 2-2 1.000 0-1 .000 1-3-4 4.5 0 0 0 0 2 0 0 0 15 by San Diego State (3-1) * 30 6-10 .600 4-6 .667 2-2 1.000 0-1 .000 1-3-4 4.5 0 0 0 0 0 0 0 0 0 0 0 0 0 0 0 0 0 0 0	- , ,	*															
TCU (1-12) * 22 1-5 .200 0-2 .000 2-2 1.000 0-4-4 4.1 5 2 2 2 0 0 0 4 4 TCU (1-19) * 34 4-9 .444 1-5 .200 0-0 .000 2-1-3 4.0 1 0 1 0 0 9 9 8 8 8 8 8 8 8 8 8 8 8 8 8 8 8 8	, ,	*															
at Air Force (1-22) * 34	, ,																
at Air Force (1-22) * 34 1-6 .167 1-3 .333 2-2 1.000 0-5-5 4.1 4 1 0 0 0 1 5 at Wyoming (1-26) * 25 1-5 .200 0-3 .000 2-4 .500 0-5-5 4.1 4 1 1 1 1 1 1 0 0 7 San Diego State (1-29) * 27 1-5 .200 0-3 .000 2-4 .500 2-3-5 4.3 4 2 0 0 0 1 4 Utah (2-2) * 25 1-5 .200 0-4 .000 0-0 .000 1-0-1 4.1 2 0 2 0 0 1 2 at New Mexico (2-5) * 25 3-7 .429 1-4 .250 0-0 .000 1-3-4 4.1 1 1 1 4 0 0 0 7 at UNLV (2-9) * 26 0-2 .000 0-2 .000 1-2 .500 0-6-6 4.2 1 0 1 0 1 0 0 0 1 BYU (2-13) * 24 5-7 .714 3-3 1.000 2-2 1.000 0-3-3 4.1 3 2 0 0 0 1 1 0 0 1 1 5 at TCU (2-20) * 34 2-6 .333 0-3 .000 3-4 .750 4-4-8 4.3 0 2 4 0 0 7 7 Air Force (2-23) * 33 4-9 .444 4-6 .667 2-4 .500 1-5-6 4.3 0 2 2 3 0 1 4 Wyoming (2-27) * 30 5-10 .500 1-1 1.000 2-2 1.000 0-0 .000 2-4-6 4.4 3 1 2 0 0 0 13 at Utah (3-4) * 31 6-17 .353 3-9 .333 0-0 .000 0-1-1 4.3 2 0 0 2 0 0 1 3 at Utah (3-4) * 31 6-17 .353 3-9 .333 0-0 .000 0-1-1 4.3 2 0 0 0 0 1 3 vs. Wyoming (3-12) * 30 6-10 .600 4-6 .667 2-2 1.000 0-1-3-4 4.5 0 0 0 2 0 0 0 9 9 9 9 9 9 9 9 9 9 9 9 9	, ,																
at Wyoming (1-26)	, ,																
San Diego State (1-29) * 27 1-5 .200 0-3 .000 2-4 .500 2-3-5 4.3 4 2 0 0 1 4 Utah (2-2) * 25 1-5 .200 0-4 .000 0-0 .000 1-0-1 4.1 2 0 2 0 1 2 at New Mexico (2-5) * 25 3-7 .429 1-4 .250 0-0 .000 1-3-4 4.1 1 1 1 4 0 0 0 7 at UNLV (2-9) * 26 0-2 .000 0-2 .000 1-2 .500 0-6-6 4.2 1 0 1 0 1 0 0 1 BYU (2-13) * 24 5-7 .714 3-3 1.000 2-2 1.000 0-3-3 4.1 3 2 0 0 1 1 15 at TCU (2-20) * 34 2-6 .333 0-3 .000 3-4 .750 4-4-8 4.3 0 2 4 0 0 7 Air Force (2-23) * 33 4-9 .444 4-6 .667 2-4 .500 1-5-6 4.3 0 2 2 3 0 14 Wyoming (2-27) * 30 2-9 .222 0-3 .000 0-0 .000 2-4-6 4.4 3 1 2 0 0 0 14 at San Diego State (3-1) * 30 5-10 .500 1-1 1.000 2-2 1.000 0-1-1 4.3 2 0 0 0 13 at Utah (3-4) * 31 6-17 .353 3-9 .333 0-0 .000 0-1-1 4.3 2 0 0 2 0 0 15 New Mexico (3-8) * 26 4-7 .571 2-2 1.000 0-0 .000 3-7-10 4.5 3 1 4 1 0 0 0 s. Wyoming (3-12) * 30 6-10 .600 4-6 .667 2-2 1.000 1-3-4 4.5 0 0 0 2 0 0 0 9 s. BYU (3-13) * 33 3-9 .333 3-6 .500 0-0 .000 1-3-4 4.5 0 0 0 2 0 0 0 9	` '																
Utah (2-2) * 25 1-5 .200 0-4 .000 0-0 .000 1-0-1 4.1 2 0 2 0 1 2 at New Mexico (2-5) * 25 3-7 .429 1-4 .250 0-0 .000 1-3-4 4.1 1 1 4 0 0 7 at UNLV (2-9) * 26 0-2 .000 0-2 .000 1-2 .500 0-6-6 4.2 1 0 1 0 0 1 BYU (2-13) * 24 5-7 .714 3-3 1.000 2-2 1.000 0-3-3 4.1 3 2 0 0 1 15 at TGU (2-20) * 34 2-6 .333 0-3 .000 3-4 .750 4-4-8 4.3 0 2 2 3 0 14 Wyoming (2-27) * 30 2-9 .222 0-3 .000	,																
at New Mexico (2-5) * 25 3-7 .429 1-4 .250 0-0 .000 1-3-4 4.1 1 1 1 4 0 0 0 7 at UNLV (2-9) * 26 0-2 .000 0-2 .000 1-2 .500 0-6-6 4.2 1 0 1 0 1 0 0 1 1 5 BYU (2-13) * 24 5-7 .714 3-3 1.000 2-2 1.000 0-3-3 4.1 3 2 0 0 0 1 1 15 at TCU (2-20) * 34 2-6 .333 0-3 .000 3-4 .750 4-4-8 4.3 0 2 4 0 0 0 7 Air Force (2-23) * 33 4-9 .444 4-6 .667 2-4 .500 1-5-6 4.3 0 2 2 3 0 1 4 Wyoming (2-27) * 30 2-9 .222 0-3 .000 0-0 .000 2-4-6 4.4 3 1 2 0 0 0 1 3 at San Diego State (3-1) * 30 5-10 .500 1-1 1.000 2-2 1.000 4-2-6 4.5 1 1 0 0 0 0 1 at Utah (3-4) * 31 6-17 .353 3-9 .333 0-0 .000 0-1 .000 3-7-10 4.5 3 1 4 1 0 0 0 0 1 vs. Wyoming (3-12) * 30 6-10 .600 4-6 .667 2-2 1.000 1-3-4 4.5 0 0 0 2 0 0 0 9 9 vs. BYU (3-13) * 33 3-9 .333 3-6 .500 0-0 .000 1-3-4 4.5 0 0 0 2 0 0 0 0 0 0 9 9	- , ,																
at UNLV (2-9)	, ,																
BYU (2-13) * 24 5-7 .714 3-3 1.000 2-2 1.000 0-3-3 4.1 3 2 0 0 0 1 15 at TCU (2-20) * 34 2-6 .333 0-3 .000 3-4 .750 4-4-8 4.3 0 2 4 0 0 7 Air Force (2-23) * 33 4-9 .444 4-6 .667 2-4 .500 1-5-6 4.3 0 2 2 3 0 0 14 Wyoming (2-27) * 30 2-9 .222 0-3 .000 0-0 .000 2-4-6 4.4 3 1 2 0 0 0 4 at San Diego State (3-1) * 31 6-17 .553 3-9 .333 0-0 .000 0-1-1 4.3 2 0 0 0 15 New Mexico (3-8) * 26 4-7 .571 2-2 1.000 0-0 .000 3-7-10 4.5 3 1 4 1 0 0 0 15 New Mexico (3-8) * 26 4-7 .571 2-2 1.000 0-0 .000 3-7-10 4.5 3 1 4 1 1 0 0 10 New Myoming (3-12) * 30 6-10 .600 4-6 .667 2-2 1.000 0-0 .000 1-3-4 4.5 0 0 0 0 0 0 0 0 0 0 0 0 0 0 0 0 0 0 0	, ,																
at TCU (2-20)	, ,																
Air Force (2-23)	,	*															
Wyoming (2-27) * 30 2-9 .222 0-3 .000 0-0 .000 2-4-6 4.4 3 1 2 0 0 4 at San Diego State (3-1) * 30 5-10 .500 1-1 1.000 2-2 1.000 4-2-6 4.5 1 1 0 0 0 13 at Utah (3-4) * 31 6-17 .353 3-9 .333 0-0 .000 0-1-1 4.3 2 0 2 0 0 15 New Mexico (3-8) * 26 4-7 .571 2-2 1.000 0-0 .000 3-7-10 4.5 3 1 4 1 0 10 vs. Wyoming (3-12) * 30 6-10 .600 4-6 .667 2-2 1.000 1-3-4 4.5 0 0 2 0 0 9 vs. BYU (3-13) * 33 3-9 .333 <t< td=""><td>, ,</td><td></td><td></td><td></td><td></td><td></td><td></td><td></td><td></td><td></td><td></td><td></td><td></td><td></td><td></td><td></td><td></td></t<>	, ,																
at San Diego State (3-1) * 30 5-10 .500 1-1 1.000 2-2 1.000 4-2-6 4.5 1 1 0 0 0 0 13 at Utah (3-4) * 31 6-17 .353 3-9 .333 0-0 .000 0-1-1 4.3 2 0 2 0 0 15 New Mexico (3-8) * 26 4-7 .571 2-2 1.000 0-0 .000 3-7-10 4.5 3 1 4 1 0 10 vs. Wyoming (3-12) * 30 6-10 .600 4-6 .667 2-2 1.000 1-4-5 4.5 4 1 1 2 0 18 vs. BYU (3-13) * 33 3-9 .333 3-6 .500 0-0 .000 1-3-4 4.5 0 0 0 2 0 0 9	, ,																
at Utah (3-4)																	
New Mexico (3-8) * 26 4-7 .571 2-2 1.000 0-0 .000 3-7-10 4.5 3 1 4 1 0 10 vs. Wyoming (3-12) * 33 3-9 .333 3-6 .500 0-0 .000 1-3-4 4.5 0 0 2 0 0 9	- ' '																
vs. Wyoming (3-12) * 30 6-10 .600 4-6 .667 2-2 1.000 1-4-5 4.5 4 1 1 2 0 18 vs. BYU (3-13) * 33 3-9 .333 3-6 .500 0-0 .000 1-3-4 4.5 0 0 2 0 0 9	, ,																
vs. BYU (3-13) * 33 3-9 .333 3-6 .500 0-0 .000 1-3-4 4.5 0 0 2 0 0 9	, ,																
VS. DTO (0-10) 30 3-9 .000 3-0 .000 1-0-4 4.0 0 0 2 0 0 9	,																

31 928 95-228 .417 40-94 .426 36-48 .750 39-106-145 4.5

McFARLAND'S C	AREE	R STATIST	ICS AT CSU			
		TOTAL	3-PTS		REBOUNDS	
Year GP-GS Min	n Avg	FG FGA Po	t 3FG FGA Pc	t FT FTA Pct	Off Def Tot Avg PF-F	FO A TO BIK StI Pts Avg
2007-08 32-31 92	8 29.0	95 228 .41	7 40 94 .42	6 36 48 .750	39 106 145 4.5 56-	-1 31 51 11 8 266 8.3
2008-09 31-31 87	8 28.3	83 208 .39	9 55 130 .42	3 38 47 .809	32 94 126 4.1 60-	-0 31 28 8 10 259 8.4
TOTAL 63-62 180	06 28.7	178 436 .40	8 95 224 .42	4 74 95 .779	71 200 271 4.3 116	6-1 62 79 19 18 525 8.3

Totals

266

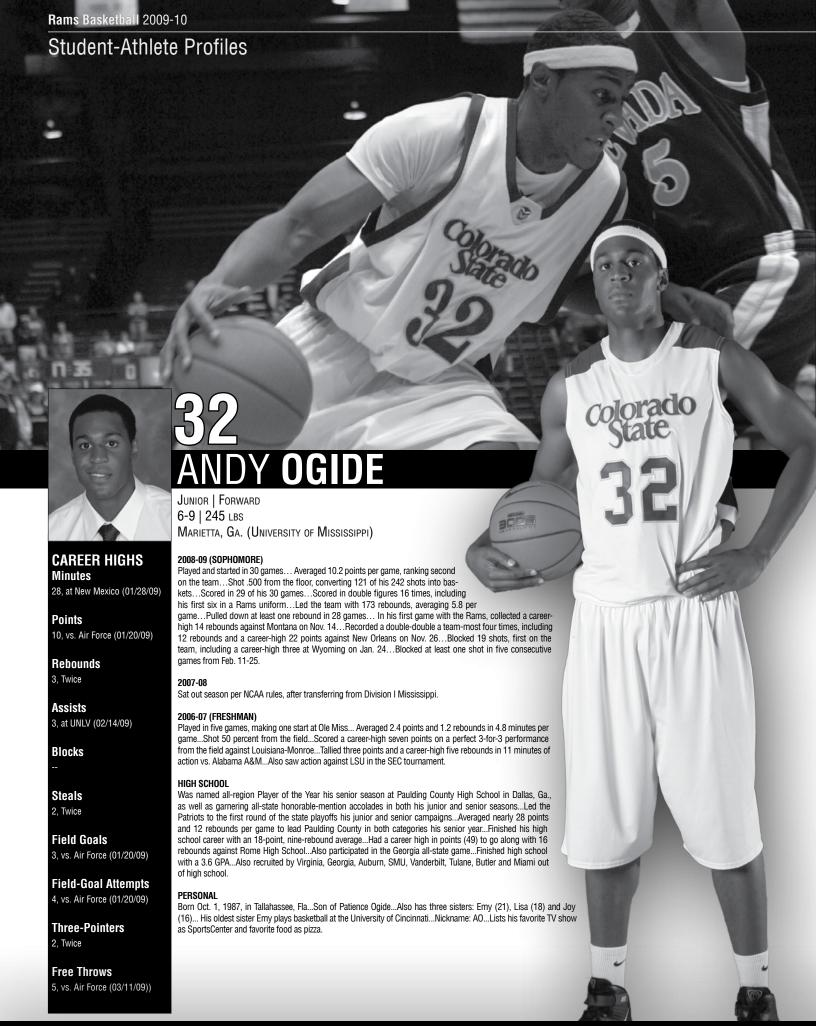




NIGON'S G 2008-09 (SOPHOMORE)	<u>~1111</u>	<u>L-1</u>	<i>)</i> 12(JAI!	/IL V	U 1 <i>F</i>	1110	110	0							
Opponent (Date)	Start	Min	Fg-Fa	Pct.	3g-3a	Pct.	Ft-Fta	Pct.	OR-DR-T	Avg	PF	Α	TO	Blk	Stl	Pts
Montana (11-14)		15	0-2	.000	0-1	.000	0-0	.000	0-1-1	1.0	0	0	1	0	0	0
Northern Colorado (11-18)		6	0-1	.000	0-1	.000	0-0	.000	0-0-0	0.5	0	0	0	0	1	0
Minnesota (11-22)	DNP															
Saint Martin's (11-24)		8	0-0	.000	0-0	.000	0-0	.000	0-1-1	0.7	0	0	1	0	0	0
New Orleans (11-26)		11	1-3	.333	1-2	.500	0-0	.000	1-1-2	1.0	2	1	1	0	0	3
at San Francisco (11-29)		21	1-2	.500	1-2	.500	0-0	.000	1-1-2	1.2	1	1	0	0	0	3
Nevada (12-2)		0	0-0	.000	0-0	.000	0-0	.000	0-0-0	1.0	1	0	0	0	0	0
at Boise State (12-6)	DNP															
at Colorado (12-10)		1	0-0	.000	0-0	.000	0-0	.000	0-0-0	0.9	0	0	0	0	0	0
Stanford (12-14)	DNP															
at Denver (12-20)		13	4-4	1.000	1-1	1.000		.000	0-0-0	8.0	5	2	1	0	1	9
at Hawai`i (12-27)		24	2-3	.667	0-1	.000	2-2	1.000	2-1-3	1.0	2	2	0	0	1	6
vs. Vermont (12-29)		23	1-1	1.000	1-1	1.000		.000	1-3-4	1.3	3	2	2	0	3	3
vs. Buffalo (12-30)		22	2-2	1.000	1-1	1.000		.000	1-2-3	1.5	1	0	2	0	1	5
at TCU (1-3)		19	1-3	.333	0-0	.000	0-0	.000	0-1-1	1.4	2	1	1	0	2	2
BYU (1-10)		18	0-4	.000	0-3	.000	1-2	.500	1-2-3	1.5	1	0	1	1	1	1
UNLV (1-14)	*	30	4-8	.500	1-2	.500	2-4	.500	0-3-3	1.6	3	1	1	0	5	11
at Utah (1-17)	*	20	0-3	.000	0-2	.000	0-0	.000	1-0-1	1.6	2	1	0	0	3	0
Air Force (1-20)	*	30	0-3	.000	0-1	.000	4-4	1.000	0-6-6	1.9	4	4	3	0	1	4
at Wyoming (1-24)	*	23	2-5	.400	0-2	.000	1-1	1.000	0-0-0	1.8	3	3	0	1	0	5
at New Mexico (1-28)	*	18	1-1	1.000	0-0	.000	0-0	.000	0-0-0	1.7	0	0	5	0	0	2
San Diego State (1-31)	*	11	0-1	.000	0-0	.000	3-4	.750	0-0-0	1.6	1	0	2	0	1	3
TCU (2-7)	*	10	0-3	.000	0-2	.000	2-2	1.000	0-0-0	1.5	1	0	1	0	1	2
at BYU (2-11)		10	0-2	.000	0-2	.000	0-0	.000	0-2-2	1.5	2	2	0	0	3	0
at UNLV (2-14)		12	1-1	1.000	0-0	.000	1-1	1.000	0-3-3	1.6	1	0	1	0	0	3
Utah (2-18)		4	1-1	1.000	0-0	.000	0-0	.000	0-0-0	1.5	0	0	1	0	1	2
at Air Force (2-21)		25	4-4	1.000	0-0	.000	1-1	1.000	0-2-2	1.5	1	2	2	0	2	9
Wyoming (2-25)		2	0-0	.000	0-0	.000	0-0	.000	0-0-0	1.5	0	0	0	0	0	0
New Mexico (2-28)		6	0-0	.000	0-0	.000	0-0	.000	1-1-2	1.5	0	0	0	0	0	0
at San Diego State (3-4)		4	0-1	.000	0-0	.000	0-0	.000	0-1-1	1.5	0	0	0	0	0	0
vs. Air Force (3-11)	_	5	0-1	.000	0-0	.000	0-0	.000	0-0-0	1.4	0	1	0	0	0	0
Totals	7	391	25-59	.424	6-24	.250	17-23	.739	9-31-40	1.4	36	23	26	2	27	73
2007-08 (FRESHMAN)																
Opponent (Date)	Start	Min	Fg-Fa	Pct.	3g-3a	Pct.	Ft-Fta	Pct.	OR-DR-T	Avg	PF	Α	TO	Blk	StI	Pts
at Montana (11-9)		8	0-1	.000	0-0	.000	0-0	.000	0-0-0	0.0	1	0	0	0	0	0
vs. Oregon State (11-15)		19	2-3	.667	0-1	.000	0-0	.000	1-0-1	0.5	4	1	1	0	0	4
vs. Tennessee State (11-17	7)	24	0-1	.000	0-0	.000	0-0	.000	1-5-6	2.3	2	0	1	1	0	0
vs. Portland State (11-18)		24	2-5	.400	0-0	.000	0-0	.000	1-2-3	2.5	1	3	1	0	2	4
at Stanford (11-24)		15	0-2	.000	0-1	.000	0-0	.000	1-1-2	2.4	1	0	0	0	0	0
Arkansas-Pine Bluff (11-28	,	24	1-4	.250	0-0	.000	0-0	.000	0-5-5	2.8	2	5	0	0	1	2
at Northern Colorado (12-1	1) *	24	1-2	.500	0-0	.000	0-0	.000	0-2-2	2.7	3	2	0	0	1	2
Denver (12-5)	*	24	1-1	1.000	0-0	.000	0-1	.000	2-3-5	3.0	1	1	2	0	1	2
at Minnesota (12-8)	*	17	3-4	.750	0-0	.000	0-0	.000	0-0-0	2.7	0	1	2	0	0	6
at North Dakota State (12-	15) *	7	1-2	.500	0-0	.000	0-0	.000	0-1-1	2.5	0	0	1	0	0	2
at Nevada (12-19)		14	1-1	1.000	0-0	.000	0-0	.000	0-2-2	2.5	2	1	0	0	0	2
Colorado (12-22)		15	0-1	.000	0-0	.000	1-2	.500	0-0-0	2.3	0	0	1	0	1	1
Western State (Colo.) (12-	29)	14	1-4	.250	0-0	.000	0-0	.000	0-1-1	2.2	2	2	1	0	0	2

Opponent (Date)	Start	IVIIN	rg-ra	PCI.	3g-3a	PCT.	rt-rta	PCI.	UK-DK-1	Avg	PF	Α	10	RIK	Sti	Pts
at Montana (11-9)		8	0-1	.000	0-0	.000	0-0	.000	0-0-0	0.0	1	0	0	0	0	0
vs. Oregon State (11-15)		19	2-3	.667	0-1	.000	0-0	.000	1-0-1	0.5	4	1	1	0	0	4
vs. Tennessee State (11-17))	24	0-1	.000	0-0	.000	0-0	.000	1-5-6	2.3	2	0	1	1	0	0
vs. Portland State (11-18)		24	2-5	.400	0-0	.000	0-0	.000	1-2-3	2.5	1	3	1	0	2	4
at Stanford (11-24)		15	0-2	.000	0-1	.000	0-0	.000	1-1-2	2.4	1	0	0	0	0	0
Arkansas-Pine Bluff (11-28)	*	24	1-4	.250	0-0	.000	0-0	.000	0-5-5	2.8	2	5	0	0	1	2
at Northern Colorado (12-1)	*	24	1-2	.500	0-0	.000	0-0	.000	0-2-2	2.7	3	2	0	0	1	2
Denver (12-5)	*	24	1-1	1.000	0-0	.000	0-1	.000	2-3-5	3.0	1	1	2	0	1	2
at Minnesota (12-8)	*	17	3-4	.750	0-0	.000	0-0	.000	0-0-0	2.7	0	1	2	0	0	6
at North Dakota State (12-1	5) *	7	1-2	.500	0-0	.000	0-0	.000	0-1-1	2.5	0	0	1	0	0	2
at Nevada (12-19)		14	1-1	1.000	0-0	.000	0-0	.000	0-2-2	2.5	2	1	0	0	0	2
Colorado (12-22)		15	0-1	.000	0-0	.000	1-2	.500	0-0-0	2.3	0	0	1	0	1	1
Western State (Colo.) (12-2	9)	14	1-4	.250	0-0	.000	0-0	.000	0-1-1	2.2	2	2	1	0	0	2
UNLV (1-5)	*	26	1-1	1.000	0-0	.000	2-2	1.000	0-3-3	2.2	0	1	0	1	0	4
Oklahoma Panhandle (1-8)	*	37	3-4	.750	0-0	.000	0-2	.000	4-6-10	2.7	1	4	3	0	2	6
at BYU (1-12)	*	18	0-1	.000	0-0	.000	0-0	.000	0-2-2	2.7	4	1	2	0	0	0
TCU (1-19)	*	26	2-3	.667	0-0	.000	2-2	1.000	1-4-5	2.8	0	1	1	0	1	6
at Air Force (1-22)	*	21	1-2	.500	0-0	.000	0-0	.000	0-0-0	2.7	2	1	1	1	0	2
at Wyoming (1-26)	*	30	2-3	.667	0-0	.000	0-2	.000	6-2-8	2.9	3	2	2	0	0	4
San Diego State (1-29)	*	17	1-2	.500	0-0	.000	0-0	.000	1-4-5	3.1	1	1	0	0	0	2
Utah (2-2)	*	21	0-1	.000	0-0	.000	0-0	.000	0-3-3	3.0	1	0	1	0	0	0
at New Mexico (2-5)	*	19	0-0	.000	0-0	.000	0-0	.000	0-1-1	3.0	3	0	1	0	0	0
at UNLV (2-9)	*	17	0-2	.000	0-1	.000	0-0	.000	1-1-2	2.9	1	0	3	1	0	0
BYU (2-13)	*	22	0-0	.000	0-0	.000	0-0	.000	0-0-0	2.8	0	2	2	0	1	0
at TCU (2-20)		19	2-3	.667	1-1	1.000	1-2	.500	0-1-1	2.7	3	0	3	0	2	6
Air Force (2-23)		23	2-3	.667	0-0	.000	1-3	.333	1-2-3	2.7	2	1	0	0	1	5
Wyoming (2-27)		25	3-6	.500	1-2	.500	1-2	.500	1-3-4	2.8	3	1	1	0	1	8
at San Diego State (3-1)		18	2-4	.500	0-1	.000	0-0	.000	1-1-2	2.8	3	0	0	0	1	4
at Utah (3-4)	*	25	2-3	.667	2-2	1.000		.000	1-4-5	2.8	2	3	0	0	0	6
New Mexico (3-8)		16	0-2	.000	0-1	.000	0-0	.000	0-1-1	2.8	2	0	1	0	1	0
vs. Wyoming (3-12)	*	28	4-7	.571	0-1	.000	2-2	1.000	1-3-4	2.8	2	1	5	0	2	10
vs. BYU (3-13)	*	21	4-6	.667	1-1	1.000	0-0	.000	0-1-1	2.8	4	0	1	0	1	9
Totals	19	658	42-84	500	5-12	417	10-20	500	24-64-88	28	56	35	37	4	19	99

NIGON'S CAR	EER	STA	ΓIS	TICS	AT	<u>csu</u>																
				TOTAL			3-PTS					1	REBOL	JNDS								
Year GP-GS	Min	Avg	FG	FGA	Pct	3FG	FGA	Pct	FT	FTA	Pct	Off	Def	Tot	Avg	PF-FO	Α	TO	Blk	Stl	Pts	Avg
2007-08 32-19	658	20.6	42	84	.500	5	12	.417	10	20	.500	24	64	88	2.8	56-0	35	37	4	19	99	3.1
2008-09 28-7	391	14.0	25	59	.424	6	24	.250	17	23	.739	9	31	40	1.4	36-1	23	26	2	27	73	2.6
TOTAL 60-26	10/0	17.5	67	1/13	460	11	36	306	27	13	628	33	95	128	21	02-1	58	63	6	46	172	20



OGIDE'S GAME-BY-GAME STATISTICS




UGIDE'S G	<u>AIVI</u>	<u>t-t</u>	<u> </u>	<u>iAIV</u>	IE S	<u> </u>	<u> </u>	<u> III</u>	<u> </u>							
2008-09 (SOPHOMORE)																
Opponent (Date)	Start	Min	Fg-Fa	Pct.	3g-3a		Ft-Fta	Pct.	OR-DR-T	Avg	PF	Α	TO	Blk	StI	Pts
Montana (11-14)	*	29	6-8	.750	0-0	.000	8-10	.800	5-9-14	14.0	1	2	1	2	0	20
Northern Colorado (11-18)	*	31	6-9	.667	0-0	.000	1-2	.500	3-6-9	11.5	5	0	2	0	1	13
Minnesota (11-22)	*	36	6-8	.750	0-0	.000	4-10	.400	5-4-9	10.7	1	0	4	1	1	16
Saint Martin's (11-24)	*	28	5-11	.455	0-1	.000	2-3	.667	2-5-7	9.8	5	0	4	2	1	12
New Orleans (11-26)	*	32	8-12	.667	0-0	.000	6-6	1.000	1-11-12	10.2	2	0	2	1	0	22
at San Francisco (11-29)	*	34	6-10	.600	0-0	.000	2-2	1.000	1-8-9	10.0	2	0	1	0	3	14
Nevada (12-2)	*	30	2-7	.286	0-0	.000	3-4	.750	2-4-6	9.4	1	1	4	0	0	7
at Boise State (12-6)	*	21	3-8	.375	0-0	.000	0-0	.000	1-3-4	8.8	3	1	4	0	0	6
at Colorado (12-10)	DNP															
Stanford (12-14)	*	29	5-9	.556	0-0	.000	3-6	.500	3-7-10	8.9	3	0	1	1	1	13
at Denver (12-20)	*	16	1-4	.250	0-0	.000	0-0	.000	2-3-5	8.5	1	1	4	1	1	2
at Hawai`i (12-27)	*	19	1-1	1.000	0-0	.000	0-2	.000	0-2-2	7.9	4	1	0	0	1	2
vs. Vermont (12-29)	*	9	0-2	.000	0-0	.000	0-0	.000	0-0-0	7.3	4	0	4	0	0	0
vs. Buffalo (12-30)	*	18	3-6	.500	0-0	.000	0-0	.000	2-4-6	7.2	2	1	4	1	1	6
at TCU (1-3)	*	18	3-7	.429	0-0	.000	0-0	.000	1-4-5	7.0	1	0	2	0	0	6
BYU (1-10)	*	23	6-13	.462	0-0	.000	0-0	.000	3-5-8	7.1	3	0	4	0	1	12
UNLV (1-14)	*	33	7-11	.636	0-0	.000	4-4	1.000	3-3-6	7.0	1	1	1	0	0	18
at Utah (1-17)	*	26	8-15	.533	0-0	.000	3-3	1.000	5-5-10	7.2	4	2	3	1	1	19
Air Force (1-20)	*	26	0-3	.000	0-0	.000	4-6	.667	1-4-5	7.1	3	1	3	0	1	4
at Wyoming (1-24)	*	31	5-7	.714	0-0	.000	3-4	.750	1-4-5	6.9	4	0	1	3	0	13
at New Mexico (1-28)	*	19	2-6	.333	0-0	.000	2-4	.500	0-4-4	6.8	3	0	2	0	0	6
San Diego State (1-31)	*	23	2-6	.333	0-0	.000	2-2	1.000	0-5-5	6.7	1	1	6	1	1	6
TCU (2-7)	*	21	1-3	.333	0-0	.000	2-4	.500	0-1-1	6.5	4	1	1	0	0	4
at BYU (2-11)	*	28	2-11	.182	0-0	.000	2-3	.667	3-2-5	6.4	2	1	2	1	0	6
at UNLV (2-14)	*	32	5-10	.500	0-1	.000	2-3	.667	0-6-6	6.4	2	0	2	1	0	12
Utah (2-18)	*	32	7-13	.538	0-0	.000	1-3	.333	0-2-2	6.2	5	0	1	1	2	15
at Air Force (2-21)	*	21	4-7	.571	0-0	.000	2-2	1.000	1-4-5	6.2	4	1	4	1	0	10
Wyoming (2-25)	*	27	7-15	.467	0-0	.000	5-6	.833	0-6-6	6.1	4	1	0	1	1	19
Nex Mexico (2-28)	*	10	2-5	.400	0-0	.000	0-0	.000	0-0-0	5.9	5	0	2	0	0	4
at San Diego State (3-4)	*	23	4-10	.400	0-0	.000	0-0	.000	2-2-4	5.9	2	0	0	0	1	8
vs. Air Force (3-11)	*	28	4-5	.800	0-0	.000	2-3	.667	1-2-3	5.8	3	1	3	0	0	10
Totals	30		121-242		0-2	.000	63-92	.685	48-125-173		85	17	72	19	18	305



OGIDE'S CAREER STATISTICS AT CSU

					TOTAL			3-PTS					F	REBOL	JNDS								
Year	GP-GS	Min	Avg	FG	FGA	Pct	3FG	FGA	Pct	FT	FTA	Pct	Off	Def	Tot	Avg	PF-FO	Α	TO	Blk	Stl	Pts	Avg
2008-09	30-30	753	25.1	121	242	.500	0	2	.000	63	92	.685	48	125	173	5.8	85-4	17	72	19	18	305	10.2
TOTAL	30-30	753	25.1	121	242	.500	0	2	.000	63	92	.685	48	125	173	5.8	85-4	17	72	19	18	305	10.2



PERRY'S GAME-BY-GAME STATISTICS

2008-09 (JUNIOR)	AIV		<i>)</i>	<i>AI</i> (1	VIL	017	1110	,,,,	<i>,</i>							_
Opponent (Date)	Start	Min	Fg-Fa	Pct.	3g-3a	Pct.	Ft-Fta	Pct.	OR-DR-T	Avg	PF	A	TO	Blk	Stl	Pts
Montana (11-14)	*	19	3-9	.333	0-2	.000	1-2	.500	3-1-4	4.0	1	2	0	0	2	7
Northern Colorado (11-18)	*	26	3-10	.300	0-2	.000	3-4	.750	2-4-6	5.0	3	2	2	0	3	9
Minnesota (11-22)	*	16	1-6	.167	1-3	.333	1-2	.500	2-2-4	4.7	3	2	3	0	1	4
Saint Martin's (11-24)	*	28	1-7	.143	1-2	.500	0-0	.000	2-4-6	5.0	2	4	1	0	0	3
New Orleans (11-26)	*	11	0-1	.000	0-1	.000	0-0	.000	1-2-3	4.6	2	3	1	1	1	0
at San Francisco (11-29)	DNP															
Nevada (12-2)	DNP															
at Boise State (12-6)	DNP															
at Colorado (12-10)		13	2-5	.400	1-1	1.000	3-4	.750	1-3-4	4.5	2	0	0	0	0	8
Stanford (12-14)		8	0-1	.000	0-1	.000	0-0	.000	0-1-1	4.0	2	0	1	0	0	0
at Denver (12-20		5	0-1	.000	0-0	.000	0-0	.000	0-0-0	3.5	2	0	0	0	0	0
at Hawai`i (12-27)		0+	0-0	.000	0-0	.000	0-0	.000	0-0-0	3.1	0	0	0	0	0	0
vs. Vermont (12-29)	DNP															
vs. Buffalo (12-30)	DNP															
at TCU (1-3)		10	0-3	.000	0-1	.000	0-0	.000	0-0-0	2.8	2	1	0	0	0	0
BYU (1-10)		3	0-2	.000	0-1	.000	0-0	.000	2-2-4	2.9	0	1	0	0	1	0
UNLV (1-14)		16	2-6	.333	0-2	.000	0-0	.000	2-5-7	3.3	3	2	2	0	2	4
at Utah (1-17)		21	4-10	.400	4-6	.667	3-4	.750	1-7-8	3.6	3	2	1	0	0	15
Air Force (1-20)	DNP															
at Wyoming (1-24)	DNP															
at New Mexico (1-28)	DNP															
San Diego State (1-31)		16	3-7	.429	2-4	.500	2-2	1.000	2-1-3	3.6	1	3	2	1	0	10
TCU (2-7)		18	5-6	.833	1-1	1.000	0-0	.000	2-5-7	3.8	0	1	0	0	0	11
at BYU (2-11)		22	1-6	.167	1-3	.333	0-0	.000	0-3-3	3.8	2	0	2	0	0	3
at UNLV (2-14)		16	3-6	.500	2-3	.667	2-2	1.000	3-2-5	3.8	4	0	5	0	0	10
Utah (2-18)	*	28	1-4	.250	1-3	.333	0-1	.000	1-3-4	3.8	4	3	2	0	1	3
at Air Force (2-21)	*	18	0-3	.000	0-2	.000	0-1	.000	0-2-2	3.7	2	3	0	2	0	0
Wyoming (2-25)	*	29	3-5	.600	2-4	.500	0-3	.000	3-3-6	3.9	3	3	3	0	2	8
New Mexico (2-28)	*	34	4-8	.500	0-3	.000	5-7	.714	5-5-10	4.1	3	0	1	0	0	13
at San Diego State (3-4)	*	28	1-8	.125	0-2	.000	2-2	1.000	3-3-6	4.2	3	0	2	2	0	4
vs. Air Force (3-11)	*	12	2-3	.667	1-2	.500	0-0	.000	0-5-5	4.3	5	1	2	0	0	5
Totals		11	397	39	117	.333	17	49	.347	22	34	.647	35	63	98	4.3



PERRY'S CAREER STATISTICS AT CSU

ı						TOTAL			3-PTS					ı	REBOL	JNDS								
	Year	GP-GS	Min	Avg	FG	FGA	Pct	3FG	FGA	Pct	FT	FTA	Pct	Off	Def	Tot	Avg	PF-FO	Α	TO	Blk	Stl	Pts	Avg
	2008-09	23-11	397	17.3	39	117	.333	17	49	.347	22	34	.647	35	63	98	4.3	52-1	33	30	6	13	117	5.1
ı	TOTAL	23-11	397	17.3	39	117	.333	17	49	.347	22	34	.647	35	63	98	4.3	52-1	33	30	6	13	117	5.1



IS **Busch**

SENIOR | FORWARD 6-4 | 240 LBS

Mounds View, Minn. (University of Minnesota)

2008-09 (JUNIOR)

Averaged 11.1 minutes in 30 games for Minnesota... Shot .500 from the field (40-of-80) and three-point range (7-of-14)... Scored 3.7 points per contest, including a career-high 13 against Louisville on Dec. 20.

2007-08 (SOPHOMORE)

Made his first of 20 appearances for the Golden Gophers against Army, scoring three points...Scored a season-high six points against Nicholls State on Dec. 28... Made one of the most memorable passes in Gopher history, connecting with Blake Hoffarber on a three-quarter-court pass with 1.5 seconds left on the clock to beat Indiana in the Big Ten tournament quarterfinals...Missed some of season due to bruised thigh.

2006-07 (REDSHIRT)

Redshirted after transferring to Minnesota.

2005-06 (FRESHMAN)

Averaged 14.8 minutes in four games for Cal Poly...Shot 11-of-23 on the year, averaging 6.3 points...Missed majority of season due to foot injury.

HIGH SCHOOL

Received numerous accolades during his senior season (2005), including Minnesota's Mr. Basketball, Gatorade Player of the Year, Star Tribune Metro Player of the Year, Associated Press Player of the Year and St. Paul Pioneer Press Player of the Year...Set Mounds View High School's scoring record with 1,771 career points...During senior season, averaged more than 25 points per game...Recorded 521 rebounds in his three-year career at Mounds View...Was a three-time all-conference selection.

PERSONAL

Graduated from University of Minnesota in 2009... Studying management practice at Colorado State as a graduate student...Born in Minneapolis, Minn., to Ron and Frida Busch...Has two siblings: Tamara (25) and Brianna (17).



JUNIOR | GUARD 6-1 | 175 LBS

CLAYTON, CALIF. (SAN DIEGO MESA COLLEGE)

2008-09 (SOPHOMORE)

Led San Diego Mesa College with 14.7 points per game... Scored a season-high 33 points in one contest... Shot 37 percent (67-of-181) from three point range... Led team with a .792 (95-of-120) free-throw percentage... Recorded 58 assists and 39 steals on the year... Earned all-conference honors.

2007-08 (FRESHMAN)

Averaged 5.2 points per game at Diablo Valley Community College in Pleasant Hill, Calif.

HIGH SCHOOL

At Clayton Valley High School in Concord, Calif., lettered three years... Averaged 16 points and five assists per game during his senior season... Was a two-year captain... Earned team MVP and Most Inspirational honors his senior season... Named to Bay Valley Athletic League first-team... Led the Eagles to a second place finish in the Northern California 3A championship.

PERSONAL

Born in Walnut Creek and raised in Concord, Calif.... One of three children (Danny, 22; Natalia, 20) born to Joe and Treva... His father played basketball at Chico State... Enjoys playing Madden, golf and poker... Majoring in psychology at Colorado State.





2

WES **EIKMEIER**

Sophomore | Guard 6-3 | 175 lbs Fremont, Neb. (Iowa State University)

2008-09 (FRESHMAN)

Averaged 2.9 points as a freshman for Iowa State...Shot 34.5 percent (20-of-58) from three-point range...Scored a career-high 15 points on 5-of-10 shooting from beyond the arc against Loyola Marymount.

HIGH SCHOOL

Was a two-time Nebraska Gatorade Player of the Year (2007, 2008)... Two-time first-team Super State pick by the *Omaha-World Herald* (2007, 2008)... Scored 2,193 points for Archbishop Bergan High School, good for eighth all-time in Nebraska prep history... Averaged 31.1 points, 3.7 rebounds, 3.5 steals and 3.1 assists during his senior season... Led the Knights to an undefeated state championship in 2008... Scored a career-high 59 points in a game against North Bend.

PERSONAL

Born Sept. 23, 1989...Son of Randy and Shelly Eikmeier...Father played collegiate basketball at Midland Lutheran...Born in Omaha, Neb... grew up in Fremont... Former teammate of current Ram player Jesse Carr while growing up in Nebraska...Major at Colorado State is undeclared...Involved with SAAC on campus.



22

DORIAN GREEN

Freshman | Guard 6-2 | 170 lbs Lawrence, Kan. (Lawrence High School)

HIGH SCHOOL

Averaged 22.6 points per game as a senior...Scored in double figures in all 21 regular-season games his senior season, including double figures eight times...Scored a season-high 37 points against Blue Valley...Shot .390 from beyond the arc...Had a 3-to-1 assist-to-turnover ratio... Named 6A first-team all-state...Received all-area Player of the Year honors...As a junior in 2007-08, averaged 16 points and five assists... Led the Lions to a surprising runner-up finish in the Kansas state tournament...Averaged 24 points in three state tournament games.

PERSONAL

Born on Jan. 9, 1991, in Lawrence, Kan. Raised by Darren and Joyce Green and Deena Green...Has two brothers (Justin, Drew), two sisters (Brandi, Jenny) and a half-sister (Jessie)...His father played football at the University of Kansas...In addition to basketball, was a three-year letter winner in baseball...Major at Colorado State is undeclared...Graduated from high school with a 4.0 GPA.





4

PIERCE HORNUNG

Freshman | Forward 6-5 | 200 lbs

ARVADA, COLO. (RALSTON VALLEY HIGH SCHOOL)

HIGH SCHOOL

As a senior, averaged 15.6 points a contest while shooting .794 from the field (127-of-160)... Rated Colorado's No. 1 small forward by Scouts, Inc...In his junior season, averaged 18.6 points, 10.7 rebounds, 4.7 assists and 3.3 steals per game...During his sophomore campaign, scored the game-winning basket in the semifinal contest of the 4A state tournament for Ralston Valley.

PERSONAL

Born to Stan and Jennifer Hornung on April 27, 1991... Born in Long Beach, Calif., and raised in Arvada, Colo...One of four siblings: Brock, 20; Grant, 16; Elizabeth; 14...Father played football at the University of Colorado and Colorado State...Grandfather played collegiate basketball at Marquette...Majoring in business at Colorado State.



GREG **SMITH**


Freshman | Forward 6-6 | 200 lbs Omaha, Neb. (Ralston High School)

HIGH SCHOOL

Led Ralston High School to its first Class B state title in 45 years...Scored 23 points and pulled down 10 rebounds in the championship game...Averaged 18.7 points and nine rebounds his senior year for Ralston...Was a three-time all-league player...Finalist for McDonald's All-American award...Appointed honorary captain for the All-Nebraska first team in 2009... Named Nebraska's "Mr. Basketball," an award given to the best high school basketball player in the state.

PERSONAL

Born and raised in Omaha, Neb., by Gregory and Rosemary Smith...His father played basketball at Bellevue College...Has one sibling: Dwight Smith, 17...Majoring in communications at Colorado State...Ran track and cross country in high school.





Freshman | Center 7-0 | 270 LBS DENVER, COLO. (LUTHERAN HIGH SCHOOL)

HIGH SCHOOL

Played and scored in all 24 games for Lutheran High School in 2009...Averaged 11.7 points per game while shooting .616 from the field...Scored season-high 21 points on two occasions (Jan. 16 against Kent Denver and Feb. 24 against Peak to Peak)...Averaged 11.4 rebounds per contest, pulling down 273 boards as a senior... Collected a double-double in 14 games...Blocked 108 shots, an average of 4.5 per game...On Dec. 19, 2008 against Lutheran-Parker, blocked eight shots...Recorded at least one block in 23 of his 24 games...2008-team first all-league player...Second-team all-league player.

Born in Colorado Springs, Colo...Raised in Denver, Colo. by mother Renee Williams...Majoring in history at Colorado State... Was a two-year letterwinner in football in high school.



2009-10 Roster

Numerical Roster

No.	Name	Pos.	Ht.	Wt.	Yr.	Exp.	Hometown (Last School)
0	Mame Bocar Ba	F	6-9	245	SR	1L	Dakar, Senegal (College of Southern Idaho)
1	Travis Franklin	F	6-7	215	JR	1L	Baton Rouge, La. (Colby Community College)
2	Wes Eikmeier*	G	6-3	170	SO	TR	Fremont, Neb. (Iowa State)
4	Pierce Hornung	F	6-5	200	FR	HS	Arvada, Colo. (Ralston Valley HS)
5	Johnny Del Bene	G	6-1	175	JR	JC	Clayton, Calif. (San Diego Mesa College)
10	Travis Busch**	F	6-4	220	SR	TR	Mounds View, Minn. (University of Minnesota)
11	Jesse Carr	G	6-2	180	SO	1L	Ainsworth, Neb. (Ainsworth HS)
12	Adam Nigon	G	6-3	175	JR	2L	Broomfield, Colo. (Broomfield HS)
13	Andre McFarland	F	6-6	225	JR	2L	Las Vegas, Nev. (Brewster Academy)
15	Mike Annese	G	6-1	155	SR	1L	Littleton, Colo. (Western State)
20	Harvey Perry	G	6-5	205	SR	1L	Las Vegas, Nev. (College of Southern Idaho)
22	Dorian Green	G	6-2	170	FR	HS	Lawrence, Kan. (Lawrence HS)
23	Trevor Williams	С	7-0	270	FR	HS	Denver, Colo. (Lutheran HS)
32	Andy Ogide	F	6-9	245	JR	1L	Marietta, Ga. (Ole Miss)
33	Michael Lebsack	F	6-4	190	SR	1L	Yuma, Colo. (Northwest College)
40	Arin Dunn	G	6-1	185	SR	1L	Broomfield, Colo. (Lamar CC)
44	Greg Smith	F	6-6	200	FR	HS	Omaha, Neb. (Ralston HS)

Alphabetical Roster

No.	Name	Pos.	Ht.	Wt.	Yr.	Exp.	Hometown (Last School)
15	Mike Annese	G	6-1	155	SR	1L	Littleton, Colo. (Western State)
0	Mame Bocar Ba	F	6-9	245	SR	1L	Dakar, Senegal (College of Southern Idaho)
10	Travis Busch**	F	6-4	220	SR	TR	Mounds View, Minn. (University of Minnesota)
11	Jesse Carr	G	6-2	180	SO	1L	Ainsworth, Neb. (Ainsworth HS)
5	Johnny Del Bene	G	6-1	175	JR	JC	Clayton, Calif. (San Diego Mesa College)
40	Arin Dunn	G	6-1	185	SR	1L	Broomfield, Colo. (Lamar CC)
2	Wes Eikmeier*	G	6-3	170	SO	TR	Fremont, Neb. (Iowa State)
1	Travis Franklin	F	6-7	215	JR	1L	Baton Rouge, La. (Colby Community College)
22	Dorian Green	G	6-2	170	FR	HS	Lawrence, Kan. (Lawrence HS)
4	Pierce Hornung	F	6-5	200	FR	HS	Arvada, Colo. (Ralston Valley HS)
33	Michael Lebsack	F	6-4	190	SR	1L	Yuma, Colo. (Northwest College)
13	Andre McFarland	F	6-6	225	JR	2L	Las Vegas, Nev. (Brewster Academy)
12	Adam Nigon	G	6-3	175	JR	2L	Broomfield, Colo. (Broomfield HS)
32	Andy Ogide	F	6-9	245	JR	1L	Marietta, Ga. (Ole Miss)
20	Harvey Perry	G	6-5	205	SR	1L	Las Vegas, Nev. (College of Southern Idaho)
44	Greg Smith	F	6-6	200	FR	HS	Omaha, Neb. (Ralston HS)
23	Trevor Williams	С	7-0	270	FR	HS	Denver, Colo. (Lutheran HS)

Head Coach: Tim Miles, Third Year (Univ. of Mary, '89)

Assistant Coaches: Niko Medved, Third Year; Craig Smith, Third Year; DeMarlo Slocum, Third Year

Director of Basketball Operations: Randy Baruth, First Year

Video Coordinator: Joe Kittell, First Year

Roster Breakdown By Class	
Senior (6):	Mika Annasa
	Harvey relly
Junior (5):	Johnny Del Bene
	_
	, ,
Sophomore (2):	Jesse Carr
	Wes Eikmeier*
Freshmen (4):	Dorian Green
	Pierce Hornung
	Greg Smith
	Trevor Williams
By Position	
Guard (8):	Mike Annese
	Jesse Carr
	Johnny Del Bene
	Arin Dunn
	Wes Eikmeier*
	Dorian Green
	Adam Nigon
	Harvey Perry
Forward (8):	
	•
	Greg Smith
Center (1):	Trevor Williams
Pv State/Country	
By State/Country California (1):	Johnny Del Rene
Cambina (1)	Johnny Dei Dene
Colorado (6):	Mike Annese
	Adam Nigon
	Trevor Williams
Georgia (1):	Andy Ogide
Kansas (1):	Dorian Green
. ,	
Louisiana (1):	Iravis Franklin
Minnesota (1):	Travis Busch**
Nebraska (3):	Jesse Carr
Nobiaska (0).	
	arey omini
Nevada (2):	Andre McEarland
Nevaua (2).	
	Harvey Perry
Senegal (1):	Mame Bocar Ba
Jonogui (1)	

^{* -} Will sit out 2009-10 season per NCAA transfer rules ** - Granted NCAA waiver, eligible for 2009-10 season



2009-10 Outlook62-63 2009-10 Season Preview
64-74 Opponent Information

Season Outlook





en's basketball Head Coach Tim Miles didn't need to create a theme for this year's team. He insists that his team creates its own message and identity.

Now two full seasons into his tenure at Colorado State, Miles has built a foundation on which he feels comfortable building.

"I think we finally have an idea of who we are," the third-year coach said. "Last year there was so much transition; our roster was so fluid that it was difficult to know what you were going to get night in and night out. I believe we now know who we are this year and I'm excited about that."

Despite the loss of two of last year's top scorers, Miles said the stability that this year's squad has could be even more beneficial.

"Having a star player can be good or bad for a team," Miles said. "If one guy takes over, the other team starts expecting it. I think our balance will be better and that'll be good for us."

The Rams will bring six seniors to the court in 2010, but the leader remains uncertain.

Of the seniors, Harvey Perry had the best season in 2009. In his debut year with the Rams, the 6-5 guard averaged 5.1 points a contest. It was in the second half of the season, however, when

Perry began to truly shine, scoring in 11 of his final 12 games. During that stretch, Perry scored in double figures five times, including a career-high 15 at Utah. While good with the ball, Perry was solid on both ends of the court, playing good defense and pulling down 4.3 rebounds a game.

"Last year, the games that Harvey played really well in, the team played really well," Miles said. "Essentially what I'm saying is the Rams go as Harvey Perry goes. I'm not trying to put a burden on Harvey, but Harvey needs to have a big year if we're going to have a big year."

Mame Bocar Ba, who, like Perry, joined the Rams from the College of Southern Idaho in 2008, will also be in his final year with the Rams.

In 2009, Ba scored in 16 of his 22 games played. The bigger factor for the 6-9 forward, however, was his ability to secure the basketball. Ba posted 2.5 rebounds a game, while recording 4.25 over the final four regular season games.

Rounding out the senior class are Arin Dunn and Michael Lebsack, who both received playing time in 2009 after beginning the year on the scout team, and Mike Annese, who saw limited action.

Dunn was the biggest surprise, catching Miles' attention in practice. By midseason, Miles was impressed enough to move him from a walk-on member of the practice team to a regular in the rotation. The junior-college transfer from Lamar Community

Mame Bocar Ba



College averaged nearly 15 minutes in 14 appearances. Dunn shot .423 from the floor and led all Rams players hitting 60 percent (9-of-15) from beyond the arc.

But the senior class might not be the primary source of production for Miles.

Led by Andy Ogide and Andre McFarland, five players make up the strong junior class. Also featured is Adam Nigon (27 steals), Travis Franklin (6.5 points per game) and newcomer Johnny Del Rene

"That sophomore class was our strongest element, last year," Miles said. "Now they're juniors and we expect more out of them. That may be where we get the most leadership from."

McFarland started and scored in all 31 games for the Rams in 2009, including scoring double figures 11 times. He averaged 8.4 points a contest, good for fifth in the MWC among sophomores, while shooting .423 from beyond the arc, leading the team with an .809 free-throw percentage and ranking second with 126 rebounds.

While McFarland has the experience, it's Ogide who Miles believes may be the biggest asset to the Colorado State program.

"Andy Ogide has a chance to be a first-team all-league player in the Mountain West," said Miles. "If he shows the consistency and the tenacity, he could be very good for us."

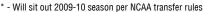




Season Outlook

Returning/Lost Breakdown Starters Returning (3)

Starters Returning (3)							
No.	Name	Pos.	Ht.	Wt.	Yr.	Exp.	2008-09 Statistics
11	Jesse Carr	G	6-2	180	S0	1L	8.8 ppg, 1.9 rpg, 2.5 apg, 0.1 bpg
13	Andre McFarland	F	6-6	225	JR	2L	8.4 ppg, 4.1 rpg, 1.0 apg, 0.3 bpg
32	Andy Ogide	F	6-9	245	JR	1L	10.2 ppg, 5.8 rpg, 0.6 apg, 0.6 bpg
Othe	r Letterwinners	Returni	na (7)				
No.	Name	Pos	Ht.	Wt.	Yr.	Exp.	2008-09 Statistics
0	Mame Bocar Ba	F	6-9	245	SR	1L	2.0 ppg, 2.5 rpg, 0.2 apg, 0.2 bpg
1	Travis Franklin	F	6-7	215	JR	1L	6.5 ppg, 3.6 rpg, 0.6 apg, 0.3 bpg
12	Adam Nigon	G	6-3	175	JR	2L	2.6 ppg, 1.4 rpg, 0.8 apg, 0.1 bpg
15	Mike Annese	Ğ	6-1	155	SR	1L	0.8 ppg, 0.0 rpg, 0.2 apg, 0.0 bpg
20	Harvey Perry	G	6-5	205	SR	1L	5.1 ppg, 4.3 rpg, 1.4 apg, 0.3 bpg
33	Michael Lebsack	F	6-4	190	SR	1L	0.0 ppg, 0.5 ppg, 0.0 apg, 0.0 bpg
40	Arin Dunn	G	6-1	185	SR	1L	2.9 ppg, 1.4 rpg, 0.7 apg, 0.0 bpg
40	Allii Dullii	u	0 1	100	OIT	16	2.3 ppg, 1.4 1pg, 0.7 apg, 0.0 bpg
Ctort	ara Last (2)						
	ers Lost (2)	D		1444	V	F	0000 00 04-41-41
No.	Name	Pos	Ht.	Wt.	Yr.	Exp.	2008-09 Statistics
4	Marcus Walker	G	6-0	175	SR	2L	17.1 ppg, 2.6 rpg, 2.1 apg, 0.04 bpg
43	Willis Gardner	G	6-1	182	SR	2L	9.6 ppg, 2.5 rpg, 2.1 apg, 0.3 bpg
	r Letterwinners I						
No.	Name	Pos	Ht.	Wt.	Yr.	Exp.	2008-09 Statistics
3	Flynn Clayman	F	6-9	205	JR	2L	0.0 ppg, 0.3 rpg, 0.0 apg, 0.0 bpg
54	Dan Vandervieren	С	6-10	260	JR	1L	6.2 ppg, 3.9 rpg, 0.5 apg, 0.6 bpg
New	comers (7)						
No.	Name	Pos	Ht.	Wt.	Yr.	Exp.	Hometown (Last School)
2	Wes Eikmeier*	G	6-3	170	SO	TŘ	Fremont, Neb. (Iowa State)
4	Pierce Hornung	F	6-5	200	FR	HS	Arvada, Colo. (Ralston Valley HS)
5	Johnny Del Bene	G	6-1	175	JR	JC	Clayton, Calif. (San Diego Mesa College)
10	Travis Busch**	F	6-4	220	SR	TR	Mounds View, Minn. (University of Minnesota)
22	Dorian Green	G	6-2	170	FR	HS	Lawrence, Kan. (Lawrence HS)
23	Trevor Williams	Č	7-0	270	FR	HS	Denver, Colo. (Lutheran HS)
44	Greg Smith	ř	6-6	200	FR	HS	Omaha, Neb. (Ralston HS)



^{** -} Granted NCAA waiver, eligible for 2009-10 season

In his sophomore season, Ogide averaged 10.2 points a game while converting 50 percent of his shot attempts. He led the team in rebounds (5.8 per game), blocked shots (19 total) and double-doubles (4).

Jesse Carr is the lone eligible sophomore on the Colorado State roster, but his stats from his rookie season were good enough for more than one player.

The Nebraska native etched himself into the Rams record books for fourth place all-time among freshmen with 8.8 points per game. His team-leading 63 assists also ranks fourth for freshmen. Carr shot .443 from the field and .344 from beyond the arc and averaged 26.6 minutes a contest before missing the final six games of the season due to a strained groin. That, in addition to a hip injury, has kept Carr off the court during the entire offseason. His status for 2010 is uncertain, but Miles remains optimistic.

Miles' vision is set on now, but he also is planning for the future. In what he calls his first true test in terms of recruiting, he brought in several players that could build the future of the program.

"I'm excited to get to know these guys and invest time in them," Miles said. "I'm excited about that incoming class and their future development."

From out of state, the Rams picked up Kansas' Dorian Green (22.6 points per game, scored in double figures in all regular-season games, 3-to-1 assist-to-turnover ratio) and Mr. Nebraska, Greg Smith (18.7 points and nine rebounds per game, All-Nebraska first-team captain).

Inside Colorado borders, Ralston Valley's Pierce Hornung (forward) and Lutheran's Trevor Williams (7-foot center) will appear in green and gold.

Said Miles, "every good team has a Pierce."

Also signed was Travis Busch, a transfer from the University of Minnesota who has one year of eligibility remaining, and Iowa State transfer Wes Eikmeier, who will sit out this season due to NCAA regulations, but has three years of eligibility remaining.

Last season saw signs of improvement from Miles' first season, including the program's first road win in nearly two years, a regular season-sweep over Air Force and Miles' first regular-season conference win, a 71-69 triumph over UNLV, snapping an 11-game losing streak against the Rebels dating back to 2004.

"I thought we showed a little progress last year," Miles said. "We won four league games and essentially gave away three others. It's frustrating, but I think sometimes you have to go through those difficult moments in order to move forward. I would expect another jump forward this year. Ultimately, our goal is to raise the bar."

The four-win improvement was the biggest jump since the 1994-95 to 1995-96 seasons.

As Miles stated, the MWC is a tough conference, which saw six of the Rams' eight conference opponents play in the postseason last year.


During the 2009-10 season, the Rams will host Montana, San Francisco, Yale and Mayville State, where Miles and assistant coach Craig Smith began their coaching careers, in addition to intrastate rivals Colorado and Denver.

Also on the slate is a November trip to Terre Haute, Ind., to take on the Indiana State Sycamores, a home matchup against Northern Arizona and a road trip out west to face the UCLA Bruins and former WAC rival Fresno State.


The Basketball Travelers Tip-off Tournament in Eugene, Ore., will give the Rams a chance to go head-to-head with UC Davis, Winston-Salem State and Pac-10 powerhouse Oregon. After playing in the championship game of the Rainbow Classic last season, the Rams are 7-1 in midseason tournaments since the 2006-07 season.

"I think fans have a lot to look forward to," Miles said. "I believe they will be able to see an improved product on the floor and that should get them excited about Colorado State basketball.

"The foundation is laid, now it's time to build off of it."









UC Davis **Aggies**

Friday, Nov. 13, 2009 | 6 p.m. MT Eugene, Ore. | McArthur Court (9,087) Television: None

Quick Facts
Location
Founded1908
Enrollment
Nickname Aggies
ColorsYale Blue and Gold
Arena (Capacity) The Pavillion (7,600)
Conference Big West
Chancellor
Director of Athletics Greg Warzecka
Head Coach
Gary Stewart Seventh Year (La Verne, '84)
Record at UC Davis64-110 (Six Seasons)
Career Record206-229 (16 Seasons)
Assistant Coaches
Kevin NosekEighth Year
John LamannaThird Year
Brandon LairdFirst Year
2008-09 Overall Record13-19
2008-09 Conference Record (Finish)7-9 (T-7th)
PostseasonN/A
Final AP/USA Today RankingNR/NR
Letterwinners R/L6/7
Series vs. Colorado State0-0
Media Relations Contact John McMahon
E-mailjmcmahon@ucdavis.edu
Office Phone530/752-2663
Fax530/754-5674
Websitewww.UCDavisAggies.com



Gary Stewart Head Coach

Joe Harden Junior | Guard

UC Davis Roster					
No.	Name	Pos.	Yr.	Ht.	Wt.
1	Todd Lowenthal	G	JR	6-3	190
5	Ryan Silva	G	JR	5-10	160
10	Adam Malik	G	S0	6-8	200
11	Mark Payne	G	JR	6-8	205
13	Julian Welch	G	RS-FR	6-3	200
21	Eddie Miller	G	JR	6-5	205
22	Joe Harden	G	JR	6-8	210
24	Ryan Howley	G	RS-FR	6-5	190
30	Jelani Floyd	G/F	S0	6-9	230
32	Ryan Sypkens	G	FR	6-4	180
33	Jacob Ranger	G	RS-FR	6-5	215

2009-10 Schedule

Nov. 4	CAL STATE EAST BAY (exh
Nov. 13	vs. Colorado State %
Nov. 14	at Oregon %
Nov. 15	vs. Winston-Salem State%
Nov. 18	UC SANTA CRUZ
Nov. 24	NORTH DAKOTA STATE
Nov. 28	at Ball State
Dec. 2	SACRAMENTO STATE
Dec. 5	SEATTLE
Dec. 13	at Stanford
Dec. 17	at Fresno State
Dec. 22	at Air Force
Dec. 30	WHITTIER
Jan. 2	CAL STATE FULLERTON *
Jan. 4	CAL STATE NORTHRIDGE
Jan. 7	at UC Santa Barbara *
Jan. 9	at Cal Poly *
Jan. 14	UC IRVINE *
Jan. 23	at Pacific *
Jan. 28	at UC Riverside *
Jan. 30	at Long Beach State *
Feb. 4	CAL POLY *
Feb. 6	UC SANTA BARBARA *
Feb. 10	PACIFIC *
Feb. 13	at UC Irvine *
Feb. 16	at Seattle
Feb. 20	at TBA!
	LONG BEACH STATE *
Feb. 28	UC RIVERSIDE *
March 4	at Cal State Northridge *
March 6	at Cal State Fullerton *
March 10-13	Big West Tournament

Home games in CAPS

% - Basketball Travelers Tip-Off (Eugene, Ore.)

! - ESPNU BracketBusters

* Big West game



Winston-Salem State Rams

Saturday, Nov. 14, 2009 | TBA Eugene, Ore. | McArthur Court (9,087) Television: None

.. Winston-Salem, N.C.

Quick Facts

Location.

Founded	1892
Enrollment	6,442
Nickname	Rams
Colors	
Arena (Capacity)	C.E. Gaines Center
Conference	
ChancellorDr.	Donald Julian Reaves
Director of Athletics	Tonia Walker
Head Coach	
Bobby Collins Third Year (E	astern Kentucky, '91)
Record at WSSU	17-42 (Two Seasons)
Career Record82	2-99 (Seven Seasons)
Assistant Coaches	
Ken Spencer	Third Year
Murray Garvin	First Year
Tim Wells	
2008-09 Overall Record	8-22
2008-09 Conference Record	N/A
Postseason	N/A
Final AP/USA Today Ranking	NR/NR
Letterwinners R/L	9/5
Series vs. Colorado State	0-0
Media Relations Contact	Chris Zona
E-mail	zonac@wssu.edu
Office Phone	336/750-2143
Websitew	ww.WSSURams.com



Head Coach



Brian Fisher Senior | Guard

Winston-Salem State Roster

AA 1119	iuii-saiciii siaic nusici				
No.	Name	Pos.	Yr.	Ht.	Wt.
1	Lamar Monger	G	S0	6-0	185
2	Marcus Wells	G	FR	6-1	175
3	Brian Fisher	G	SR	6-2	178
4	Diontae Gibson	G	SR	6-2	180
1 2 3 4 5 11	Shelton Carter	F	RS-JR	6-5	185
	Andrew Jackson	G	JR	6-2	180
12	Tate Kennings	G	FR	5-10	185
13	Ricky Bolton	G	JR	5-10	165
20	Stephon Platt	F	RS-FR	6-8	235
21	Domin Alston	G	JR	6-2	190
23	Michael Bonner	G	S0	6-5	230
24	Paul Davis	F	JR	6-9	195
32	Brandon Hobbs	G	RS-SR	6-1	165
20 21 23 24 32 34 35	Harvey Green	F	RS-FR	6-5	230
35	Sam Johnson	C F	FR	6-8	210
42	McIntoche Alcius	F	JR	6-6	230
44	Corey Morris	С	JR	6-10	255
50	Ignas Palaima	С	FR	6-11	230
	•				

2009-10 Schedule

NOV. 13	at Oregon Eugene, Ore.
Nov. 14	vs. UC-Davis Eugene, Ore.
Nov. 15	vs. Colorado State
Nov. 20	ATLANTA CHRISTIAN
Nov. 24	WAKE FOREST
Nov. 30	MILLIGAN COLLEGE
Dec. 5	SOUTH CAROLINA STATE *
Dec. 8	At Charlotte
Dec. 19	FERRUM
Dec. 2	At Maryland
Dec. 29	At Georgia Tech
Jan. 4	COLUMBIA UNION
Jan. 9	At Delaware State *
Jan. 11	At Maryland Eastern Shore *
Jan. 16	MORGAN STATE *
Jan. 18	COPPIN STATE *
Jan. 23	NORFOLK STATE *
Jan. 25	NORTH CAROLINA A&T *
Jan. 30	At Florida A&M *
Feb. 1	At Bethune Cookman *
Feb. 6	HOWARD *
Feb. 8	HAMPTON *
Feb. 13	At Morgan State *
Feb. 15	At Coppin State *
Feb. 20	At Norfolk State *
Feb. 22	At North Carolina A&T *
Feb. 27	FLORIDA A&M *
March 1	BETHUNE COOKMAN *
March 4	At South Carolina State *
March13	NORTH CAROLINA CENTRAL

Home contests in CAPS

% - Basketball Travelers Tip-Off (Eugene, Ore.)

* MEAC game



Oregon **Ducks**

Sunday, Nov. 15, 2009 | 4:30 p.m. MT Eugene, Ore. | McArthur Court (9,087) Television: None

Quick Facts

QUICK I acts	
Location	Eugene, Ore.
Founded	1876
Enrollment	20,033
Nickname	Ducks
ColorsThunder Green	and Lightning Yellow
Arena (Capacity)M	cArthur Court (9,087)
Conference	
President	Richard Lariviere
Director of Athletics	Mike Bellotti
Head Coach	
Ernie Kent13	3th Year (Oregon, '77)
Record at UO2	219-157 (12 Seasons)
Career Record	309-237 (18 Seasons)
Assistant Coaches	
Mike Dunlap	First Year
Kenny Payne	Sixth Year
Yasir Rosemond	
2008-09 Overall Record	8-23
2008-09 Conference Record (Fi	inish)2-16 (10th)
Postseason	N/A
Final AP/USA Today Ranking	NR/NR
Letterwinners R/L	N/A
Series vs. Colorado State	6-1
Media Relations Contact	Chris Geraghty
E-mail	. chrisg@uoregon.edu
Office Phone	541/346-7332
Fax	541/346-5449
Website	www.GoDucks.com



Ernie Kent Head Coach

Tajuan Porter Senior | Guard

Oregon Roster					
No.	Name	Pos.	Yr.	Ht.	Wt.
1	Nicholas Fearn	G	S0	6-1	175
3	Garrett Sim	G	S0	6-1	175
11	Malcolm Armstead	G	S0	5-10	185
12	Tajuan Porter	G	SR	5-6	150
14	Matt Humphrey	G/F	S0	6-5	185
15	John Elorriaga	G	S0	6-2	170
21	Jamil Wilson	G/F	FR	6-7	190
22	Drew Wiley	F	S0	6-7	200
23	Jeremy Jacob	F	S0	6-7	220
24	LeKendric Longmire	G/F	JR	6-5	200
25	E.J. Singler	F	FR	6-6	210
32	Teondre Williams	G	S0	6-4	210
33	Michael Dunigan	С	S0	6-10	255
34	Joevan Catron	F	SR	6-6	235

F/C

S0

6-8

260

2009-10 Schedule

2003-10 36116	uuic		
Nov. 13	WINSTON-SALEM STATE %		
Nov. 14	UC DAVIS %		
Nov. 15	COLORADO STATE %		
Nov. 21	At Portland		
Nov. 23	MONTANA		
Nov. 28	MONTANA STATE		
Dec. 5	At Missouri		
Dec. 12	SAINT MARY'S		
Dec. 16	MISSISSIPPI VALLEY STATE		
Dec. 19	OAKLAND		
Dec. 22	IDAHO STATE		
Dec. 28	ARKANSAS-PINE BLUFF		
Dec. 31	At Washington State *		
Jan. 2	At Washington *		
Jan. 10	OREGON STATE *		
Jan. 14	ARIZONA STATE *		
Jan. 16	ARIZONA *		
Jan. 21	At California *		
Jan. 23	At Stanford *		
Jan. 28	UCLA *		
Jan. 30	USC *		
Feb. 6	At Oregon State *		
Feb. 11	At Arizona *		
Feb. 13	At Arizona State *		
Feb. 18	STANFORD		
Feb. 20	CALIFORNIA *		
Feb. 25	At USC *		
Feb. 27	At UCLA *		
March 4	WASHINGTON *		
March 6	WASHINGTON STATE *		
March 10-13	Pac-10 Conference Tourna-		
ment			
Home games in CARS			

Home games in CAPS % - Basketball Travelers Tip-Off * Pac-10 game



Indiana State Sycamores

Terre Haute Ind

Friday, Nov. 20, 2009 | 5 p.m. MT Terre Haute, Ind. | Hulman Center (10,200) Television: None

Quick Facts

Location

LUCATION	ierre naute, iliu.
Founded	1865
Enrollment	10,679
Nickname	
Colors	Royal Blue and White
Arena (Capacity)	Hulman Center (10,200)
Conference	Missouri Valley
President	Dr. Daniel J. Bradley
Director of Athletics	Ron Prettyman
Head Coach	-
Kevin McKennaTh	ird Year (Creighton, '93)
Record at ISU	26-37 (Two Seasons)
Career Record	115-70 (Five Seasons)
Assistant Coaches	
Greg Lansing	Eighth Year
Lou Gudino	Third Year
Deryl Cunningham	Second Year
2008-09 Overall Record	11-21
2008-09 Conference Record	(Finish)7-11 (T-8th)
Postseason	
Final AP/USA Today Ranking	NR/NR
Letterwinners R/L	8/4
Series vs. Colorado State	
Media Relations Contact	Ace Hunt
E-mail	ace.hunt@indstate.edu
Office Phone	812/237-4161
Fax	812/237-4913
Website	



Josh Crittle

Kevin McKenna Head Coach

Harry Marshall Senior | Guard

Indiana State Roster

No.	Name	Pos.	Yr.	Ht.	Wt.
0	Brant Leitnaker	С	JR	6-10	235
1	Koang Doluony	F	RS-FR	6-7	190
2	Lucas Eitel	G	FR	6-4	175
3 5	Rashad Reed	G	SR	6-1	200
5	Josh Crawford	С	SR	6-11	220
10	Logan Eitel	G	FR	6-4	185
13	Jake Odum	G	FR	6-4	170
20	Dwayne Lathan	G	S0	6-3	190
21	Isiah Martin	F/C	JR	6-8	210
23	Harry Marshall	G	SR	6-0	190
24	Jordan Printy	G	S0	6-4	180
31	RJ Mahurin *	F	FR	6-8	210
32	Aaron Carter	G	JR	6-4	195
34	Carl Richard	G/F	S0	6-5	200
44	Jake Kelly	G	JR	6-6	185

2009-10 Schedule Nov. 3 Nov. 7 ROSE HULMAN (exh.) INDIANAPOLIS (exh.)

Nov. 13	NEBRASKA-KEARNEY
Nov. 16	vs. Louisiana State %
Nov. 17	vs. Western Kentucky/Milwau-
kee %	•
Nov. 20	COLORADO STATE
Nov. 23	TBD %
Nov. 24	TBD %
Nov. 25	TBD %
Nov. 27	TBD %
Nov. 29	At Arkansas State
Dec. 9	BALL STATE
Dec. 13	ORAL ROBERTS
Dec. 19	At Toledo
Dec. 23	IUPUI
Dec. 29	At Southern Illinois *
	CREIGHTON *
Jan. 3	At Drake *
Jan. 6	At Bradley *
Jan. 10	EVANSVILLE *
	WICHITA STATE *
	At Northern Iowa *
Jan. 19	At Missouri State *
	NORTHERN IOWA *
Jan. 26	SOUTHERN ILLINOIS *
Jan. 31	At Evansville *
Feb. 3	ILLINOIS STATE *
Feb. 6	At Wichita State *
Feb. 9	At Creighton *
Feb. 13	DRAKE *
Feb. 16	BRADLEY *
Feb. 24	At Illinois State *
Feb. 27	MISSOURI STATE *
March 4-7	Missouri Valley Conference
Tournament	

% - Dick's Sporting Goods NIT Season Tip-Off
* Missouri Valley game



Mayville State Comets

Tuesday, Nov. 24, 2009 | 7 p.m. MT Fort Collins, Colo. | Moby Arena (8,745) Television: None



Justin Johnson Head Coach

Mayville State Roster

,			
Name Ross Aman	Pos. F	Yr. JR	Ht. 6-5
Andrew Anderson	F	FR	6-5
Jarvis Bearstail	Ġ	SR	5-8
Micah Berge	Ğ	ŠŘ	5-8
Marcus Carson	Ğ	SR	6-5
Cody Coauette	Ğ	FR	6-3
Anton Coleman	Ğ	SR	6-4
Dalonte Gibson	Ğ	JR	6-0
Christian Harris	G	JR	6-0
Dominic Kringlen	Č	JR	6-7
Alfonzo McNeal	F	SR	6-6
Jay Mercer	G	JR	6-3
Davon Miller	G	SR	6-3
Valentin Sanchez	G	FR	6-0
Brad Sand	F/C	JR	6-5
David Slezak	G/F	JR	6-7
Jordan Solie	G	FR	6-4
Vince Webb	F/C	JR	6-5
Alex Wolf	C	FR	6-5

2009-10 Schedule

Oct. 23	CANADIAN MENNONITE
Oct. 24	CANADIAN MENNONITE
Oct. 31	SIOUX FALLS
Nov. 2	BRIAR CLIFF
Nov. 6	vs. Upper Missouri Valley %
Nov. 7	vs. Sioux Falls
Nov. 16	At South Dakota State (exh.)
Nov. 19	MINNESOTA-MORRIS
Nov. 20	At South Dakota (exh.)
Nov. 24	At Colorado State (exh.)
Nov. 28	At Minnesota State-Moorhead
Dec. 1	At Minnesota-Morris
Dec. 5	At Dakota State
Dec. 8	At North Dakota (exh.)
Dec. 18	At Minnesota-Crookston
Dec. 29	vs. Briar Cliff \$
Dec. 30	vs. Morningside College
Jan. 5	TRINITY BIBLE COLLEGE
Jan. 8	DICKINSON STATE
Jan. 9	MINOT STATE
Jan. 15	At Black Hills State
Jan. 16	At South Dakota Tech
Jan. 22	VALLEY CITY STATE
Jan. 23	JAMESTOWN COLLEGE
Jan. 28	DAKOTA STATE
Feb. 5	At Minot State
Feb. 6	At Dickinson State
Feb. 12	SOUTH DAKOTA TECH
Feb. 13	BLACK HILLS STATE
Feb. 19	At Jamestown College
Feb. 20	At Valley City State
Feb. 24-March 2	Dakota Athletic Conf. Tournament

Home games in CAPS % - Sioux Falls Classic \$ - Briar Cliff Classic

San Francisco **Dons**

Sunday, Nov. 29, 2009 | 2 p.m. MT Fort Collins, Colo. | Moby Arena (8,745) Television: None

Quick Facts

Location	San Francisco, Calif.
Founded	1855
Enrollment	8,000
Nickname	Dons
Colors	Green and Gold
Arena (Capacity) . War Memorial	Gymnasium (4,500)
Conference	West Coast
President	Fr. Stephen J. Privett
Director of Athletics	Debra Gore-Mann
Head Coach	
Rex Walters Secor	nd Year (Kansas, '93)
Record at USF	11-19 (One Season)
Career Record42	2-52 (Three Seasons)
Assistant Coaches	
Jeff Linder	Second Year
Danny Yoshikawa	Second Year
Calvin Byrd	Second Year
2008-09 Overall Record	11-19
2008-09 Conference Record (Fin	nish)3-11 (7th)
Postseason	N/A
Final AP/USA Today Ranking	NR/NR
Letterwinners R/L	6/5
Series vs. Colorado State	3-0
Media Relations Contact	Ryan McCrary
E-mail	
Office Phone	650/422-6162
Fax	650/422-2929
Website	.www.USFDons.com





No	Nomo	
San	Francisco	Roster
Head	Coach	
110/1	vaitoro	

No.	Name	Pos.	Yr.	Ht.	Wt.
1	Kwame Vaughn	G	S0	6-3	195
2	Blake Wallace	F	SR	6-6	220
3	Dominique O'Connor	G	FR	5-11	165
5	Michael Willliams	G	FR	6-0	170
11	Dontae Bryant	G	SR	6-2	175
12	Tomas Bruha	С	FR	7-0	225
13	Rashad Green	G	S0	6-4	195
20	Peter Smith	G	S0	5-11	155
21	Moustapha Diarra	С	JR	6-10	235
22	Perris Blackwell	F	FR	6-8	240
31	Nikola Stojiljkovic	F	FR	6-8	210
32	Angelo Caloiaro	F	S0	6-7	225
33	Dior Lowhorn	F	SR	6-7	230

Dior Lowhorn Senior | Forward

2009-10 Schedule

Nov. 7	CAL ST. MONTEREY BAY (exh.)
Nov. 13	CAL POLY
Nov. 16	DOMINICAN (CALIF.)
Nov. 20	At Arizona State
Nov. 23	At UCSB
Nov. 25	MONTANA STATE
Nov. 29	At Colorado State
Dec. 1	At Colorado
Dec. 5	At Brigham Young
Dec. 8	SAN JOSE STATE
Dec. 12	At Loyola - Chicago
Dec. 19	vs. South Florida %
Dec. 20	vs. Southern Illinois %
Dec. 23	CAL STATE BAKERSFIELD
Dec. 27	At Washington
Jan. 2	HOLY NAMES
Jan. 8	SAINT MARY'S
Jan. 10	SAN DIEGO
Jan. 14	At Loyola Marymount
Jan. 16	At Pepperdine
Jan. 23	SANTA CLARA
Jan. 28	PORTLAND
Jan. 30	GONZAGA
Feb. 4	At San Diego
Feb. 6	At Saint Mary's
Feb. 11	PEPPERDINE
Feb. 13	LOYOLA MARYMOUNT
Feb. 20	At Santa Clara
Feb. 25	At Portland
Feb. 27	At Gonzaga
March 5-8	West Coast Conf. Tournament

Home games in CAPS

% - Las Vegas Holiday Hoops Classic



Northern Colorado Bears

Tuesday, Dec. 1, 2009 | 7 p.m. MT Greeley, Colo. | Butler-Hancock Sports Pavilion (9,087) Television: None

	Fa	

QUICK I acts	
Location	Greeley, Colo.
Founded	1889
Enrollment	12,148
Nickname	Bears
Colors	Blue and Gold
Arena (Capacity) Butler-Hand	ock Sports Pavilion
(9,087)	
Conference	Big Sky
President	Kay Norton
Director of Athletics	Jay S. Hinrichs
Head Coach	
Tad BoyleFourth	Year (Kansas, '85)
Record at UNC31-	58 (Three Seasons)
Career Record31-	58 (Three Seasons)
Assistant Coaches	
B.J. Hill	Fourth Year
Shawn Ellis	Fourth Year
Terry Anderson	Second Year
2008-09 Overall Record	14-18
2008-09 Conference Record (Finis	, , ,
Postseason	N/A
Final AP/USA Today Ranking	NR/NR
Letterwinners R/L	7/2
Series vs. Colorado State	34-61
Media Relations Contact	Scott Ward
E-mailsc	ott.ward@unco.edu
Office Phone	970/351-2522
Websitew	ww.UNCBears.com



Head Coach

Will Figures Senior | Guard

Nothern Colorado Roster

INULII	cili odidiana ilastci				
No.	Name	Pos.	Yr.	Ht.	Wt.
0	Emmanuel Addo	F/C	FR	6-8	215
2	Will Figures	G	SR	5-9	155
3	Lee Hall	G	S0	5-8	155
4	Kevin Hanes	С	FR	6-10	200
10	Chris Kaba	F	RS-JR	6-7	185
11	Elliott Lloyd	G	RS-FR	6-1	165
12	Travess Armenta	G	JR	6-0	190
15	Tate Unruh	G	FR	6-2	155
20	Yahosh Bonner	G	SR	6-1	215
21	Hauns Brereton	F	FR	6-6	205
22	Ben Jenkins	F/C	SR	6-9	240
23	Mike Bedford	G/F	FR	6-4	175
31	Dave Arnold	G	FR	6-1	200
32	Davon Beitzel	G	RS-JR	6-1	180
33	Neal Kingman	F	RS-JR	6-7	220
34	Connor Osborne	С	FR	6-9	250
41	Mike Proctor	F/C	S0	6-8	225
44	Taylor Montgomery	F/C	JR	6-7	235

2009-10 Scr	leaule
Nov. 4	WESTERNS STATE (exh.)
Nov. 13	vs. McNeese State %
Nov. 15	vs. Southern Utah %
Nov. 16	vs. Hawai'i %
Nov. 20	vs. Texas Southern \$
Nov. 21	vs. TBA \$
Nov. 27	At North Dakota
Dec. 1	COLORADO STATE
Dec. 4	At Montana State *
Dec. 5	At Montana *
Dec. 12	vs. Wyoming
Dec. 16	LOUISIANA-MONROE
Dec. 19	At Oklahoma
Dec. 21	SAN JOSE STATE
Dec. 28	DENVER
Dec. 30	At Texas Christian
Jan. 2	At Northern Arizona *
Jan. 7	WEBER STATE *
Jan. 9	IDAHO STATE *
Jan. 15	At Portland State *
Jan. 16	At Eastern Washington *
Jan. 22	SACRAMENTO STATE *
Jan. 28	MONTANA *
Jan. 31	MONTANA STATE *
Feb. 7	NORTHERN ARIZONA *
Feb. 12	At Idaho State *
Feb. 13	At Weber State *
Feb. 18	EASTERN WASHINGTON *
Feb. 20	PORTLAND STATE *
Feb. 23	JOHNSON & WALES
Feb. 27	At Sacramento State *
March 6-10	Big Sky Conf. Tournament

Home games in CAPS % - Rainbow Classic

\$ - Reggie Minton Air Force Classic

* Big Sky game



Denver Pioneers

Saturday, Dec. 5, 2009 | 7 p.m. MT Fort Collins, Colo. | Moby Arena (8,745) Television: None

Quick Facts

4	
Location	Denver, Colo.
Founded	1864
Enrollment	11,328
Nickname	
Colors	Crimson and Gold
Arena (Capacity)Mag	ness Arena (7,200)
Conference	Sun Belt
Chancellor	.Robert D. Coombe
Director of AthleticsP	eg Bradley-Doppes
Head Coach	
Joe Scott Third Y	ear (Princeton, '87)
Record at DU26	3-35 (Two Seasons)
Career Record115-	143 (Nine Seasons)
Assistant Coaches	
Mike McKee	Third Year
Jon Jordan	Third Year
A.J. Kuhle	
2008-09 Overall Record	15-16
2008-09 Conference Record (Finis	sh)9-9 (3rd)
Postseason	N/A
Final AP/USA Today Ranking	NR/NR
Letterwinners R/L	9/3
Series vs. Colorado State	69-88
Media Relations Contact	
E-mailmicha	el.kennedy@du.edu
Office Phone	303/871-7555
Fax	
Website www.D	enverPioneers.com



Joe Scott Head Coach



Senior | Guard

Denver Roster					
No.	Name	Pos.	Yr.	Ht.	Wt.
3	Trevor Noonan	F	S0	6-9	215
5	Brian Stafford	G	S0	6-3	180
10	Rob Lewis	F	JR	6-7	215
11	Kyle Lewis	G	JR	5-11	160
12	Justin Coughlin	F	S0	6-9	185
13	Tyler Thalken	G	S0	6-4	185
14	Blake Foeman	F	FR	6-7	205
15	Travis Hallam	G	S0	6-5	200
20	Kyle Chynoweth	F	FR	6-7	180
22	Tom Chott	G	FR	6-2	185
23	Sabatino Chen	G	S0	6-3	175
24	Nate Rohnert	G	SR	6-5	215
32	Chase Hallam	F	FR	6-5	210
33	Andrew Hooper	F	JR	6-9	210
34	Jeff Powers	G	FR	6-8	200

2009-10 Schedule

Nov. 13	NORTHERN IOWA
Nov. 15	ARKANSAS-PINE BLUFF
Nov. 19	MONTANA
Nov. 25	WYOMING
Nov. 28	At South Dakota State
Dec. 2	LAMAR
Dec. 5	At Colorado State
Dec. 8	CAL STATE NORTHRIDGE
Dec. 12	At Portland
Dec. 17	FLORIDA INTERNATIONAL *
Dec. 19	LOUISIANA-MONROE *
Dec. 22	SEATTLE
Dec. 28	At Northern Colorado
Dec. 31	ARKANSAS STATE *
Jan. 2	At Troy *
Jan. 7	NEW ORLEANS *
Jan. 10	WESTERN KENTUCKY *
Jan. 14	At Louisiana-Lafayette *
Jan. 16	At Louisiana-Monroe *
Jan. 23	SOUTH ALABAMA *
Jan. 28	AT Arkansas-Little Rock *
Jan. 30	At Arkansas State *
Feb. 6	FLORIDA ATLANTIC *
Feb. 11	At Middle Tennessee *
Feb. 13	At North Texas *
Feb. 18	ARKANSAS-LITTLE ROCK *
Feb. 20	At New Orleans *
Feb. 25	At South Alabama *
Feb. 27	LOUISIANA-LAFAYETTE *
March 3-9	Sun Belt Conf. Championship

Home games in CAPS * Sun Belt game



Colorado Buffaloes

Thursday, Dec. 10, 2009 | 7:30 p.m. MT Fort Collins, Colo. | Moby Arena (8,745) Television: The Mtn.

QUICK FACTS
LocationBoulder, Colo.
Founded
Enrollment30,128
Nickname Buffaloes (Buffs)
ColorsSilver, Black and Gold
Arena (Capacity) Coors Events/Conference Center
(11,064)
Conference Big 12
PresidentBruce Benson
Director of Athletics Mike Bohn
Head Coach
Jeff BzdelikThird Year (Illinois-Chicago, '76)
Record at CU21-42 (Two Seasons)
Career Record96-89
Assistant Coaches
Steve McClainThird Year
Derrick ClarkThird Year
Drew LongFirst Year
2008-09 Overall Record9-22
2008-09 Conference Record (Finish) 1-15 (12th)
Postseason N/A
Final AP/USA Today RankingNR/NR
Letterwinners R/L9/3
Series vs. Colorado State85-34
Media Relations Contact David Plati
E-mail david.plati@colorado.edu
Office Phone303/492-3812
Fax303/492-3811
Website www.CUBuffs.com



Jeff Bzdelik Head Coach

No.

3

5 10

11 12 13

14

24 33

34

35 44

Colorado Roster Name

Nate Tomlinson Shannon Sharpe

Rick Higgins Marcus Relphorde

Shane Harris-Tunks

Alec Burks Cory Higgins Dwight Thorne II

Javon Coney

Levi Knutson

Trey Eckloff

Austin Dufault

Casey Crawford

Keegan Hornbuckle Trent Beckley

Cory Higgins Junior | Guard

Doo	V.,	Ht.	Wt.
Pos.	Yr.	пι.	Wt.
PG	S0	6-3	185
G	FR	6-1	200
G	SR	6-1	175
F	JR	6-6	220
G	FR	6-6	185
G	JR	6-5	190
G	SR	6-3	185
C/F	FR	6-11	225
G	JR	6-3	210
G	JR	6-4	200
F	SO	6-9	230

RS-JR

RS-JR

F

6-9 6-7

6-10

245

205

250

2009-10 Schedule

Nov. 13	ARKANSAS-PINE BLUFF
Nov. 16	COPPIN STATE
Nov. 18	TEXAS SOUTHERN
Nov. 23	vs. Gonzaga %
Nov. 24	vs. Arizona/Wisconsin %
Nov. 25	TBD %
Nov. 1	SAN FRANCISCO
Dec. 4	At Oregon State
Dec. 7	COLORADO CHRISTIAN
Dec. 10	At Colorado State
Dec. 22	CAL STATE NORTHRIDGE
Dec. 29	YALE
Jan. 2	At Tulsa
Jan. 5	MIAMI (OHIO)
Jan. 9	At Texas *
· · · · · · -	BAYLOR *
Jan. 16	KANSAS STATE *
Jan. 20	At Oklahoma State *
Jan. 23	At Texas A&M *
Jan. 27	NEBRASKA *
	At Iowa State *
	KANSAS *
Feb. 6	MISSOURI *
Feb. 13	At Kansas State *
Feb. 17	OKLAHOMA *
Feb. 20	At Kansas *
	At Missouri *
Feb. 27	IOWA STATE *
	At Nebraska *
March 6	TEXAS TECH *
March 10-13	Big 12 Championships

Home games in CAPS

% - EA Sports Maui Invitational

* Big 12 game



Montana Grizzlies

Bozeman, Mont.

Saturday, Dec. 12, 2009 | 7 p.m. MT Fort Collins, Colo. | Moby Arena (8,745) Television: None

Quick Facts

Location ..

Founded	3
Enrollment	7
NicknameGrizzlies	S
Colors Maroon and Silver	r
Arena (Capacity) Dahlberg Arena (7,500)	
ConferenceBig Sky	y
President Dr. George Dennison	n
Director of AthleticsJim O'Day	y
Head Coach	
Wayne TinkleFourth Year (Montana '89))
Record at UM48-43 (Three Seasons))
Career Record48-43 (Three Seasons))
Assistant Coaches	
Andy HillSecond Year	r
Bill Evans Sixth Year	r
Freddie OwensFirst Year	r
2008-09 Overall Record17-12	2
2008-09 Conference Record (Finish)11-5 (3rd))
Postseason N/A	4
Final AP/USA Today RankingNR/NF	1
Letterwinners R/L8/4	4
Series vs. Colorado State13-17	7
Media Relations Contact Dave Guffey	y
E-mailguffeydb@mso.umt.edu	
Office Phone406/243-5402	2
Fax406/243-6859	Э
Websitewww.MontanaGrizzlies.com	n



Wayne Tinkle Head Coach





Anthony Johnson Senior | Guard

Montana Roster					
No.	Name	Pos.	Yr.	Ht.	Wt.
2	Raason Young	F	JR	6-6	175
3	Ryan Staudacher	G	SR	6-4	210
5	Will Cherry	G	FR	6-1	165
13	Michael Taylor	G	JR	6-4	195
22	Shawn Stockton	G	S0	6-1	191
23	Anthony Johnson	G	SR	6-3	210
24	Derek Selvig	F	S0	7-0	250
33	Vassy Banny	F	SR	6-3	230
40	Mathias Ward	F	FR	6-7	236
41	Brian Qvale	C	JR	6-11	265
44	Jack McGillis	F	SR	6-6	220
45	Eric Hutchison	F	FR	6-9	215

2009-10 Schedule

Nov. 6	LEWIS-CLARK STATE (exh.)
Nov. 13	NORTH DAKOTA
Nov. 14	BOISE STATE
Nov. 15	LOYOLA MARYMOUNT
Nov. 19	At Denver
Nov. 23	At Oregon
Nov. 29	At Washington
Dec. 4	NORTHERN ARIZONA *
Dec. 5	NORTHERN COLORADO *
Dec. 10	At Loyola Marymount
Dec. 12	At Colorado State
Dec. 16	MSU NORTHERN
Dec. 19	UC RIVERSIDE
Dec. 21	FRESNO STATE
Dec. 23	GREAT FALLS
Dec. 31	At Idaho State *
Jan. 2	At Weber State *
Jan. 8	EASTERN WASHINGTON *
Jan. 9	PORTLAND STATE *
Jan. 15	At Sacramento State *
Jan. 23	At Montana State *
Jan. 28	At Northern Colorado *
Jan. 30	At Northern Arizona *
Feb. 5	WEBER STATE *
Feb. 6	IDAHO STATE *
Feb. 12	At Portland State *
Feb. 14	At Eastern Washington *
Feb. 20	SACRAMENTO STATE *
Feb. 27	MONTANA STATE *
March 6-10	Big Sky Conf.Tournament

Home games in CAPS * Big Sky game



Northern Arizona **Lumberjacks**

Sunday, Dec. 20, 2009 | 6 p.m. MT Fort Collins, Colo. | Moby Arena (8,745) Television: None

\sim	 -1-	-	
	 rv.	Fa	rtc

Location	Flagstaff, Ariz.
Founded	1899
Enrollment	21,352
Nickname	Lumberjacks
Colors	Blue and Gold
Arena (Capacity)	Walkup Skydome (7,000)
Conference	Big Sky
President	John D. Haeger
Director of Athletics	Jim Fallis
Head Coach	
	11th Year (Nova)
Record at NAU	158-136 (10 Seasons)
Career Record	158-136 (10 Seasons)
Assistant Coaches	
Billy Hix	Fifth Year
Quinton Grogan	First Year
•	Fourth Year
	8-19
2008-09 Conference Reco	rd (Finish)5-11 (8th)
Postseason	N/A
Final AP/USA Today Ranki	ngNR/NR
Final AP/USA Today Ranki Letterwinners R/L	ngNR/NR 5/4
Final AP/USA Today Ranki Letterwinners R/L	ngNR/NR
Final AP/USA Today Ranki Letterwinners R/LSeries vs. Colorado State . Media Relations Contact	ngNR/NR 5/4 2-1 Steve Shaff
Final AP/USA Today Ranki Letterwinners R/LSeries vs. Colorado State . Media Relations Contact	ngNR/NR 5/4 2-1
Final AP/USA Today Ranki Letterwinners R/L Series vs. Colorado State . Media Relations Contact E-mail Office Phone	ngNR/NR 5/4 2-1 Steve Shaff steven.shaff@nau.edu 928/523-6792
Final AP/USA Today Ranki Letterwinners R/L Series vs. Colorado State . Media Relations Contact E-mail Office Phone	ng
Final AP/USA Today Ranki Letterwinners R/L Series vs. Colorado State . Media Relations Contact E-mail Office Phone	ngNR/NR 5/4 2-1 Steve Shaff steven.shaff@nau.edu 928/523-6792



Mike Adras Head Coach

Cameron Jones Junior | Guard

Northern	Arizona	Roster
NULLIEH	Alizulia	nusici

	ioin mileona mooto.				
No.	Name	Pos.	Yr.	Ht.	Wt.
2	DeAngelo Jones	W	JR	6-5	200
10	Cameron Jones	G	JR	6-4	185
11	Gabe Rogers	G	FR	6-2	165
12	Julian Olubuyi	G	JR	5-9	175
20	Eric House	F	S0	6-5	190
21	Stallon Saldivar	G	FR	6-0	165
22	Isaiah Jackson	F	JR	6-7	195
30	Eric Platt	G	JR	6-5	210
32	Nick Larson	F	SR	6-8	225
33	Reid Wallace	F	FR	6-6	205
40	Shane Johannsen	F	JR	6-7	230
42	Josh Lepley	С	S0	6-10	210
50	Austin Smith	С	S0	6-9	220

2009-10 Schedule

	Juuio
Nov. 13	SOUTHWESTERN COLLEGE
Nov. 15	At Arizona
Nov. 17	FRESNO STATE
Nov. 19	PACIFIC
Nov. 25	At Santa Clara
Nov. 28	At San Diego State
Dec. 4	At Montana *
Dec. 5	At Montana State *
Dec. 13	UC RIVERSIDE
Dec. 16	At New Mexico
Dec. 19	At Air Force
Dec. 20	At Colorado State
Dec. 28	At Texas-Pan American
Dec. 30	NORTHERN NEW MEXICO
Jan. 2	NORTHERN COLORADO *
Jan. 7	IDAHO STATE *
Jan. 9	WEBER STATE *
Jan. 15	At Eastern Washington*
Jan. 17	At Portland State *
Jan. 24	SACRAMENTO STATE *
Jan. 28	MONTANA STATE *
Jan. 30	MONTANA *
Feb. 7	At Northern Colorado *
Feb. 12	At Weber State *
Feb. 13	At Idaho State *
Feb. 18	PORTLAND STATE *
Feb. 20	EASTERN WASHINGTON *
Feb. 26	At Sacramento State *
March 6-10	Big Sky Tournament

Home games in CAPS * Big Sky game



UCLA Bruins

Tuesday, Dec. 22, 2009 | 8:30 p.m. MT Los Angeles, Calif. | Pauley Pavilion (12,819) Television: None

Quick Facts

Quion i uoto	
Location	Los Angeles, Calif.
Founded	1919
Enrollment	37,500
Nickname	Bruins
Colors	Blue and Gold
Arena (Capacity)	. Pauley Pavilion (12,819)
Conference	Pacific-10
Chancellor	Gene D. Block
Director of Athletics	Daniel G. Guerrero
Head Coach	
Ben HowlandSeven	th Year (Weber State, '79)
Record at UCLA	152-54 (Six Seasons)
Career Record	320-153 (15 Seasons)
Assistant Coaches	
Donny Daniels	Sixth Year
Scott Duncan	Second Year
Scott Garson	Fifth Year
2008-09 Overall Record	26-9
2008-09 Conference Record	d (Finish) 13-5 (2nd)
Postseason	NCAA Second Round
Final AP/USA Today Rankin	g18/18
Letterwinners R/L	10/6
Series vs. Colorado State	3-3
Media Relations Contact	Ryan Finney
E-mailr	finney@athletics.ucla.edu
Office Phone	310/206-4701
Fax	310/825-8664
Website	www.UCLABruins.com



Ben Howland



Head Coach

UCLA Roster

No.	Name	Pos.	Yr.	Ht.	Wt.
0	Drew Gordon	F	SO	6-8	235
1	Mike Moser	F	FR	6-8	195
1 2 3	Spencer Soo	G	JR	5-8	160
	Malcolm Lee	G	SO	6-5	180
4 5	Tyler Trapani	G	S0	6-0	185
5	Jerime Anderson	G	S0	6-1	165
10	Mustafa Abdul-Hamid	G	JR	6-2	195
11	Reeves Nelson	F	FR	6-8	225
12	Anthony Stover	С	FR	6-10	225
13	James Keefe	F	SR	6-8	238
14	Alex Schrempf	F	FR	6-5	210
15	Blake Arnet	G	SO	6-0	185
20	Michael Roll	G	SR	6-5	200
21	Brendan Lane	F	FR	6-9	205
20 21 22 23 24	J'mison Morgan	С	S0	6-10	248
23	Tyler Honeycutt	F	FR	6-9	180
24	Matt DeMarcus	G	SO	6-3	190
41	Nikola Dragovic	F	SR	6-9	216

Nikola Dragovic

Senior | Forward

2009-10 Sch	edule
Nov. 4	CONCORDIA (exh.)
Nov. 10	HUMBOLDT STATE (exh.)
Nov. 16	CAL STATE FULLERTON
Nov. 20	CAL STATE BAKERSFIELD
Nov. 23	PEPPERDINE
Nov. 26	vs. Portland %
Nov. 27	vs. Butler/Minnesota %
Nov. 29	vs. TBD %
Dec. 6	KANSAS
Dec. 12	MISSISSIPPI STATE
Dec. 15	NEW MEXICO STATE
	At Notre Dame
Dec. 22	COLORADO STATE
Dec. 27	DELAWARE STATE
	ARIZONA STATE *
	ARIZONA *
	At California *
	At Stanford *
Jan. 16	USC *
Jan. 21	WASHINGTON *
Jan. 23	WASHINGTON STATE *
Jan. 28	At Oregon *
Jan. 30	At Oregon State *
Feb. 4	STANFORD *
Feb. 6 Feb. 14	CALIFORNIA * At USC *
Feb. 18	
Feb. 20	At Washington State * At Washington *
	OREGON STATE *
	OREGON *
	At Arizona *
March 6	At Arizona State *
March 10-13	Pac-10 Tournament
	. ac 10 lournamone

Home games in CAPS % - 76 Classic * Pac-10 game



Fresno State Bulldogs

Monday, Dec. 28, 2009 | 8 p.m. MT Fresno, Calif. | Save Mart Center (15,596) Television: None

Quick Facts

QUICK FACIS
Location Fresno, Calif.
Founded1911
Enrollment21,503
Nickname Bulldogs
ColorsRed and Blue
Arena (Capacity) Save Mart Center (15,596)
ConferenceWestern Athletic
President Dr. John D. Welty
Director of Athletics Thomas Boeh
Head Coach
Steve ClevelandFifth Year (UC Irvine, '76)
Record at FSU63-63 (Four Seasons)
Career Record201-171 (12 Seasons)
Assistant Coaches
Jeff ReinertThird Year
Senque Carey Fifth Year
Lee MoonThird Year
2008-09 Overall Record13-21
2008-09 Conference Record (Finish)3-13 (9th)
Postseason N/A
Final AP/USA Today RankingNR/NR
Letterwinners R/L6/4
Series vs. Colorado State9-8
Media Relations ContactStephen Trembley
E-mailstrembley@csufresno.edu
Office Phone559/244-5616
Fax559/244-6032
Websitewww.GoBulldogs.com



Steve Cleveland Head Coach

Sylvester Seay Senior | Forward

Fresn	Fresno State Roster					
No.	Name	Pos.	Yr.	Ht.	Wt.	
1	Mychal Ladd	G	SO	6-5	190	
2	Jonathan Wills	G	JR	6-6	180	
3	Taylor Kelly	G	FS-FR	6-2	200	
11	Jerry Brown, Jr.	G/F	FR	6-7	195	
12	Steven Shepp	G	RS-S0	6-2	170	
15	Nedeljko Golubovic	F	JR	6-8	245	
20	Garrett Johnson	G/F	FR	6-5	190	
22	Greg Smith	С	FR	6-10	250	
24	Paul George	G/F	S0	6-8	210	
25	Justin Johnson	F	RS-FR	6-6	205	
30	Sylvester Seay	F	SR	6-9	225	
32	Brandon Sperling	G	S0	6-4	180	
42	Brandon Webster	С	JR	6-10	275	

2009-10 Schedule

ZUUJ- IU SUIIGUUIG			
Nov. 4	FRESNO PACIFIC (exh.)		
Nov. 13	SAN FRANCISCO STATE		
Nov. 17	At Northern Arizona		
Nov. 19	At Seattle University		
Nov. 23	SAN DIEGO STATE		
Nov. 28	At Santa Clara		
Dec. 1	PACIFIC		
Dec. 6	SAN DIEGO		
Dec. 8	At Pepperdine		
Dec. 12	BRIGHAM YOUNG		
Dec. 17	UC DAVIS		
Dec. 19	NORTH DAKOTA STATE		
Dec. 21	At Montana		
Dec. 23	At Oregon State		
Dec. 28	COLORADO STATE		
Jan. 2	BOISE STATE *		
Jan. 9	HAWAI'I *		
Jan. 11	SAN JOSE STATE		
Jan. 14	At Louisiana Tech *		
Jan. 16	At New Mexico State *		
Jan. 21	UTAH STATE *		
Jan. 23	NEVADA *		
Jan. 28	At Idaho *		
Jan. 30	At Boise State *		
Feb. 6	At Hawai'i *		
Feb. 11	NEW MEXICO STATE		
Feb. 13	IDAHO *		
Feb. 17	At Nevada *		
Feb. 20	ESPN BRACKETBUSTER (TBD)		
Feb. 23	CAL STATE BAKERSFIELD		
Feb. 27	At San Jose State *		
March 1	At Utah State *		
March 4	LOUISIANA TECH *		
March 11-13	Western Athletic Conf. Tourn.		

Home games in CAPS * Western Athletic game

Yale Bulldogs

Thursday, Dec. 31, 2009 | 1 p.m. MT Fort Collins, Colo. | Moby Arena (8,745) Television: None

Quick Facts

~	
Location	New Haven, Conn.
Founded	1701
Enrollment	5,100
Nickname	
Colors	Yale Blue and White
Arena (Capacity) John J. Lee	Amphitheater (2,532)
Conference	Ivy League
President	Richard C. Levin
Director of Athletics	Tom Beckett
Head Coach	
James Jones 11th Yea	r (Univ. of Albany, '86)
Record at Yale	130-149 (10 Seasons)
Career Record	130-149 (10 Seasons)
Assistant Coaches	
Curtis Wilson	11th Year
Matt Kingsley	Fifth Year
Jamie Snyder-Fair	First Year
2008-09 Overall Record	13-15
2008-09 Conference Record (F	inish) 8-6 (T-2nd)
Postseason	N/A
Final AP/USA Today Ranking	NR/NR
Letterwinners R/L	11/4
Series vs. Colorado State	0-1
Media Relations Contact	Tim Bennett
E-mailtime	othy.bennett@yale.edu
Office Phone	203/432-1457
Fax	203/432-1454
Websitew	ww.YaleBulldogs.com



James Jones Head Coach



Alex Zampier Senior | Guard

Yale Roster					
No.	Name	Pos.	Yr.	Ht.	Wt.
1	Austin Morgan	G	FR	5-11	185
3	Josh Davis	F	SR	6-8	215
4	Porter Braswell	G	JR	6-0	185
5	Michael Grace	G	FR	6-0	180
10	Brian Katz	G	S0	6-4	190
11	Jordan Gibson	F	SR	6-5	195
15	Rhett Anderson	F	S0	6-8	215
21	Raffi Mantilla	G	JR	6-3	180
22	Reggie Willhite	G/F	S0	6-4	194
24	Alex Zampier	G	SR	6-3	195
25	Sam MArtin	G	FR	6-3	195
32	Paul Nelson	С	SR	6-10	230
42	Michael Sands	F	JR	6-7	230
44	Greg Mangano	F	S0	6-10	240

2009-10 Schedule	
Nov. 13	vs. Sacred Heart
Nov. 16	vs. Hofstra %
Nov. 17	vs. UConn/Colgate %
Nov. 21	QUINNIPIAC
Nov. 23-27	TBD %
Nov. 28	At Army
Dec. 2	At Hartford
Dec. 7	VERMONT
Dec. 9	BRYANT
Dec. 21	At Providence
Dec. 29	At Colorado
Dec. 31	At Colorado State
Jan. 3	At Albany
Jan. 5	At Lehigh
Jan. 7	ALBERTUS MAGNUS
Jan. 9	NJIT
Jan. 15	BROWN
Jan. 22	At Brown
Jan. 29	PENN
Jan. 30	PRINCETON
Feb. 5	At Cornell
Feb. 6	At Columbia
Feb. 12	HARVARD
Feb. 13	DARTMOUTH
Feb. 19	At Princeton
Feb. 20	At Penn
Feb. 26	At Dartmouth
Feb. 27	At Harvard
March 5	COLUMBIA
March 6	CORNELL

Home games in CAPS % - NIT Season Tip-off



Wyoming Cowboys

Wednesday, Jan. 6, 2010 | 6 p.m. MT Laramie, Wyo. | Arena Auditorium (15,000) Television: None

Saturday, Feb. 6, 2010 | 7 p.m. MT Fort Collins, Colo. | Moby Arena (8,745) Television: The Mtn.

Quick Facts

Quick i acts	
	Laramie, Wyo.
Founded	1886
Enrollment	13,207
Nickname	Cowboys
Colors	Brown and Gold
Arena (Capacity)	Arena-Auditorium (15,000)
Conference	Mountain West
President	Dr. Tom Buchanan
Director of Athletics	Tom Burman
Head Coach	
Heath SchroyerT	hird Year (Armstrong Atlantic
State '95)	
Record at Wyo	
	66-79 (Five Seasons)
Assistant Coaches	,
Fred Langley	Third Year
	Fifth Year
Anthony Stewart	Third Year
2008-09 Overall Record	19-14
	cord (Finish)7-9 (6th)
	CBI
Final AP/USA Today Ran	kingNR/NR
Letterwinners R/L	5/6
	e129-81
Media Relations Contact	t John Paradis
	jp12@uwyo.edu
	307/766-2256
	307/766-2346
	www.WyomingAthletics.com
	, ,



Heath Schroyer Head Coach

Afam Muojeke Sophomore | Guard

Wyoming Roster					
No.	Name	Pos.	Yr.	Ht.	Wt.
1	JayDee Luster	PG	RS-S0	5-9	165
2	Arthur Bouedo	G	S0	6-2	172
3	Desmar Jackson	G	FR	6-5	190
5	Ryan Dermody	F	SR	6-9	205
10	Thomas Manzano	G/F	S0	6-4	200
11	Afam Muojeke	G/F	S0	6-7	210
13	Rob Watsabaugh	F	JR	6-7	215
15	Adam Waddell	C	S0	6-10	235
20	James Dean	G	S0	6-3	190
22	Amath M'Baye	F	FR	6-9	205
25	Djibril Thiam	F	JR	6-10	205
33	Boubacar Sylla	С	RS-S0	7-2	275
35	Daylen Harrison	F/G	FR	6-6	220
51	A.J. Davis	G/F	S0	6-6	195

2009-10 Schedule

Nov. 7	REGIS (exh.)
Nov. 13	SOUTH DAKOTA STATE
Nov. 18	PERU STATE
Nov. 21	BOISE STATE
Nov. 25	At Denver
Nov. 27	vs. Monmouth %
Nov. 28	vs. Hampton %
Nov. 29	vs. Pepperdine %
Dec. 5	LOYOLA MARYMOUNT
Dec. 12	vs. Northern Colorado \$
Dec. 12 Dec. 15	At Tennessee
Dec. 15	SOUTH DAKOTA
Dec. 23	At Northern Iowa
Dec. 23 Dec. 30	AKRON
Jan. 2	ADAMS STATE
Jan. 6	COLORADO STATE *
Jan. 9	SAN DIEGO STATE *
Jan. 12	At Texas Christian *
Jan. 16	NEW MEXICO *
Jan. 20	
Jan. 27	At Brigham Young *
Jan. 30	At Air Force *
	IINIV *
Feb. 3 Feb. 6	At Colorado State *
Feb. 10 Feb. 13	At San Diego State * TEXAS CHRISTIAN *
Feb. 17	At New Mexico *
Feb. 20	BRIGHAM YOUNG *
Feb. 27	At Utah *
March 2	AIR FORCE *
March 6	At UNLV *
March 10-13	Mountain West Tournament
IVIAIGII 10-13	Wouldain West Tournament
Home games in Ca	APS
% - World Vision (
	Shield of Wyoming Shootout
+ J. 000 D. a.	the state of the s

Air Force **Falcons**

Saturday, Jan. 9, 2010 | 7 p.m. MT Fort Collins, Colo. | Moby Arena (8,745) Television: The Mtn.

Tuesday, Feb. 9, 2010 | 8 p.m. MT Colorado Springs, Colo. | Clune Arena (5,858) Television: The Mtn.

Grant Parker

Junior | Forward/Center

Quick Facts

Location	
LUCALIUII	USAFA, Colo.
Founded	1954
Enrollment	4,400
Nickname	
Colors	Blue and Silver
Arena (Capacity)	Clune Arena (5,858)
Conference	Mountain West
SuperintendentLt.	Gen. Michael C. Gould
Director of Athletics	Dr. Hans Mueh
Head Coach	
Jeff ReynoldsThird Year (UNC Greensboro, '78)
Record at USAFA	26-35 (Two Seasons)
Career Record	108-69 (Six Seasons)
Assistant Coaches	
Dave Pilipovich	Second Year
Steve Snell	Second Year
	Facustle Vanu
Rob Pryor	rourtii year
Rob Pryor2008-09 Overall Record	
2008-09 Overall Record	10-21
	10-21 inish)0-16 (9th)
2008-09 Overall Record 2008-09 Conference Record (F	10-21 inish)0-16 (9th) N/A
2008-09 Overall Record	10-21 inish)0-16 (9th) N/A
2008-09 Overall Record	



Jeff Reynolds



Head Coach



Air Force Roster					
No.	Name	Pos.	Yr.	Ht.	Wt.
1	Scott Stucky	G	S0	6-2	180
3	Sammy Schafer	С	S0	6-11	215
4	Saj El-Amin	G	SR	6-2	205
5	Mike Fitzgerald	G/F	FR	6-6	190
10	Todd Fletcher	G	FR	6-2	180
11	David Burns	F/C	FR	6-9	220
12	Jon Atkins	G	S0	6-3	180
13	Zach Bohannon	F	FR	6-7	195
14	Mike Lyons	G	FR	6-6	192
15	Taylor Stewart	G/F	S0	6-5	195
20	Tom Fow	Ę	JR	6-6	200
22	Avery Merriex	G	SR	6-2	185
24	Derek Brooks	F	JR	6-5	195
25	Kyle Green	G	FR	6-3	180
30	Adam Brakeville	G/F	FR	6-5	195
32	Shawn Hempsey	G	S0	6-1	180
33	Mike McLain	C	SR	6-8	235
34	Taylor Broekhuis	F/C	FR	6-10	210
35	Evan Washington	G	JR	6-4	195
40	Andy Stainbrook	F	FR	6-8	195
50	Grant Parker	F/C	JR	6-8	228

2009-10 Schedule

Nov. 13

* Mountain West game

140 V. 10	VVLOTETTIV OTATE
Nov. 20	DICKINSON STATE %
Nov. 21	TBD %
Nov. 28	CHARLESTON SOUTHERN
Dec. 2	NORTH CAROLINA CENTRA
Dec. 5	At Missouri State
Dec. 8	PRAIRIE VIEW A&M
Dec. 12	vs. Washington State
Dec. 19	NORTHERN ARIZONA
Dec. 22	UC DAVIS
Dec. 28	vs. Niagara \$
Dec. 29	TBD \$
Jan. 2	TEXAS-PAN AMERICAN
Jan. 6	At Texas Christian *
Jan. 9	At Colorado State *
Jan. 13	BRIGHAM YOUNG *
Jan. 20	NEW MEXICO *
Jan. 23	At Utah *
Jan. 26	At UNLV *
Jan. 30	WYOMING *
Feb. 2	At San Diego State *
Feb. 6	TEXAS CHRISTIAN *
Feb. 9	COLORADO STATE *
Feb. 13	At Brigham Young *
Feb. 20	At New Mexico *
Feb. 24	UTAH *
Feb. 27	UNLV *
March 2	At Wyoming *
March 6	SAN DIEGO STATE *
March 10-13	Mountain West Tournament

WESTERN STATE

Home games in CAPS

% - Reggie Minton Air Force Classic

\$ - Sun Bowl Invitational * Mountain West game



BYU Cougars

Saturday, Jan. 16, 2010 | 4 p.m. MT Provo, Utah | Marriott Center (22,700) Television: The Mtn.

Wednesday, Feb. 17, 2010 | 6 p.m. MT Fort Collins, Colo. | Moby Arena (8,745) Television: The Mtn.

Quick Facts

Quick i acts	
Location	Provo, Utah
Founded	1875
Enrollment	29,854
Nickname	Cougars
Colors	Blue and White
Arena (Capacity)	Marriott Center (22,700)
Conference	Mountain West
President	Dr. Cecil O. Samuelson
Director of Athletics	Tom Holmoe
Head Coach	
Dave Rose	Fifth Year (Houston, '83)
Record at BYU	97-34 (Four Seasons)
Career Record	97-34 (Four Seasons)
Assistant Coaches	
Dave Rice	Fifth Year
John Wardenburg	Ninth Year
Terry Nashif	Third Year
2008-09 Overall Record	25-8
2008-09 Conference Record	(Finish) 12-4 (T-1st)
Postseason	
Final AP/USA Today Ranking	NR/NR
Letterwinners R/L	9/4
Series vs. Colorado State	86-46
	Kyla Chilton
Media Relations Contact	Kyle Gilliton
Media Relations Contact E-mail	,
	kyle_chilton@byu.edu
E-mail	kyle_chilton@byu.edu 801/422-4909
E-mail Office Phone	kyle_chilton@byu.edu 801/422-4909 801/422-0633



Dave Rose Head Coach

Jimmer Fredette Junior | Guard

BYU Roster

DIU	ว ทบงเซเ				
No.	Name	Pos.	Yr.	Ht.	Wt.
0	Brandon Davies	F	FR	6-9	230
1	Charles Abouo	G/F	S0	6-5	210
2	Lamont Morgan, Jr.	G	SR	5-10	170
4	Jackson Emery	G	JR	6-3	185
10	Michael Loyd, Jr.	G	S0	6-1	170
12	Logan Magnusson	F	JR	6-6	210
13	Brock Zylstra	G/F	FR	6-6	205
15	James Anderson	F/C	S0	6-10	230
23	Tyler Haws	G	FR	6-5	200
24	Jonathan Tavernari	G/F	SR	6-6	215
32	Jimmer Fredette	G	JR	6-2	195
34	Noah Hartsock	F	S0	6-8	215
54	Chris Miles	F/C	SR	6-11	235

2009-10 Schedule

Nov. 5

Nov. 10	CENTRAL WASH.(exh.)
Nov. 13	BRADLEY
Nov. 17	IDAHO STATE
Nov. 20	At Hawai'i
Nov. 24	SOUTHERN
Nov. 27	WEBER STATE
Dec. 2	At Utah State
Dec. 5	vs. San Francisco
Dec. 8	ARIZONA STATE
Dec. 12	At Fresno State
Dec. 17	WAGNER %
Dec. 19	EASTERN WASHINGTON %
	vs. Nevada %
Dec. 23	vs. Nebraska/Tulsa %
Dec. 28	At Arizona \$
Jan. 2	EASTERN NEW MEXICO
Jan. 6	UNLV *
Jan. 9	At UTEP
Jan. 13	At Air Force *
Jan. 16	COLORADO STATE *
Jan. 20	WYOMING *
Jan. 23	At San Diego State *
Jan. 27	At New Mexico *
Jan. 30	UTAH *
Feb. 2	TEXAS CHRISTIAN *
Feb. 6	At UNLV *
Feb. 13	AIR FORCE *
Feb. 17	At Colorado State *
Feb. 20	At Wyoming *
Feb. 24	SAN DIEGO STATE *

NEW MEXICO *

WASHBURN (exh.)

Mountain West Tournament

At Utah * At Texas Christian *

TRINITY WESTERN (exh.)

Home games in CAPS % - Las Vegas Classic \$ - Fiesta Bowl Basketball Classic *Mountain West game

Feb. 27

March 3

March 6

Nov. 10

Tournament

Home games in CAPS

% - Diamond Head Classic

* Mountain West game

March 10-13

UNLV Runnin' Rebels

.. Las Vegas, Nev.

Wednesday, Jan. 20, 2010 | 8 p.m. MT Fort Collins, Colo. | Moby Arena (8,745) Television: The Mtn.

Saturday, Feb. 20, 2010 | 4 p.m. MT Las Vegas, Nev. | Thomas & Mack Center (18,500) Television: CBS College

Quick Facts

Location

Founded	1957
Enrollment	
Nickname	Runnin' Rebels
Colors	Scarlet and Gray
Arena (Capacity) Thomas	& Mack Center (18,500)
Conference	Mountain West
President	Dr. Neal Smatresk
Director of Athletics	Jerry Koloskie
Head Coach	
Lon Kruger Sixth	Year (Kansas State, '75)
Record at UNLV	112-53 (Five Seasons)
Career Record	430-286 (23 Seasons)
Assistant Coaches	
Greg Grensing	Fifth Year
Greg Grensing Steve Henson	
	Sixth Year
Steve Henson	Sixth Year Sixth Year
Steve Henson Lew Hill	Sixth YearSixth Year21-11
Steve Henson Lew Hill 2008-09 Overall Record	Sixth Year Sixth Year 21-11 (Finish) 9-7 (5th)
Steve Henson	Sixth Year Sixth Year 21-11 (Finish) 9-7 (5th)
Steve Henson Lew Hill 2008-09 Overall Record 2008-09 Conference Record	Sixth Year Sixth Year 21-11 (Finish) 9-7 (5th) N/A
Steve Henson	Sixth Year Sixth Year 21-11 (Finish) 9-7 (5th) N/A NR/NR 6/7
Steve Henson	Sixth Year Sixth Year 21-11 (Finish) 9-7 (5th) N/A NR/NR 6/7 29-8
Steve Henson	Sixth Year Sixth Year 21-11 (Finish)9-7 (5th) N/A NR/NR 6/7 29-8 Andy Grossman
Steve Henson	Sixth Year Sixth Year 21-11 (Finish)9-7 (5th) N/A INR/NR 6/7 29-8Andy Grossman undy.grossman@unlv.edu
Steve Henson	Sixth Year Sixth Year 21-11 (Finish)9-7 (5th) N/A NR/NR NR/NR6/7 29-8Andy Grossman undy.grossman@unlv.edu702/895-3995



Lon Kruger Head Coach



34

Matt Shaw

Darris Santee



Tre'Von Willis RS-Junior | Guard

6-8

240

225

RS-JR

SR

UNLV	Roster				
No.	Name	Pos.	Yr.	Ht.	Wt.
0	Oscar Bellfield	G	S0	6-2	185
1	Quintrell Thomas	F	S0	6-8	245
2	Kendall Wallace	G	JR	6-4	190
3	Anthony Marshall	G	FR	6-3	200
5	Derrick Jasper	G	JR	6-6	215
10	Tyler Norman	G	JR	6-0	190
11	Carlos Lopez	F	FR	6-11	215
12	Brice Massamba	F/C	S0	6-10	140
14	Todd Hanni	G	S0	6-4	215
20	Steve Jones	G	SR	6-1	220
22	Chace Stanback	G/F	S0	6-8	210
31	Justin Hawkins	G	FR	6-3	190
33	Tre'Von Willis	G	RS-JR	6-4	195

2009-10 Schedule

140 0. 10	WINDING (CAIL)
Nov. 14	PITTSBURG STATE
Nov. 18	NEVADA
Nov. 21	SOUTHERN ILLINOIS
Nov. 25	HOLY CROSS
Nov. 28	LOUISVILLE
Dec. 2	At Arizona
Dec. 5	At Santa Clara
Dec. 12	vs. Kansas State
Dec. 15	At Southern Utah
Dec. 17	WEBER STATE
Dec. 19	SOUTH CAROLINA
Dec. 22	vs. SMU %
Dec. 23	TBA %
Dec. 25	TBA %
Jan. 6	At Brigham Young *
Jan. 9	At New Mexico *
Jan. 13	SAN DIEGO STATE *
Jan. 16	UTAH *
Jan. 20	At Colorado State *
Jan. 23	At Texas Christian *
Jan. 26	AIR FORCE *
Feb. 3	At Wyoming *
Feb. 6	BRIGHAM YOUNG *
Feb. 10	NEW MEXICO *
Feb. 13	At San Diego State *
Feb. 17	At Utah *
Feb. 20	COLORADO STATE *
Feb. 24	TEXAS CHRISTIAN *
Feb. 27	At Air Force *
March 6	WYOMING *
March 10-13	Mountain West Conference



New Mexico Lobos

Saturay, Jan. 23, 2010 | 1:30 p.m. MT Albuquerque, N.M. | The Pit (18,018) Television: The Mtn.

Tuesday, Feb. 23, 2010 | 8 p.m. MT Fort Collins, Colo. | Moby Arena (8,745) Television: The Mtn.

Roman Martinez

Senior | Forward

Quick Facts

Location	
Lucation	Albuquerque, N.M.
Founded	1889
Enrollment	25,767
Nickname	Lobos
Colors	
Arena (Capacity) The Pit	/Bob King Court (15,102)
Conference	
President	Dr. David J. Schmidly
Director of Athletics	Greg Remington
Head Coach	
Steve Alford	Third Year (Indiana, '87)
Record at UNM	46-21 (Two Seasons)
Career Record	354-202 (18 Seasons)
Assistant Coaches	
Ryan Miller	Third Voor
rtyuri wiiioi	IIIIU Year
	Third Year
	Third Year
Wyking Jones	Third Year 22-12
Wyking Jones 2008-09 Overall Record	Third Year 22-12 d (Finish)11-5 (T-1st)
Wyking Jones2008-09 Overall Record 2008-09 Conference Record	Third Year 22-12 d (Finish)11-5 (T-1st) NIT
Wyking Jones	Third Year 22-12 d (Finish)11-5 (T-1st) NIT gNR/NR
Wyking Jones	Third Year22-12 d (Finish)11-5 (T-1st)NIT gNR/NR6/4
Wyking Jones	
Wyking Jones	
Wyking Jones	Third Year
Wyking Jones	Third Year
Wyking Jones	Third Year



Steve Alford Head Coach

New Mexico Roster

No.	Name	Pos.	Yr.	Ht.	Wt.
00	A.J. Hardeman	F	SO	6-8	225
1	Darington Hobson	G/F	JR	6-7	205
3	Curtis Dennis	G	RS-FR	6-5	195
4	Chad Adams	G/F	FR	6-6	190
5	Dairese Gary	G	JR	6-1	205
11	Nate Garth	G	SO	6-2	180
13	Jamal Fenton	G	FR	5-9	170
15	Will Brown	F	SO	6-9	235
23	Phillip McDonald	G	SO	6-5	200
30	Roman Martinez	F	SR	6-6	185
41	Matt Staff	F	FR	6-9	220
	Kevin Nelson	G	FR	6-0	175



Nov. 3	NEW MEX. HIGHLANDS (exh.
Nov. 14	UC RIVERSIDE
Nov. 17	At New Mexico State
Nov. 20	vs. Nicholls State %
Nov. 21	vs. Louisiana Tech %
Nov. 22	vs Miami (Ohio) %
Nov. 27	At Hawai'i
Dec. 2	CALIFORNIA
Dec. 5	NEW MEXICO STATE
Dec. 9	At San Diego
Dec. 12	At Texas A&M
Dec. 16	NORTHERN ARIZONA
Dec. 19	CREIGHTON
Dec. 23	At Oral Roberts
Dec. 29	TEXAS TECH
	DAYTON
Jan. 5	At San Diego State *
Jan. 9	UNLV *
Jan. 13	UTAH *
Jan. 16	At Wyoming *
Jan. 20	At Air Force *
Jan. 23	COLORADO STATE *
Jan. 27	BRIGHAM YOUNG *
	At Texas Christian *
	SAN DIEGO STATE *
Feb. 9	At UNLV *
Feb. 13	At Utah *
Feb. 16	WYOMING *
Feb. 20	AIR FORCE *
Feb. 23	At Colorado State *
	At Brigham Young *
March 3	TEXAS CHRISTIAN *
March 10-13	Mountain West Tournament

Home games in CAPS

% - Backetball Travelers Tournament

* Mountain West game



TCU Horned Frogs

Fort Worth Texas

Wednesday, Jan. 27, 2010 | 6 p.m. MT Fort Collins, Colo. | Moby Arena (8,745) Television: The Mtn. Saturday, Feb. 27, 2010 | 6:30 p.m. MT Fort Worth, Texas | Daniel-Meyer Coliseum (7,201) Television: The Mtn.

> Zvonko Buljan Senior | Forward

Quick Facts

Location

Location	FUIL WUILII, TEXAS
Founded	1873
Enrollment	8,749
Nickname	Horned Frogs
Colors	Purple and White
Arena (Capacity) Daniel-Mey	er Coliseum (7,201)
Conference	Mountain West
ChancellorDr. V	ictor J. Boschini, Jr.
Director of Athletics	Davis Babb
Head Coach	
Jim Christian Second Year	(Rhode Island, '88)
Record at TcU	14-17 (One Season)
Career Record 152-	75 (Seven Seasons)
Assistant Coaches	
Jean Prioleau	Second Year
Bill Wuczynski	Second Year
Eric Haut	Second Year
2008-09 Overall Record	14-17
2008-09 Conference Record (Fini	sh) 10-5 (7th)
Postseason	N/A
Final AP/USA Today Ranking	
Letterwinners R/L	6/4
Series vs. Colorado State	9-6
Media Relations Contact	Joe Monaco
E-mail	j.monaco@tcu.edu
Office Phone	817/257-5378
Fax	817/257-7964
Website	.www.GoFrogs.com



Jim Christian Head Coach

Head (Coach
TCU	Roste

No.	Name	Pos.	Yr.	Ht.	Wt.
2	Xavier Roberson	G	FR	6-2	200
5	Ronnie Moss	G	S0	6-2	210
10	Hank Thorns	G	JR	5-9	160
12	Logan Lancon	F	S0	6-6	215
13	Edvinas Ruzgas	G	SR	6-6	215
15	Zvonko Buljan	F	SR	6-9	235
21	Nikola Cerina	F	FR	6-9	240
22	Keion Mitchem	G	SR	5-10	175
24	Kevin Butler	F	S0	6-5	210
25	Greg Hill	G	JR	6-2	215
30	Marin Bavcevic	G	S0	6-0	175
33	Garlon Green	F	FR	6-7	210
45	Cheick Kone	C	S0	6-10	240

2009-10 Schedule

MID-AMERICA CHRISTIAN

Nov. 13

Nov. 16	vs. Cal State Northridge %
Nov. 21	At Nebraska
Nov. 23	TBA %
Nov. 24	TBA %
Nov. 25	TBA %
Nov. 27	TBA %
Nov. 28	LOUISIANA TECH
Nov. 29	LOUISIANA TECH
Dec. 2	At SMU
Dec. 8	TEXAS TECH
Dec. 12	At Wichita State
	ST. GREGORY'S
Dec. 23	At Houston
Dec. 30	NORTHERN COLORADO
Jan. 2	RICE
Jan. 6	AIR FORCE *
Jan. 9	At Utah *
Jan. 12	WYOMING *
Jan. 16	At San Diego State *
Jan. 20	UT PAN AMERICAN
Jan. 23	UNLV *
Jan. 27	At Colorado State *
Jan. 30	NEW MEXICO *
Feb. 2	At Brigham Young *
Feb. 6	At Air Force *
Feb. 10	UTAH *
Feb. 13	At Wyoming *
Feb. 16	SAN DIEGO STATE *
Feb. 24	At UNLV *
7.7	COLORADO STATE *
March 3	At New Mexico *
March 6	BRIGHAM YOUNG *
March 10-13	Mountain West Tournament

Home games in CAPS % - Preseason NIT * Mountain West game



San Diego State Aztecs

Saturday, Jan. 30, 2010 | 4 p.m. MT Fort Collins, Colo. | Moby Arena (8,745) Television: The Mtn.

Wednesday, March 3, 2010 | 8:30 p.m. MT San Diego, Calif. | Viejas Arena (12,414) Television: The Mtn.



Steve Fisher Head Coach

Billy White | Forward

		Junior
tate	Roster	

San	Diego State Roster				
No.	Name	Pos.	Yr.	Ht.	Wt.
0	Alec Williams	F	FR	6-6	230
2	Tim Island	G	SR	6-4	207
3	Tyrone Shelley	G	S0	6-5	217
4	Malcolm Thomas	F	JR	6-9	220
5	Brian Carlwell	С	JR	6-10	296
10	Bryan Horton	G	S0	6-1	196
15	Kawhi Leonard	F	FR	6-6	210
20	Jason Deutchman	G	JR	6-6	210
22	Chase Tapley	G	FR	6-2	185
23	D.J. Gay	G	JR	6-0	155
24	Tim Shelton	F	S0	6-7	241
32	Billy White	F	JR	6-8	226
33	Eric Lawton	G	FR	6-1	160
40	Kelvin Davis	G	SR	6-3	215
42	Mehdi Cheriet	F	SR	6-8	212

2009-10 Schedule

Nov. 3	CAL BAPTIST (exh.)
Nov. 10	POINT LOMA NAZARENE (exh.
Nov. 14	UC SAN DIEGO (exh.)
Nov. 16	At Saint Mary's
Nov. 19	SANTA CLARA
Nov. 23	At Fresno State
Nov. 25	At Pacific Stockton
Nov. 28	NORTHERN ARIZONA
Dec. 2	At San Diego
Dec. 5	At UC Santa Barbara
Dec. 9	CAL STATE FULLERTON
Dec. 12	ARIZONA
Dec. 19	At Arizona State
Dec. 22	At Drake
Dec. 29	UC RIVERSIDE
Dec. 31	POMONA-PITZER
Jan. 5 Tue.	NEW MEXICO *
Jan. 9 Sat.	At Wyoming *
Jan. 13	At UNLV *
Jan. 16	Texas Christian*
Jan. 19	At Utah *
Jan. 23	BRIGHAM YOUNG *
Jan. 30	At Colorado State *
Feb. 2	AIR FORCE *
Feb. 6	At New Mexico *
Feb. 10	WYOMING *
Feb. 13	UNLV *
Feb. 16	At TCU *
Feb. 20	UTAH *
Feb. 24	At Brigham Young *
March 3	COLORADO STATE *
March 6	At Air Force *
March 10-13	Mountain West Tournament

Home games in CAPS

* Mountain West Conference game

Utah Runnin' Utes

Wednesday, Feb. 3, 2010 | 6 p.m. MT Salt Lake City, Utah | Huntsman Center (15,000) Television: The Mtn.

Saturday, March 6, 2010 | 1:30 p.m. MT Fort Collins, Colo. | Moby Arena (8,745) Television: The Mtn.

Quick Facts

Location	Salt Lake City, Utah
Founded	1850
Enrollment	29,019
Nickname	Utes
Colors	Crimson and White
Arena (Capacity)	.Huntsman Center (15,000)
	Mountain West
President	Dr. Michael K. Young
	Dr. Chris Hill
Head Coach	
Jim Boylen	Third Year (Maine, 87)
Record at Utah	42-25 (Two Seasons)
Career Record	42-25 (14 Seasons)
Assistant Coaches	
Jeff Smith	Third Year
	Third Year Second Year
Barrett Peery	
Barrett PeeryStan Johnson	Second Year
Barrett Peery Stan Johnson 2008-09 Overall Record	Second Year Second Year
Barrett Peery Stan Johnson2008-09 Overall Record 2008-09 Conference Reco	Second YearSecond Year24-10
Barrett Peery	Second Year Second Year 24-10 ord (Finish)12-4 (T-1st)
Barrett Peery	Second Year Second Year 24-10 Ord (Finish)12-4 (T-1st) NCAA First Round
Barrett Peery	Second Year Second Year 24-10 Ord (Finish)12-4 (T-1st)NCAA First Round ing25/NR
Barrett Peery	Second Year Second Year 24-10 ord (Finish)12-4 (T-1st)NCAA First Round ing25/NR
Barrett Peery	Second Year Second Year 24-10 ord (Finish)12-4 (T-1st)NCAA First Round ing25/NR 4/4 98-43
Barrett Peery	Second Year Second Year 24-10 ord (Finish)12-4 (T-1st)NCAA First Round ing25/NR 4/4
Barrett Peery	Second Year Second Year 24-10 ord (Finish)12-4 (T-1st)NCAA First Round ing25/NR 4/4 98-43Kyle Harris







Luka Drca Senior | Guard

Utah	Roster				
No.	Name	Pos.	Yr.	Ht.	Wt.
0	Chris Hines	G	RS-FR	6-1	180
1	Jay Watkins	F	JR	6-7	210
2	Jace Tavita	G	SO	6-4	205
3	Marshall Henderson	G	FR	6-2	175
5	Luka Drca	G	SR	6-5	205
10	Tre Smith	G	SO	5-10	170
13	Matt Read	F	JR	6-9	230
14	Kim Tillie	F	SR	6-11	230
15	Carlon Brown	G	JR	6-5	205
30	Ricky Shoff	G	JR	6-2	195
32	Shawn Glover	G/F	FR	6-6	190
41	Jeremy Olsen	F	FR	6-10	235
42	Jayson Washburn	C	RS-FR	7-0	220
45	Jordan Cyphers	G	S0	6-4	190
51	David Foster	C	S0	7-3	255

2009-10 Schedule

2009-10 30116	uuie
Nov. 7	FINDLAY (exh.)
Nov. 13	IDAH0
Nov. 18	UTAH STATE
Nov. 21	SOUTHERN %
Nov. 24	SEATTLE %
Nov. 27	vs. Illinois %
Nov. 28	Bradley/Oklahoma State %
Dec. 2	At Weber State %
Dec. 5	IDAHO STATE %
Dec. 9	MICHIGAN %
Dec. 12	OKLAHOMA %
Dec. 19	ILLINOIS STATE
Dec. 23	At Pepperdine
Dec. 29	TEXAS-SAN ANTONIO
Jan. 2	At LSU
Jan. 9	TEXAS CHRISTIAN *
Jan. 13	At New Mexico *
Jan. 16	At UNLV *
Jan. 19	SAN DIEGO STATE *
Jan. 23	AIR FORCE *
Jan. 27	At Wyoming *
Jan. 30	At BYU *
Feb. 3	COLORADO STATE *
Feb. 10	At Texas Christian *
Feb. 13	NEW MEXICO *
Feb. 17	UNLV *
Feb. 20	At San Diego State *
Feb. 24	At Air Force *
Feb. 27	WYOMING *
March 3	BRIGHAM YOUNG *
March 6	At Colorado State *

Home games in CAPS % - Las Vegas Invitational * Mountain West game

March 10-13

Mountain West Tournament



2008-09 Review

76 2008-09 Season Review

77 2008-09 Results 78 2008-09 Statistics 79-86 2008-09 Box Scores

2007-08 Season Review



wo years into the Tim Miles era in Fort Collins, the Colorado State men's basketball program appears headed down the right path.

And following the 2008-09 season, which saw the Rams post a record of 9-22 against a stacked Mountain West Conference, which saw six of its nine teams playing in postseason action last March, the Rams have a solid group of core players returning for this season, as well as an excellent recruiting class headed for Moby Arena.

"Turning this program around is what I was hired to do and it's something I believe we can do," said Miles. "There have been more obstacles than I originally thought, but the support of our athletic department, along with the dedication of our coaching staff and student-athletes, will lead us where we want to go. I feel very positive about the direction of this program."

In addition to the return of several key players from 2008-09, the Rams will add an influx of talent this fall when practice begins. Forward Greg Smith from Ralston, Neb., will join CSU as a freshman, after leading his team to a Nebraska state title last March. In the title game, Smith posted 23 points and 10 rebounds. Also signing National Letters of Intent to join CSU are Pierce Hornung, a 6-5 forward from Ralston Valley High School and Trevor Williams, a 7-0 center from Denver Lutheran High School.

"We are extremely excited about our class for this year," said Miles. "We are thrilled to add these young guys to our program. They all bring the energy, passion and ability to help CSU basketball reach its goals. We are not only excited about their talents, but also the fact they are invested in CSU and our mission to bring this program to the top of the MWC."


Those young, talented newcomers expect to fit in alongside the returning core, led by a strong rising junior class and sophomore-to-be Jesse Carr. The Rams will return starters Andy Ogide (10.2 points and team-high 5.8 rebounds) and Andre McFarland (team-high 55 three-pointers), along with key reserves Travis Franklin (6.5 points and 3.6 rebounds) and Adam Nigon (2.6 points, 27 steals in 28 games played). Carr, who ranked third in the conference in scoring among freshmen in 2008-09 (8.8 points, team-high 63 assists in 25 games played), will return to the Rams at a guard position after an outstanding freshman campaign. Three seniors should highlight the Rams' roster with the return of Harvey Perry (11 starts), Mame Bocar Ba (2.5 rebounds in 11.6 minutes per game), and walk-on Arin Dunn (2.9 points in 14 games), who played major minutes for the Rams in the latter part of the season.

This offseason was a busy one for Miles, who traveled across the country on recruiting trips, something he did for a large portion of the season.

"Going out and seeing kids playing in their hometowns and against good competition is a very important part of the recruiting process," said Miles. "It's what is necessary right now for us to find out what we need to about the kids we want to bring into this program."

After watching his former team, the North Dakota State Bison, capture the Summit League title in dramatic fashion and earn the conference's automatic bid to the 2009 NCAA tournament in its first season as a Division I eligible team, Miles remains confident that the same is possible at Colorado State. During his time at NDSU, Miles turned around a program that went 11-15 in his first season, to 20-8 in hist last, 2006-07.

Turning around a program is something that Miles has done every place he has been, and is something he is continuing to do at Colorado State. Despite some bumps in the road and some rough patches along the way, Miles is changing the culture at CSU and has history on his side.




2008-09 ScheduleResults

RECORD:	OVERALL	HOME	AWAY	NEUTRAL
ALL GAMES	9-22	6-9	2-11	1-2
CONFERENCE	4-12	3-5	1-7	0-0
NON-CONFERENCE	5-10	3-4	1-4	1-2

11-14-08 MONTANA	Date	Opponent		Score		Att.	High Points	High Rebounds
11-22-08	11-14-08	MONTANA	W	85-55		2964	(20)OGIDE, Andy	(14)OGIDE, Andy
11-24-08	11-18-08	NORTHERN COLORADO	W	85-74		3136	(31)WALKER, Marcus	(9)OGIDE, Andy
11-24-08 SAINT MARTIN'S 76-83 L 2104 (23)McFARLANĎ, Andre (10)McFARLAND, Andre (11-26-08 NEW ORLEANS W 78-60 2687 (22)OGIDE, Andy (12)OGIDE, Andy (12)	11-22-08	MINNESOTA		71-72	L	5956	(16)McFARLAND, Andre	(9)OGIDE, Andy
11-26-08							(16)OGIDE, Andy	
11-29-08	11-24-08	SAINT MARTIN'S		76-83	L	2104	(23)McFARLAND, Andre	(10)McFARLAND, Andre
12-02-08	11-26-08	NEW ORLEANS	W	78-60		2687	(22)OGIDE, Andy	(12)OGIDE, Andy
12-06-08	11-29-08	at Univ. San Francisco		63-65	L	2052	(22)WALKER, Marcus	(9)OGIDE, Andy
12-10-08	12-02-08	NEVADA		76-82	L	2556	(18)FRANKLIN, Travis	(7)SIMMONS, Josh
12-14-08 STANFORD 63-74 L 2933 (15)WALKER, Marcus (10)OGIDE, Andy 12-20-08 at Denver 55-66 L 3692 (11)FRANKLIN, Travis (7)McFARLAND, Andre 12-27-08 at Hawai'i W 74-58 6257 (16)WALKER, Marcus (7)FRANKLIN, Travis 12-29-08 vs Vermont W 82-76 (26)WALKER, Marcus (9)McFARLAND, Andre 12-30-08 vs Buffalo 53-67 L 5664 (12)WALKER, Marcus (6)OGIDE, Andy (01-03-09 *at TCU 67-81 L 3101 (23)GARDNER, Willis (5)FRANKLIN, Travis (5)OGIDE, Andy (1-10-09 *BYU 60-86 L 2958 (12)WALKER, Marcus (5)OGIDE, Andy (5)OGIDE, Andy (1-10-09 *UNLV W 71-69 2757 (18)OGIDE, Andy (10)OGIDE, Andy (1-10-09 *at Utah 66-82 L 10235 (19)OGIDE, Andy (10)OGIDE, Andy (1-10-09 *at Wyoming Cowboys 74-83 L 7014 (21)CARR, Jesse (5)McFARLAND, Andre 01-28-09 *at Weyoming Cowboys 74-83 L 7014 (21)CARR, Jesse (5)McFARLAND, Andre 01-31-09 *SAN DIEGO STATE 59-78 L 4009 (12)WALKER, Marcus (5)FRANKLIN, Travis (1-20-09 *at BYU 60-94 L 11772 (19)WALKER, Marcus (5)OGIDE, Andy (7)PERRY, Harvey (1-10-09 *at BYU 60-94 L 11772 (19)WALKER, Marcus (5)COGIDE, Andy (1-20-09 *at BYU 60-94 L 11772 (19)WALKER, Marcus (5)COGIDE, Andy (1-10-09 *at BYU 60-94 L 11772 (19)WALKER, Marcus (5)COGIDE, Andy (1-18-09 *at WILV 70-89 L 13529 (18)WALKER, Marcus (5)COGIDE, Andy (1-18-09 *at A)COGIDE, AND (1-18-09 *at A)COGIDE,	12-06-08	at Boise State		76-85	L	3810	(15)VANDERVIEREN, Dan	(12)VANDERVIEREN, Dan
12-20-08	12-10-08	at Colorado		56-75	L	5963	(16)VANDERVIEREN, Dan	(9)FRANKLIN, Travis
12-27-08 at Hawai'i W 74-58 6257 (16)WALKER, Marcus (7)FRANKLIN, Travis 12-29-08 vs Vermont W 82-76 (26)WALKER, Marcus (9)McFARLAND, Andre 12-30-08 vs Buffalo 53-67 L 5664 (12)WALKER, Marcus (6)OGIDE, Andy 01-03-09 *at TCU 67-81 L 3101 (23)GARDNER, Willis (5)FRANKLIN, Travis (5)McFARLAND, Andre (5)OGIDE, Andy (1-10-09 *BYU 60-86 L 2958 (12)WALKER, Marcus (5)OGIDE, Andy (6)OGIDE, Andy 01-10-09 *BYU 60-86 L 2958 (12)WALKER, Marcus (5)OGIDE, Andy (7)PERRY, Harvey 01-14-09 *UNLV W 71-69 2757 (18)OGIDE, Andy (7)PERRY, Harvey 01-17-09 *at Utah 66-82 L 10235 (19)OGIDE, Andy (10)OGIDE, Andy 01-20-09 *alk FORCE W 67-56 3266 (17)CARR, Jesse (7)FRANKLIN, Travis 01-24-09 *at New Mexico 50-68 L 13157 (15)CARR, Jesse (6)McFARLAND, Andre 01-31-09 *at New Mexico 50-68 L 13157 (15)CARR, Jesse (6)McFARLAND, Andre 01-31-09 *TCU W 71-65	12-14-08	STANFORD		63-74	L	2933	(15)WALKER, Marcus	(10)OGIDE, Andy
12-27-08 at Hawai'i W 74-58 6257 (16)WALKER, Marcus (7)FRANKLIN, Travis 12-29-08 vs Vermont W 82-76 (26)WALKER, Marcus (9)McFARLAND, Andre 12-30-08 vs Buffalo 53-67 L 5664 (12)WALKER, Marcus (6)OGIDE, Andy 01-03-09 *at TCU 67-81 L 3101 (23)GARDNER, Willis (5)FRANKLIN, Travis (5)McFARLAND, Andre (5)OGIDE, Andy (1-10-09 *BYU 60-86 L 2958 (12)WALKER, Marcus (5)OGIDE, Andy (6)OGIDE, Andy 01-10-09 *BYU 60-86 L 2958 (12)WALKER, Marcus (5)OGIDE, Andy (7)PERRY, Harvey 01-14-09 *UNLV W 71-69 2757 (18)OGIDE, Andy (7)PERRY, Harvey 01-17-09 *at Utah 66-82 L 10235 (19)OGIDE, Andy (10)OGIDE, Andy 01-20-09 *alk FORCE W 67-56 3266 (17)CARR, Jesse (7)FRANKLIN, Travis 01-24-09 *at New Mexico 50-68 L 13157 (15)CARR, Jesse (6)McFARLAND, Andre 01-31-09 *at New Mexico 50-68 L 13157 (15)CARR, Jesse (6)McFARLAND, Andre 01-31-09 *TCU W 71-65	12-20-08	at Denver		55-66	L	3692	(11)FRANKLIN, Travis	(7)McFARLAND, Andre
12-30-08	12-27-08	at Hawai`i	W	74-58				(7)FRANKLIN, Travis
Table Tabl	12-29-08	vs Vermont	W	82-76			(26)WALKER, Marcus	(9)McFARLAND, Andre
(5)McFARLAND, Andre (5)OGIDE, Andy 01-10-09 *BYU 60-86 L 2958 (12)WALKER, Marcus (8)OGIDE, Andy 01-14-09 *UNLV W 71-69 2757 (18)OGIDE, Andy 01-17-09 *at Utah 66-82 L 10235 (19)OGIDE, Andy (10)OGIDE, Andy 01-20-09 *AIR FORCE W 67-56 3266 (17)CARR, Jesse (7)FRANKLIN, Travis 01-24-09 *at Wyoming Cowboys 74-83 L 7014 (21)CARR, Jesse (6)McFARLAND, Andre 01-28-09 *at New Mexico 50-68 L 13157 (15)CARR, Jesse (5)McFARLAND, Andre 01-31-09 *SAN DIEGO STATE 59-78 L 4009 (12)WALKER, Marcus (5)FRANKLIN, Travis 02-07-09 *TCU W 71-65 2707 (20)WALKER, Marcus (7)PERRY, Harvey 02-11-09 *at BYU 60-94 L 11772 (19)WALKER, Marcus (5)OGIDE, Andy 02-14-09 *at UNLV 70-89 L 13529 (18)WALKER, Marcus (6)OGIDE, Andy 01-18-09 *UTAH 79-89 LOT 2246 (22)WALKER, Marcus (7)GARDNER, Willis 02-21-09 *at Air Force W 71-66 3675 (20)WALKER, Marcus (6)GARDNER, Willis 02-22-09 *WYOMING COWBOYS 79-81 LOT 3023 (33)WALKER, Marcus (8)FRANKLIN, Travis 03-04-09 *at San Diego State 59-68 L 5350 (24)WALKER, Marcus (8)FRANKLIN, Travis	12-30-08	vs Buffalo		53-67	L	5664	(12)WALKER, Marcus	(6)OGIDE, Andy
Company	01-03-09	*at TCU		67-81	L	3101	(23)GARDNER, Willis	(5)FRANKLIN, Travis
01-10-09 *BYU 60-86 L 2958 (12)WALKER, Marcus (8)OGIDE, Andy 01-14-09 *UNLV W 71-69 2757 (18)OGIDE, Andy (7)PERRY, Harvey 01-17-09 *at Utah 66-82 L 10235 (19)OGIDE, Andy (10)OGIDE, Andy 01-20-09 *AIR FORCE W 67-56 3266 (17)CARR, Jesse (7)FRANKLIN, Travis 01-24-09 *at Wyoming Cowboys 74-83 L 7014 (21)CARR, Jesse (6)McFARLAND, Andre 01-28-09 *at New Mexico 50-68 L 13157 (15)CARR, Jesse (5)McFARLAND, Andre 01-31-09 *SAN DIEGO STATE 59-78 L 4009 (12)WALKER, Marcus (5)FRANKLIN, Travis 01-24-09 *at BYU W 71-65 2707 (20)WALKER, Marcus (7)PERRY, Harvey 02-11-09 *at BYU 60-94 L 11772 (19)WALKER, Marcus (5)OGIDE, Andy 02-14-09 *at UNLV 70-89 L 13529 (18)WALKER, Marcus (6)OGIDE, Andy 01-18-09 *UTAH 79-89 LOT 2246 (22)WALKER, Marcus (7)GARDNER, Willis 02-21-09 *at Air Force W 71-66 3675 (20)WALKER, Marcus (6)GARDNER, Willis 02-25-09 *WYOMING COWBOYS 79-81 LOT 3023 (33)WALKER, Marcus (10)PERRY, Harvey 03-04-09 *at San Diego State 59-68 L 5350 (24)WALKER, Marcus (8)FRANKLIN, Travis								(5)McFARLAND, Andre
12 OGIDE, Andy 14 OGIDE, Andy 17 OFERRY, Harvey 18 OFERRY, Harvey 18 OFERRY, Harvey 19 OFERRY, Harvey 19 OFERRY, Harvey 10 OFERRY,								(5)OGIDE, Andy
01-14-09 *UNLV W 71-69 2757 (18)OGIDE, Andy (7)PERRY, Harvey 01-17-09 *at Utah 66-82 L 10235 (19)OGIDE, Andy (10)OGIDE, Andy 01-20-09 *AIR FORCE W 67-56 3266 (17)CARR, Jesse (7)FRANKLIN, Travis 01-24-09 *at Wyoming Cowboys 74-83 L 7014 (21)CARR, Jesse (6)McFARLAND, Andre 01-28-09 *at New Mexico 50-68 L 13157 (15)CARR, Jesse (5)McFARLAND, Andre 01-31-09 *SAN DIEGO STATE 59-78 L 4009 (12)WALKER, Marcus (5)FRANKLIN, Travis 02-07-09 *TCU W 71-65 2707 (20)WALKER, Marcus (7)PERRY, Harvey 02-11-09 *at BYU 60-94 L 11772 (19)WALKER, Marcus (5)OGIDE, Andy 02-14-09 *at UNLV 70-89 L 13529 (18)WALKER, Marcus (6)OGIDE, Andy 01-18-09 *UTAH 79-89 LOT 2246 (22)WALKER, Marcus (6)GARDNER, Willis 02-21-09 *at Air Force W 71-66 3675 (20)WALKER, Marcus	01-10-09	*BYU		60-86	L	2958	(12)WALKER, Marcus	(8)OGIDE, Andy
01-17-09 *at Utah 66-82 L 10235 (19)OGIDE, Andy (10)OGIDE, Andy 01-20-09 *AIR FORCE W 67-56 3266 (17)CARR, Jesse (7)FRANKLIN, Travis 01-24-09 *at Wyoming Cowboys 74-83 L 7014 (21)CARR, Jesse (6)McFARLAND, Andre 01-28-09 *at New Mexico 50-68 L 13157 (15)CARR, Jesse (5)McFARLAND, Andre 01-31-09 *SAN DIEGO STATE 59-78 L 4009 (12)WALKER, Marcus (5)FRANKLIN, Travis 02-07-09 *TCU W 71-65 2707 (20)WALKER, Marcus (7)PERRY, Harvey 02-11-09 *at BYU 60-94 L 11772 (19)WALKER, Marcus (5)OGIDE, Andy 02-14-09 *at UNLV 70-89 L 13529 (18)WALKER, Marcus (6)OGIDE, Andy 01-18-09 *UTAH 79-89 LOT 2246 (22)WALKER, Marcus (7)GARDNER, Willis 02-21-09 *at Air Force W 71-66 3675 (20)WALKER, Marcus (6)OGIDE, Andy 02-28-09 *NEW MEXICO 79-81 LOT 3023 (33)WALKER, Ma							(12)OGIDE, Andy	•
01-17-09 *at Utah 66-82 L 10235 (19)OGIDE, Andy (10)OGIDE, Andy 01-20-09 *AIR FORCE W 67-56 3266 (17)CARR, Jesse (7)FRANKLIN, Travis 01-24-09 *at Wyoming Cowboys 74-83 L 7014 (21)CARR, Jesse (6)McFARLAND, Andre 01-28-09 *at New Mexico 50-68 L 13157 (15)CARR, Jesse (5)McFARLAND, Andre 01-31-09 *SAN DIEGO STATE 59-78 L 4009 (12)WALKER, Marcus (5)FRANKLIN, Travis 02-07-09 *TCU W 71-65 2707 (20)WALKER, Marcus (7)PERRY, Harvey 02-11-09 *at BYU 60-94 L 11772 (19)WALKER, Marcus (5)OGIDE, Andy 02-14-09 *at UNLV 70-89 L 13529 (18)WALKER, Marcus (6)OGIDE, Andy 01-18-09 *UTAH 79-89 LOT 2246 (22)WALKER, Marcus (7)GARDNER, Willis 02-21-09 *at Air Force W 71-66 3675 (20)WALKER, Marcus (6)OGIDE, Andy 02-25-09 *WYOMING COWBOYS 79-81 LOT 3023 (33)WALKE	01-14-09	*UNLV	W	71-69		2757	(18)OGIDE, Andy	(7)PERRY, Harvey
01-24-09 *at Wyoming Cowboys 74-83 L 7014 (21)CARR, Jesse (6)McFARLAND, Andre 01-28-09 *at New Mexico 50-68 L 13157 (15)CARR, Jesse (5)McFARLAND, Andre 01-31-09 *SAN DIEGO STATE 59-78 L 4009 (12)WALKER, Marcus (5)FRANKLIN, Travis 02-07-09 *TCU W 71-65 2707 (20)WALKER, Marcus (7)PERRY, Harvey 02-11-09 *at BYU 60-94 L 11772 (19)WALKER, Marcus (5)OGIDE, Andy 02-14-09 *at UNLV 70-89 L 13529 (18)WALKER, Marcus (6)OGIDE, Andy 01-18-09 *UTAH 79-89 LOT 2246 (22)WALKER, Marcus (7)GARDNER, Willis 02-21-09 *at Air Force W 71-66 3675 (20)WALKER, Marcus (6)GARDNER, Willis 02-25-09 *WYOMING COWBOYS 79-82 L 5556 (19)OGIDE, Andy (6)PERRY, Harvey 02-28-09 *NEW MEXICO 79-81 LOT 3023 (33)WALKER, Marcus (10)PERRY, Harvey 03-04-09 *at San Diego State 59-68 L <	01-17-09	*at Utah		66-82	L			(10)OGIDE, Andy
01-28-09 *at New Mexico 50-68 L 13157 (15)CARR, Jesse (5)McFARLAND, Andre 01-31-09 *SAN DIEGO STATE 59-78 L 4009 (12)WALKER, Marcus (5)FRANKLIN, Travis 02-07-09 *TCU W 71-65 2707 (20)WALKER, Marcus (7)PERRY, Harvey 02-11-09 *at BYU 60-94 L 11772 (19)WALKER, Marcus (5)OGIDE, Andy 02-14-09 *at UNLV 70-89 L 13529 (18)WALKER, Marcus (6)OGIDE, Andy 01-18-09 *UTAH 79-89 LOT 2246 (22)WALKER, Marcus (7)GARDNER, Willis 02-21-09 *at Air Force W 71-66 3675 (20)WALKER, Marcus (6)GARDNER, Willis 02-25-09 *WYOMING COWBOYS 79-82 L 5556 (19)OGIDE, Andy (6)OGIDE, Andy (6)PERRY, Harvey 02-28-09 *NEW MEXICO 79-81 LOT 3023 (33)WALKER, Marcus (10)PERRY, Harvey 03-04-09 *at San Diego State 59-68 L 5350 (24)WALKER, Marcus (8)FRANKLIN, Travis	01-20-09	*AIR FORCE	W	67-56		3266	(17)CARR, Jesse	(7)FRANKLIN, Travis
01-31-09 *SAN DIEGO STATE 59-78 L 4009 (12)WALKER, Marcus (5)FRANKLIN, Travis (5)OGIDE, Andy (12)GARDNER, Willis (12)GARDNER, Warcus (12)GARDNER,	01-24-09	*at Wyoming Cowboys		74-83	L	7014	(21)CARR, Jesse	(6)McFARLAND, Andre
(12)GARDNER, Willis (5)OGIDE, Andy 02-07-09 *TCU W 71-65 2707 (20)WALKER, Marcus (7)PERRY, Harvey 02-11-09 *at BYU 60-94 L 11772 (19)WALKER, Marcus (5)OGIDE, Andy 02-14-09 *at UNLV 70-89 L 13529 (18)WALKER, Marcus (6)OGIDE, Andy 01-18-09 *UTAH 79-89 LOT 2246 (22)WALKER, Marcus (7)GARDNER, Willis 02-21-09 *at Air Force W 71-66 3675 (20)WALKER, Marcus (6)GARDNER, Willis 02-25-09 *WYOMING COWBOYS 79-82 L 5556 (19)OGIDE, Andy (6)OGIDE, Andy 02-28-09 *NEW MEXICO 79-81 LOT 3023 (33)WALKER, Marcus (10)PERRY, Harvey 03-04-09 *at San Diego State 59-68 L 5350 (24)WALKER, Marcus (8)FRANKLIN, Travis	01-28-09	*at New Mexico		50-68	L	13157	(15)CARR, Jesse	(5)McFARLAND, Andre
02-07-09 *TCU W 71-65 2707 (20)WALKER, Marcus (7)PERRY, Harvey 02-11-09 *at BYU 60-94 L 11772 (19)WALKER, Marcus (5)OGIDE, Andy 02-14-09 *at UNLV 70-89 L 13529 (18)WALKER, Marcus (6)OGIDE, Andy 01-18-09 *UTAH 79-89 LOT 2246 (22)WALKER, Marcus (7)GARDNER, Willis 02-21-09 *at Air Force W 71-66 3675 (20)WALKER, Marcus (6)GARDNER, Willis 02-25-09 *WYOMING COWBOYS 79-82 L 5556 (19)OGIDE, Andy (6)OGIDE, Andy 02-28-09 *NEW MEXICO 79-81 LOT 3023 (33)WALKER, Marcus (10)PERRY, Harvey 03-04-09 *at San Diego State 59-68 L 5350 (24)WALKER, Marcus (8)FRANKLIN, Travis	01-31-09	*SAN DIEGO STATE		59-78	L	4009	(12)WALKER, Marcus	(5)FRANKLIN, Travis
02-11-09 *at BYU 60-94 L 11772 (19)WALKER, Marcus (5)OGIDE, Andy 02-14-09 *at UNLV 70-89 L 13529 (18)WALKER, Marcus (6)OGIDE, Andy 01-18-09 *UTAH 79-89 LOT 2246 (22)WALKER, Marcus (7)GARDNER, Willis 02-21-09 *at Air Force W 71-66 3675 (20)WALKER, Marcus (6)GARDNER, Willis 02-25-09 *WYOMING COWBOYS 79-82 L 5556 (19)OGIDE, Andy (6)OGIDE, Andy 02-28-09 *NEW MEXICO 79-81 LOT 3023 (33)WALKER, Marcus (10)PERRY, Harvey 03-04-09 *at San Diego State 59-68 L 5350 (24)WALKER, Marcus (8)FRANKLIN, Travis							(12)GARDNER, Willis	(5)OGIDE, Andy
02-14-09 *at UNLV 70-89 L 13529 (18)WALKER, Marcus (6)OGIDE, Andy 01-18-09 *UTAH 79-89 LOT 2246 (22)WALKER, Marcus (7)GARDNER, Willis 02-21-09 *at Air Force W 71-66 3675 (20)WALKER, Marcus (6)GARDNER, Willis 02-25-09 *WYOMING COWBOYS 79-82 L 5556 (19)OGIDE, Andy (6)OGIDE, Andy 02-28-09 *NEW MEXICO 79-81 LOT 3023 (33)WALKER, Marcus (10)PERRY, Harvey 03-04-09 *at San Diego State 59-68 L 5350 (24)WALKER, Marcus (8)FRANKLIN, Travis	02-07-09	*TCU	W	71-65		2707	(20)WALKER, Marcus	(7)PERRY, Harvey
01-18-09 *UTAH 79-89 LOT 2246 (22)WALKER, Marcus (7)GARDNER, Willis 02-21-09 *at Air Force W 71-66 3675 (20)WALKER, Marcus (6)GARDNER, Willis 02-25-09 *WYOMING COWBOYS 79-82 L 5556 (19)OGIDE, Andy (6)OGIDE, Andy 02-28-09 *NEW MEXICO 79-81 LOT 3023 (33)WALKER, Marcus (10)PERRY, Harvey 03-04-09 *at San Diego State 59-68 L 5350 (24)WALKER, Marcus (8)FRANKLIN, Travis	02-11-09	*at BYU		60-94	L	11772	(19)WALKER, Marcus	(5)OGIDE, Andy
02-21-09 *at Air Force W 71-66 3675 (20)WALKER, Marcus (6)GARDNER, Willis 02-25-09 *WYOMING COWBOYS 79-82 L 5556 (19)OGIDE, Andy (6)OGIDE, Andy 02-28-09 *NEW MEXICO 79-81 LOT 3023 (33)WALKER, Marcus (10)PERRY, Harvey 03-04-09 *at San Diego State 59-68 L 5350 (24)WALKER, Marcus (8)FRANKLIN, Travis	02-14-09	*at UNLV		70-89	L			* *
02-21-09 *at Air Force W 71-66 3675 (20)WALKER, Marcus (6)GARDNER, Willis 02-25-09 *WYOMING COWBOYS 79-82 L 5556 (19)OGIDE, Andy (6)OGIDE, Andy 02-28-09 *NEW MEXICO 79-81 LOT 3023 (33)WALKER, Marcus (10)PERRY, Harvey 03-04-09 *at San Diego State 59-68 L 5350 (24)WALKER, Marcus (8)FRANKLIN, Travis	01-18-09	*UTAH		79-89	LOT	2246	(22)WALKER, Marcus	(7)GARDNER, Willis
02-25-09 *WYOMING COWBOYS 79-82 L 5556 (19)OGIDE, Andy (6)OGIDE, Andy 02-28-09 *NEW MEXICO 79-81 LOT 3023 (33)WALKER, Marcus (10)PERRY, Harvey 03-04-09 *at San Diego State 59-68 L 5350 (24)WALKER, Marcus (8)FRANKLIN, Travis	02-21-09	*at Air Force	W	71-66				• •
02-28-09 *NEW MEXICO 79-81 LOT 3023 (33)WALKER, Marcus (10)PERRY, Harvey 03-04-09 *at San Diego State 59-68 L 5350 (24)WALKER, Marcus (8)FRANKLIN, Travis	02-25-09	*WYOMING COWBOYS		79-82	L		. ,	. ,
02-28-09 *NEW MEXICO 79-81 LOT 3023 (33)WALKER, Marcus (10)PERRY, Harvey 03-04-09 *at San Diego State 59-68 L 5350 (24)WALKER, Marcus (8)FRANKLIN, Travis							· · · · · · · · · · · · · · · · · · ·	, , ,
03-04-09 *at San Diego State 59-68 L 5350 (24)WALKER, Marcus (8)FRANKLIN, Travis	02-28-09	*NEW MEXICO		79-81	LOT	3023	(33)WALKER, Marcus	. ,
3								. ,
OUT I TOUR VE AND LOUGE OF THE CONTROL OF THE CONTR	03-11-09	vs Air Force		67-71	L		(20)WALKER, Marcus	(6)WALKER, Marcus

* - Conference game

Attendance Summary	Games	Attend	Avg/Game
Home	15	48858	3257
Away	13	89607	6893
Neutral	3	10473	3491
Total	31	148938	4804





2008-09 Statistics

RECORD:	OVERALL	HOME	AWAY	NEUTRAL
ALL GAMES	9-22	6-9	2-11	1-2
CONFERENCE	4-12	3-5	1-7	0-0
NON-CONFERENCE	5-10	3-4	1-4	1-2

					Total	١.	3-Point		F-Throw Rebounds		unds											
##	Player	gp-gs	min	avg	fg-fga	pct	3fg-fga	pct	ft-fta	pct	off	def	tot	avg	pf	dq	а	to	blk	stl	pts	avg
04	WALKER, Marcus	27-18	868	32.1	163-397	.411	52-152	.342	84-107	.785	17	53	70	2.6	64	0	58	61	1	29	462	17.1
	Conference-Only	13-7	424	32.6	84-205	.410	26-77	.338	36-45	.800	7	22	29	2.2	31	0	27	28	1	15	230	17.7
32	OGIDE, Andy	30-30	753	25.1	121-242	.500	0-2	.000	63-92	.685	48	125	173	5.8	85	4	17	72	19	18	305	10.2
	Conference-Only	16-16	393	24.6	65-142	.458	0-1	.000	32-44	.727	20	57	77	4.8	48	2	9	34	10	8	162	10.1
43	GARDNER, Willis	27-25	850	31.5	91-206	.442	18-64	.281	60-78	.769	22	45	67	2.5	52	0	58	36	8	20	260	9.6
	Conference-Only	16-16	542	33.9	56-124	.452	10-37	.270	45-56	.804	16	25	41	2.6	30	0	33	19	7	15	167	10.4
11	CARR, Jesse	25-18	666	26.6	74-167	.443	33-96	.344	38-54	.704	10	38	48	1.9	64	3	63	50	3	23	219	8.8
	Conference-Only	11-11	315	28.6	40-86	.465	14-41	.341	13-19	.684	3	19	22	2.0	24	1	30	26	1	7	107	9.7
13	McFARLAND, Andre	31-31	878	28.3	83-208	.399	55-130	.423	38-47	.809	32	94	126	4.1	60	0	31	28	8	10	259	8.4
	Conference-Only	16-16	442	27.6	35-98	.357	24-67	.358	19-23	.826	10	44	54	3.4	29	0	17	10	6	4	113	7.1
01	FRANKLIN, Travis	28-2	504	18.0	53-119	.445	0-0	.000	75-110	.682	49	53	102	3.6	65	1	17	41	7	18	181	6.5
	Conference-Only	16-2	301	18.8	29-57	.509	0-0	.000	44-64	.688	26	31	57	3.6	41	0	10	26	5	10	102	6.4
54	VANDERVIEREN, Da	17-7	260	15.3	41-79	.519	0-0	.000	24-37	.649	27	40	67	3.9	40	3	8	29	10	5	106	6.2
	Conference-Only	3-0	26	8.7	4-6	.667	0-0	.000	3-7	.429	3	4	7	2.3	10	1	1	3	0	1	11	3.7
20	PERRY, Harvey	23-11	397	17.3	39-117	.333	17-49	.347	22-34	.647	35	63	98	4.3	52	1	33	30	6	13	117	5.1
	Conference-Only	13-5	259	19.9	27-74	.365	13-35	.371	14-22	.636	24	41	65	5.0	30	0	19	20	5	6	81	6.2
21	SIMMONS, Josh	15-2	224	14.9	23-60	.383	2-9	.222	24-34	.706	15	28	43	2.9	30	0	15	16	5	5	72	4.8
	Conference-Only	3-0	15	5.0	2-4	.500	0-0	.000	6-8	.750	0	1	1	0.3	3	0	0	1	0	0	10	3.3
40	DUNN, Arin	14-0	208	14.9	11-26	.423	9-15	.600	9-12	.750	1	19	20	1.4	17	0	10	10	0	8	40	2.9
	Conference-Only	13-0	185	14.2	10-23	.435	8-13	.615	4-5	.800	1	16	17	1.3	15	0	9	8	0	8	32	2.5
12	NIGON, Adam	28-7	391	14.0	25-59	.424	6-24	.250	17-23	.739	9	31	40	1.4	36	1	23	26	2	27	73	2.6
	Conference-Only	16-7	242	15.1	14-40	.350	1-14	.071	15-19	.789	3	21	24	1.5	21	0	14	18	2	20	44	2.8
44	BOCAR BA, Mame	22-4	256	11.6	11-38	.289	0-0	.000	21-33	.636	19	36	55	2.5	31	0	4	18	5	1	43	2.0
	Conference-Only	11-0	122	11.1	4-17	.235	0-0	.000	10-14	.714	12	21	33	3.0	15	0	2	10	3	0	18	1.6
15	ANNESE, Mike	6-0	13	2.2	2-4	.500	1-1	1.000	0-2	.000	0	0	0	0.0	3	0	1	1	0	3	5	0.8
	Conference-Only	3-0	5	1.7	2-2	1.000	1-1	1.000	0-0	.000	0	0	0	0.0	1	0	0	0	0	2	5	1.7
03	CLAYMAN, Flynn	4-0	5	1.3	0-0	.000	0-0	.000	0-0	.000	0	1	1	0.3	1	0	0	0	0	0	0	0.0
	Conference-Only	2-0	2	1.0	0-0	.000	0-0	.000	0-0	.000	0	1	1	0.5	0	0	0	0	0	0	0	0.0
33	LEBSACK, Michael	2-0	2	1.0	0-0	.000	0-0	.000	0-0	.000	1	0	1	0.5	0	0	1	0	0	0	0	0.0
	Conference-Only	2-0	2	1.0	0-0	.000	0-0	.000	0-0	.000	1	0	1	0.5	0	0	1	0	0	0	0	0.0
	Total	31	6275		737-1722	.428	193-542	.356	475-663	.716	344	678	1022	33.0	601	13	339	425	74	180	2142	69.1
	Conference-Only	16	3275		372-878	.424	97-286	.339	241-326	.739	157	325	482	30.1	298	4	172	205	40	96	1082	67.6
	Opponents	31	6276		820-1683	.487	214-576	.372	446-639	.698	304	732	1036	33.4	584	13	414	419	116	184	2300	74.2
	Conference-Only	16	3276		439-843	.521	125-298	.419	234-330	.709	140	392	532	33.2	297	8	242	216	59	98	1237	77.3

Score by Periods	1st	2nd	ОТ	OT2	Totals
Colorado State	971	1148	15	8	2142
Opponents	1056	1209	25	10	2300





Official Basketball Box Score -- Game Totals -- Final Statistics Montana vs Colorado State 11-14-08 7:00 PM at Moby Arena

Montana 55 • 0-1, 0-0 MWC

			Total	3-Ptr		Rebounds									
##	Player		FG-FGA	FG-FGA	FT-FTA	Off	Def	Tot	PF	TP	Α	TO	Blk	StI	Min
02	HASQUET, Jordan	f	3-11	1-3	0-4	1	3	4	1	7	0	2	0	0	26
44	MCGILLIS, Jack	f	2-7	0-2	1-3	0	1	1	4	5	4	2	1	1	24
41	QVALE, Brian	С	6-11	0-0	3-5	6	4	10	3	15	0	1	1	0	26
03	STAUDACHER, Ryan	g	6-10	2-4	0-0	0	3	3	2	14	0	1	0	0	29
05	ELGIN-TAYLOR, Ceylon	g	0-4	0-1	0-0	2	1	3	1	0	5	1	0	0	30
13	TAYLOR, Michael		3-6	1-2	0-0	0	0	0	1	7	0	0	0	0	14
22	STOCKTON, Shawn		1-1	0-0	0-0	0	0	0	2	2	0	0	0	0	5
23	JOHNSON, Anthony		1-6	0-1	1-2	1	0	1	0	3	1	3	0	0	13
24	SELVIG, Derek		1-1	0-0	0-0	0	2	2	4	2	0	1	0	0	14
33	BANNY, Vassy		0-2	0-2	0-0	0	1	1	1	0	0	1	0	0	7
40	SHARP, Kyle		0-2	0-0	0-0	1	1	2	3	0	1	1	0	0	12
	Team					3	3	6				1			
	Totals		23-61	4-15	5-14	14	19	33	22	55	11	14	2	1	200

FG % 1st Half: 8-29 27.6% 2nd half: 15-32 46.9% 3FG % 1st Half: 1-7 14.3% 2nd half: 3-8 37.5% FT % 1st Half: 3-6 50.0% 2nd half: 2-8 25.0%

Rebounds

Total 3-Ptr

							rtobourido								
##	Player		FG-FGA	FG-FGA	FT-FTA	Off	Def	Tot	PF	TP	Α	TO	Blk	StI	Min
13	McFARLAND, Andre	f	3-5	3-5	0-0	0	2	2	2	9	0	0	0	1	24
32	OGIDE, Andy	f	6-8	0-0	8-10	5	9	14	1	20	2	1	2	0	29
04	WALKER, Marcus	g	6-12	1-5	4-4	0	2	2	1	17	3	1	0	2	23
20	PERRY, Harvey	g	3-9	0-2	1-2	3	1	4	1	7	2	0	0	2	19
43	GARDNER, Willis	g	5-8	0-2	0-0	0	3	3	1	10	0	1	0	0	29
01	FRANKLIN, Travis		0-0	0-0	0-0	0	1	1	0	0	0	1	0	0	4
03	CLAYMAN, Flynn		0-0	0-0	0-0	0	0	0	1	0	0	0	0	0	3
11	CARR, Jesse		2-3	1-2	9-10	1	5	6	2	14	2	2	0	1	20
12	NIGON, Adam		0-2	0-1	0-0	0	1	1	0	0	0	1	0	0	15
15	ANNESE, Mike		0-1	0-0	0-2	0	0	0	0	0	0	0	0	0	3
21	SIMMONS, Josh		0-1	0-0	0-0	0	1	1	0	0	0	0	0	0	5
44	BOCAR BA, Mame		0-2	0-0	2-4	0	3	3	1	2	1	0	1	1	18
54	VANDERVIEREN, Dan		3-3	0-0	0-0	1	1	2	5	6	0	0	0	0	8
	Team					0	1	1				1			
	Totals		28-54	5-17	24-32	10	30	40	15	85	10	8	3	7	200

FG % 1st Half: 15-30 50.0% 2nd half: 13-24 54.2% 3FG % 1st Half: 4-10 40.0% 2nd half: 15-7 14.3% FT % 1st Half: 5-5 100.0% 2nd half: 19-27 70.4%

Total 3-Ptr

Officials: Bill Gracey, Rosevelt Brown, Doran Gotschal Technical fouls: Montana-None. Colorado State-None. Attendance: 2964

Score by periods 1st 2nd Total 20 35 **55** 39 46 **85** Colorado State

Official Basketball Box Score Game Totals Final Statistics Northern Colorado vs Colorado State
11-18-08 7:00 PM MT at Moby Arena

Northern Colorado 74 • 0-2

			i otai	3-Ptr		Re	boun	as							
##	Player		FG-FGA	FG-FGA	FT-FTA	Off	Def	Tot	PF	TP	Α	TO	Blk	StI	Min
22	BANKS, Jabril	f	3-4	0-0	5-7	2	1	3	3	11	0	2	0	1	28
34	MASON, Jefferson	f	4-8	0-3	8-11	5	5	10	4	16	3	2	2	0	37
15	PALACIOS, Robert	g	4-7	0-0	3-4	1	2	3	4	11	2	2	0	0	27
20	BONNER, Yahosh	g	0-3	0-3	0-0	1	1	2	2	0	0	3	0	0	13
23	PENA, John	g	2-7	1-4	0-1	1	2	3	4	5	2	5	0	1	21
02	FIGURES, Will		3-7	1-3	3-4	0	1	1	2	10	0	2	0	2	23
32	BEITZEL, Devon		5-8	3-5	0-0	0	6	6	2	13	0	1	0	1	19
33	KINGMAN, Neal		0-2	0-1	2-4	1	1	2	2	2	0	3	1	0	14
41	PROCTOR, Mike		3-6	0-0	0-1	0	2	2	3	6	0	1	0	0	14
44	MONTGOMERY, Taylor		0-0	0-0	0-0	0	0	0	1	0	0	2	0	0	4
	Team					2	3	5							
	Totals		24-52	5-19	21-32	13	24	37	27	74	7	23	3	5	200

FG % 1st Half: 13-29 44.8% 2nd half: 11-23 47.8% Game: 24-52 46.2% 3FG % 1st Half: 3-8 37.5% 2nd half: 21-11 18.2% Game: 5-19 26.3% FT % 1st Half: 6-11 5-4.5% 2nd half: 15-21 71.4% Game: 21-32 65.6%

Colorado State 85 • 2-0

			IUlai	3-Fil		Re	DOUII	us							
##	Player		FG-FGA	FG-FGA	FT-FTA	Off	Def	Tot	PF	TP	Α	TO	Blk	StI	Min
13	McFARLAND, Andre	f	1-8	0-3	5-5	3	5	8	3	7	0	4	0	2	29
32	OGIDE, Andy	f	6-9	0-0	1-2	3	6	9	5	13	0	2	0	1	31
04	WALKER, Marcus	g	9-18	3-6	10-13	2	1	3	1	31	3	1	0	3	38
20	PERRY, Harvey	g	3-10	0-2	3-4	2	4	6	3	9	2	2	0	3	26
43	GARDNER, Willis	g	2-3	0-0	0-0	0	0	0	1	4	1	2	0	0	11
11	CARR, Jesse		3-8	1-4	0-0	1	1	2	3	7	3	1	0	1	18
12	NIGON, Adam		0-1	0-1	0-0	0	0	0	0	0	0	0	0	1	6
21	SIMMONS, Josh		3-5	1-1	1-2	0	1	1	2	8	1	2	0	0	19
44	BOCAR BA, Mame		1-1	0-0	2-6	2	1	3	4	4	0	0	0	0	18
54	VANDERVIEREN, Dan		1-1	0-0	0-0	0	1	1	2	2	0	0	1	0	4
	Team					4	0	4							
	Totals		29-64	5-17	22-32	17	20	37	24	85	10	14	1	11	200

FG % 1st Half: 12-31 38.7% 2nd half: 17-33 51.5% 3FG % 1st Half: 1-7 14.3% 2nd half: 4-10 40.0% FT % 1st Half: 10-15 66.7% 2nd half: 12-17 70.6%

Officials: Mike Littlewood, Eric Curry, Darron George Technical fouls: Northern Colorado-None. Colorado State-None. Attendance: 3136 Gardner left game at 5:35 in first half with left ankle sprain

Score by periods	1st	2nd	Total
Northern Colorado	35	39	74
Colorado State	35	50	85

Official Basketball Box Score -- Game Totals -- Final Statistics Minnesota vs Colorado State 11-22-08 8:00 PM MT at Moby Arena, Fort Collins, CO

Minnesota 72 • 4-0

			TOLAI	3-PII		Reboullus									
##	Player		FG-FGA	FG-FGA	FT-FTA	Off	Def	Tot	PF	TP	Α	TO	Blk	StI	Min
33	Abu-Shamala, Jamal	f	0-2	0-1	0-0	0	0	0	1	0	0	0	0	0	8
34	Johnson, Damian	f	2-6	1-3	1-2	3	2	5	3	6	5	1	3	1	21
15	Iverson, Colton	С	2-2	0-0	1-2	2	2	4	5	5	0	3	0	1	11
00	Nolen, Al	g	6-14	2-6	2-5	2	0	2	2	16	3	4	0	0	37
20	Westbrook, Lawrence	g	3-11	0-4	0-0	0	1	1	2	6	2	2	0	2	18
01	Carter, Paul		4-7	0-1	0-1	3	1	4	2	8	2	0	1	0	22
03	Payton, Kevin		0-0	0-0	0-0	1	0	1	0	0	0	0	0	0	10
04	Busch, Travis		2-6	0-1	0-0	2	4	6	1	4	0	2	0	3	23
05	Joseph, Devoe		2-2	1-1	0-0	1	1	2	2	5	1	1	0	0	9
22	Bostick, Devron		0-1	0-0	0-0	0	0	0	1	0	0	1	0	1	1
24	Hoffarber, Blake		6-10	5-8	3-3	1	3	4	2	20	0	1	0	3	30
50	Sampson, Ralph		1-3	0-0	0-0	2	1	3	3	2	0	2	0	0	10
	Team					2	4	6							
	Totals		28-64	9-25	7-13	19	19	38	24	72	13	17	4	11	200
	FG % 1et Half: 11-29 37.0%	2n	d half- 17	-35 486	5% Gar	ma· '	28-64		3 8%						Deadhall

Pahounde

Colorado State 71 • 2-1

			Total	3-Ptr		Re	boun	ds							
##	Player		FG-FGA	FG-FGA	FT-FTA	Off	Def	Tot	PF	TP	Α	TO	Blk	StI	Min
13	McFARLAND, Andre	f	6-8	4-4	0-0	1	2	3	0	16	1	1	0	0	27
32	OGIDE, Andy	f	6-8	0-0	4-10	5	4	9	1	16	0	4	1	1	36
44	BOCAR BA, Mame	f	1-1	0-0	1-1	0	3	3	3	3	0	1	0	0	13
04	WALKER, Marcus	g	2-11	0-2	3-3	0	2	2	3	7	4	6	0	2	25
20	PERRY, Harvey	g	1-6	1-3	1-2	2	2	4	3	4	2	3	0	1	16
11	CARR, Jesse		1-2	1-2	3-4	0	1	1	4	6	3	2	0	1	32
21	SIMMONS, Josh		0-5	0-1	4-4	0	2	2	2	4	1	1	1	1	26
54	VANDERVIEREN, Dan		6-9	0-0	3-3	5	3	8	2	15	0	2	0	0	25
	Team					0	3	3							
	Totals		23-50	6-12	19-27	13	22	35	18	71	11	20	2	6	200

FG % 1st Half: 12-23 52.2% 2nd half: 11-27 40.7% 3FG % 1st Half: 3-6 50.0% 2nd half: 3-6 50.0% FT % 1st Half: 11-11 100.0% 2nd half: 8-16 50.0% Officials: Mark Whitehead, Larry Spaulding, Bobby Vetkoetter Technical fouls: Minnesota-None. Colorado State-Team. Attendance: 5956

Score by periods	1st	2nd	Total
Minnesota	32	40	72
Colorado State	38	33	71

Official Basketball Box Score -- Game Totals -- Final Statistics Saint Martin's vs Colorado State 11-24-08 7 p.m. at Fort Collins, Colo. (Moby Arena)

Saint Martin's 83 • 7-2

Deadball Rebounds

			iotai	J=F ti		170	ooun	uo .							
##	Player		FG-FGA	FG-FGA	FT-FTA	Off	Def	Tot	PF	TP	Α	TO	Blk	StI	Min
32	Nixon, Tyler	f	1-6	0-2	0-0	0	2	2	1	2	1	1	0	0	22
44	Poole,Blake	f	3-5	0-1	0-0	2	7	9	4	6	0	1	1	2	24
31	Richardson,Bill	с	10-16	0-1	5-5	2	7	9	1	25	0	1	1	1	31
04	Alexander, Justin	g	2-6	0-2	0-0	1	3	4	0	4	1	3	0	4	26
24	Linton, Jake	g	6-17	5-11	7-8	0	4	4	2	24	3	2	0	1	35
05	Nick Smith		0-1	0-0	0-0	0	1	1	0	0	0	1	0	0	7
22	Squiers,Galen		2-5	1-1	0-0	0	1	1	0	5	0	1	0	0	9
33	Jeremy Green		3-5	0-0	0-0	3	2	5	4	6	1	1	0	2	16
34	Smith,Kyle		5-5	1-1	0-0	2	0	2	3	11	0	0	1	1	22
42	Campbell, Brendan		0-4	0-0	0-0	0	0	0	0	0	0	0	0	0	5
45	McIver, Michael		0-0	0-0	0-0	0	0	0	0	0	0	0	0	0	3
	Team					0	0	0							
	Totals	7	32-70	7-19	12-13	10	27	37	15	83	6	11	3	11	200

Total 3-Ptr

Rehounde

Colorado State 76 • 2-2

			Total	3-Ptr		Re	boun	ds							
##	Player		FG-FGA	FG-FGA	FT-FTA	Off	Def	Tot	PF	TP	Α	TO	Blk	StI	Min
13	McFARLAND, Andre	f	8-11	4-5	3-3	2	8	10	2	23	1	0	0	0	34
32	OGIDE, Andy	f	5-11	0-1	2-3	2	5	7	5	12	0	4	2	1	28
44	BOCAR BA, Mame	С	3-7	0-0	0-0	2	2	4	0	6	0	1	0	0	18
11	CARR, Jesse	g	4-13	3-9	2-2	0	1	1	2	13	3	7	0	3	35
20	PERRY, Harvey	g	1-7	1-2	0-0	2	4	6	2	3	4	1	0	0	28
01	FRANKLIN, Travis		1-2	0-0	1-2	1	0	1	1	3	0	1	0	0	4
03	CLAYMAN, Flynn		0-0	0-0	0-0	0	0	0	0	0	0	0	0	0	0+
12	NIGON, Adam		0-0	0-0	0-0	0	1	1	0	0	0	1	0	0	8
15	ANNESE, Mike		0-1	0-0	0-0	0	0	0	2	0	1	1	0	1	4
21	SIMMONS, Josh		3-7	0-2	5-9	1	3	4	3	11	2	1	0	0	25
54	VANDERVIEREN, Dan		2-7	0-0	1-4	4	0	4	0	5	0	3	0	0	16
	Team					5	5	10							
	Totals		27-66	8-19	14-23	19	29	48	17	76	11	20	2	5	200

FG % 1st Half: 13-31 41.9% 2nd half: 14-35 40.0% Game: 27-66 40.9% 3FG % 1st Half: 2-4 50.0% 2nd half: 6-15 40.0% Game: 8-19 42.1% FT % 1st Half: 6-8 75.0% 2nd half: 8-15 53.3% Game: 14-23 60.9%

Officials: Stanley Reynolds, Roosevelt Brown, Wilson Holland Technical fouls: Saint Martin's-None. Colorado State-None. Attendance: 2104

Score by periods	1st	2nd	Total
Saint Martin's	33	50	83
Colorado State	34	42	76

Official Basketball Box Score -- Game Totals -- Final Statistics New Orleans vs Colorado State 11-26-08 7:00 P.M. at Moby Arena, Fort Collins, Colo.

New Orleans 60 • 0-4

			Total	3-Ptr		Re	boun	ds							
##	Player		FG-FGA	FG-FGA	FT-FTA	Off	Def	Tot	PF	TP	Α	TO	Blk	StI	Min
23	Worley, T.J.	f	4-14	0-3	3-6	0	0	0	3	11	1	4	0	0	27
45	Hart, Ejike	f	1-3	0-0	0-0	1	5	6	4	2	0	2	0	0	26
13	Tyrna, Jaroslav	С	5-10	0-0	2-5	2	6	8	3	12	1	3	1	1	31
05	Damachoua, Destin	g	5-9	1-2	0-0	1	2	3	0	11	0	2	0	0	30
14	Carmouche, Charles	g	1-6	0-2	4-4	2	3	5	5	6	0	3	1	1	24
03	McKinstry, Darrian		0-0	0-0	2-2	0	0	0	0	2	0	0	0	0	1
04	Mpondo, Johann		0-3	0-0	0-0	2	2	4	1	0	0	0	0	0	14
10	Archie, Justin		5-10	4-7	0-2	0	4	4	3	14	2	2	0	3	33
22	Burroughs, Jahmal		0-0	0-0	0-0	0	0	0	1	0	0	0	0	0	9
34	Ikeakor, Obi		1-2	0-0	0-0	0	0	0	3	2	0	1	0	0	5
	Team					6	1	7							
	Totals		22-57	5-14	11-19	14	23	37	23	60	4	17	2	5	200
	FG % 1st Half: 9-31 29.0% 3FG % 1st Half: 2-7 28.6% FT % 1st Half: 1-7 14.3%	2r	d half: 3	3-26 50.0 3-7 42.9 3-12 83.3	9% Gai	ne:	22-57 5-14 11-19	3	8.6% 5.7% 7.9%						Deadball debounds 3

Colorado State 78 • 3-2

			l otal	3-Ptr		Re	boun	ds							
##	Player		FG-FGA	FG-FGA	FT-FTA	Off	Def	Tot	PF	TP	Α	TO	Blk	StI	Min
13	McFARLAND, Andre	f	6-10	2-5	1-2	0	4	4	2	15	2	0	0	2	35
32	OGIDE, Andy	f	8-12	0-0	6-6	1	11	12	2	22	0	2	1	0	32
44	BOCAR BA, Mame	f	0-0	0-0	0-0	0	0	0	3	0	0	3	1	0	7
04	WALKER, Marcus	g	7-11	3-6	2-4	0	1	1	2	19	1	5	0	0	34
20	PERRY, Harvey	g	0-1	0-1	0-0	1	2	3	2	0	3	1	1	1	11
11	CARR, Jesse		1-3	1-3	3-4	0	0	0	1	6	5	1	1	2	32
12	NIGON, Adam		1-3	1-2	0-0	1	1	2	2	3	1	1	0	0	11
21	SIMMONS, Josh		4-5	0-0	2-3	1	3	4	4	10	1	2	1	0	25
54	VANDERVIEREN, Dan		0-6	0-0	3-4	1	3	4	1	3	0	1	1	0	13
	Team					1	1	2							
	Totals		27-51	7-17	17-23	6	26	32	19	78	13	16	6	5	200
	FG % 1st Half: 9-25 36.0% FG % 1st Half: 3-10 30.0%			3-26 69.1 1-7 57.			27-51 7-17		2.9% 1.2%						Deadball Rebounds

FG % 1st Half. 9-25 36.0% 2nd half. 18-26 69.2% Game: 27-51 52.9% 3FG % 1st Half. 3-10 30.0% 2nd half: 4-7 57.1% Game: 7-17 41.2% FT % 1st Half. 7-8 87.5% 2nd half: 10-15 66.7% Game: 17-23 73.0% 17-28 73.0% 17-Officials: Winston Stith, Chris Rastatter, Eric Curry Technical fouls: New Orleans-None. Colorado State-None. Attendance: 2687

Score by periods	1st	2nd	Total
New Orleans	21	39	60
Colorado State	28	50	78

Official Basketball Box Score -- Game Totals -- Final Statistics Colorado State vs Univ. San Francisco 11-29-08 2:00 PM at San Francisco, CA; War Memorial Gym

Colorado State 63 • 3-3

			Total	3-Ptr		Re	boun	ds							
##	⊭ Player		FG-FGA	FG-FGA	FT-FTA	Off	Def	Tot	PF	TP	Α	TO	Blk	StI	Min
13	McFARLAND, Andre f	f	5-10	4-7	0-0	1	4	5	4	14	1	1	0	0	27
32	2 OGIDE, Andy	f	6-10	0-0	2-2	1	8	9	2	14	0	1	0	3	34
04	 WALKER, Marcus 	7	7-17	3-6	5-6	3	3	6	1	22	5	1	0	0	39
11	1 CARR, Jesse	3	1-5	1-4	0-0	0	1	1	3	3	2	1	0	0	22
21	1 SIMMONS, Josh	3	1-2	0-0	0-0	0	1	1	3	2	2	3	1	0	20
01	1 FRANKLIN, Travis		0-1	0-0	3-4	1	0	1	2	3	0	2	0	0	11
12	NIGON, Adam		1-2	1-2	0-0	1	1	2	1	3	1	0	0	0	21
43	GARDNER, Willis		0-4	0-3	0-0	1	0	1	1	0	0	1	0	0	13
44	BOCAR BA, Mame		0-1	0-0	0-0	0	1	1	1	0	0	2	0	0	3
54	 VANDERVIEREN, Dan 		1-4	0-0	0-0	1	2	3	1	2	0	1	0	0	10
	Team					2	1	3							
	Totals		22-56	9-22	10-12	11	22	33	19	63	11	13	1	3	200
	3FG % 1st Half: 4-12 33.3%	2n	d half: 5	3-27 48. -10 50. 1-4 100.	0% Gai	ne:	22-56 9-22 10-12	4	9.3% 0.9% 3.3%						Deadball debounds
	гт /отъспан. 0-0 / 5.0% 4	ااء	u nan. 4	100.	0 /0 Gal	IIC.	10-12	0	J.J%						

Univ. San Francisco 65 • 5-1

			Total	3-Ptr		Re	boun	ds							
##	Player		FG-FGA	FG-FGA	FT-FTA	Off	Def	Tot	PF	TP	Α	TO	Blk	StI	Min
02	WALLACE, Blake	f	6-10	0-2	3-4	0	4	4	1	15	3	1	2	0	30
33	LOWHORN, Dior	f	7-15	0-0	2-4	6	3	9	3	16	0	0	0	1	33
05	O'BRIEN, Chris	g	1-3	0-0	0-0	0	1	1	1	2	1	1	1	0	22
10	QUEZADA, Manny	g	1-5	1-3	0-0	1	2	3	2	3	2	2	0	0	19
11	BRYANT, Dontae	g	1-3	0-1	0-0	0	4	4	3	2	3	4	0	0	27
00	TAYLOR, Hyman		0-0	0-0	1-2	1	0	1	3	1	0	3	0	0	11
01	VAUGHN, Kwame		2-6	0-2	7-8	0	4	4	1	11	1	0	0	0	21
21	HERNANDEZ, Christian		0-0	0-0	0-0	0	0	0	0	0	0	0	0	0	2
23	MORGAN, James		0-0	0-0	1-2	0	1	1	2	1	0	0	1	0	3
32	CALOIARO, Angelo		6-10	2-5	0-0	2	5	7	2	14	1	2	0	0	32
	Team					0	0	0							
	Totals		24-52	3-13	14-20	10	24	34	18	65	11	13	4	1	200

FG % 1st Half: 13-27 48.1% 2nd half: 11-25 44.0% Game: 24-52 46.2% 3FG % 1st Half: 1-5 20.0% 2nd half: 2-8 25.0% Game: 3-13 23.1% FT % 1st Half: 9-14 64.3% 2nd half: 5-6 83.3% Game: 14-20 70.0%

Officials: Thomas Woods, Tom Spitznagel, Michael Greenstein Technical fouls: Colorado State-None. Univ. San Francisco-None. Attendance: 2052

Score by periods	1st	2nd	Total
Colorado State	28	35	63
Univ San Francisco	36	20	65

Official Basketball Box Score -- Game Totals -- Final Statistics Nevada vs Colorado State 12-02-08 7:00 PM at Moby Arena, Fort Collins, Colo.

Nevada 82 • 3-3

		lotai	3-Ptr		. ĸe	Doun	as							
##	Player	FG-FGA	FG-FGA	FT-FTA	Off	Def	Tot	PF	TP	Α	TO	Blk	StI	Min
05	Babbitt, Luke	f 4-5	1-2	4-5	0	6	6	0	13	0	2	0	1	33
15	Cooke, Malik	f 0-3	0-2	0-0	0	1	1	4	0	0	1	0	2	27
44	Hunt, Dario	f 0-1	0-0	2-2	1	2	3	3	2	1	1	3	0	20
01	Burleson, Lyndale	5-6	3-4	0-0	0	3	3	2	13	2	2	0	2	31
23	Johnson, Armon	10-17	0-2	3-4	2	3	5	0	23	5	1	0	0	35
00	Fields, Brandon	2-7	1-4	1-2	0	1	1	3	6	2	2	0	0	15
03	Shaw, Joey	8-13	3-5	2-3	2	4	6	4	21	2	1	0	0	18
11	Giles, London	0-0	0-0	0-0	0	0	0	0	0	0	0	0	0	3
20	Kraemer, Ray	0-4	0-3	0-0	1	0	1	3	0	0	2	2	2	8
24	Phillips, Richie	1-2	0-0	0-1	0	0	0	4	2	0	1	0	0	5
25	Phillips, Ahyaro	0-0	0-0	2-2	1	3	4	1	2	1	0	0	0	5
	Team				0	1	1							
	Totals	30-58	8-22	14-19	7	24	31	24	82	13	13	5	7	200

FG % 1st Half: 13-29 44.8% 2nd half: 17-29 58.6% 3FG % 1st Half: 4-13 30.8% 2nd half: 4-9 44.4% FT % 1st Half: 8-10 80.0% 2nd half: 6-9 66.7%

Colorado State 76 • 3-4

			Total	3-Ptr		Re	boun	ds į							
##	Player		FG-FGA	FG-FGA	FT-FTA	Off	Def	Tot	PF	TP	Α	TO	Blk	StI	Min
13	McFARLAND, Andre	f	3-7	2-3	6-6	3	3	6	2	14	1	2	0	0	34
32	OGIDE, Andy	f	2-7	0-0	3-4	2	4	6	1	7	1	4	0	0	30
44	BOCAR BA, Mame	С	0-4	0-0	0-0	1	1	2	2	0	0	1	0	0	23
04	WALKER, Marcus	g	6-12	0-3	5-6	0	2	2	2	17	1	2	0	2	35
11	CARR, Jesse	g	0-5	0-3	1-2	0	2	2	0	1	0	1	0	1	36
01	FRANKLIN, Travis		6-8	0-0	6-8	1	5	6	5	18	1	2	0	2	13
12	NIGON, Adam		0-0	0-0	0-0	0	0	0	1	0	0	0	0	0	0+
21	SIMMONS, Josh		7-11	1-2	2-4	3	4	7	3	17	1	1	1	1	20
54	VANDERVIEREN, Dan		1-2	0-0	0-1	0	4	4	2	2	1	1	0	0	9
	Team					4	1	5				1			
	Totals		25-56	3-11	23-31	14	26	40	18	76	6	15	1	6	200

FG % 1st Half: 11-25 44.0% 2nd half: 14-31 45.2% 3FG % 1st Half: 1-3 33.3% 2nd half: 2-8 25.0% FT % 1st Half: 8-11 72.7% 2nd half: 15-20 75.0% Officials: Mark Whitehead, Mike Littlewood, Bobby McRoy Technical fouls: Nevada-None. Colorado State-None. Attendance: 2556

Score by periods	1st	2nd	Total
Nevada	38	44	82
Colorado State	31	45	76

Official Basketball Box Score -- Game Totals -- Final Statistics Colorado State vs Boise State 12-06-08 7:05 p.m. at Boise, Idaho (Taco Bell Arena)

Colorado State 76 • 3-5, 0-0 MWC Total 3-Ptr

		l otal	3-Ptr		Re	boun	ds							
##	Player	FG-FGA	FG-FGA	FT-FTA	Off	Def	Tot	PF	TP	Α	TO	Blk	StI	Min
13	McFARLAND, Andre f	3-8	1-3	0-0	2	3	5	3	7	1	2	0	0	30
32	OGIDE, Andy f	3-8	0-0	0-0	1	3	4	3	6	1	4	0	0	21
54	VANDERVIEREN, Dan c	7-9	0-0	1-3	5	7	12	2	15	1	3	5	0	30
04	WALKER, Marcus g	6-17	1-3	0-2	1	0	1	2	13	0	2	0	0	33
11	CARR, Jesse g	3-6	1-4	2-2	2	1	3	3	9	0	2	1	1	25
01	FRANKLIN, Travis	2-6	0-0	2-2	3	0	3	2	6	0	2	0	0	13
21	SIMMONS, Josh	3-10	0-1	4-4	4	3	7	3	10	4	0	0	3	19
43	GARDNER, Willis	3-6	1-2	3-5	0	3	3	0	10	4	0	0	0	23
44	BOCAR BA, Mame	0-1	0-0	0-0	0	0	0	1	0	0	0	0	0	6
	Team				2	3	5							
	Totals	30-71	4-13	12-18	20	23	43	19	76	11	15	6	4	200

 FG % 1st Half:
 11-30
 36.7%
 2nd half:
 19-41
 46.3%
 Game:
 30-71
 42.3%

 3FG % 1st Half:
 2-6
 33.3%
 2nd half:
 2-7
 28.6%
 Game:
 4-13
 30.8%

 FT % 1st Half:
 6-7
 85.7%
 2nd half:
 6-11
 54.5%
 Game:
 12-18
 66.7%

Boise State 85 • 6-1, 0-0 WAC

			Total	3-Ptr		Re	boun	ds							
##	Player	F	G-FGA	FG-FGA	FT-FTA	Off	Def	Tot	PF	TP	Α	то	Blk	StI	Min
25	Noonan, Paul	f	3-9	3-8	4-4	0	3	3	1	13	3	2	0	0	30
43	Sanchez, Mark	f	6-14	0-0	4-5	3	7	10	1	16	2	3	2	1	31
50	Cunningham, Kurt	:	8-10	0-0	2-2	3	3	6	4	18	3	1	1	0	24
11	Thomas, Anthony	3	1-5	0-3	0-0	0	1	1	1	2	7	0	0	2	31
12	Garner, Aaron	3	4-8	3-6	0-0	1	0	1	2	11	0	0	0	0	21
03	Okoye, Ike		3-6	0-0	5-6	0	3	3	2	11	1	1	2	1	18
04	Greene, Jamar		1-3	0-1	2-3	1	2	3	2	4	2	2	0	1	16
20	Imadiyi, Sean		0-0	0-0	0-0	0	1	1	1	0	0	0	1	0	5
24	Anderson, La'Shard		2-6	1-3	5-6	1	1	2	2	10	2	1	0	4	24
	Team					1	3	4				1			
	Totals	Т	28-61	7-21	22-26	10	24	34	16	85	20	11	6	9	200

FG % 1st Half: 16-34 47.1% 2nd half: 12-27 44.4% Game: 28-61 45.9% 3FG % 1st Half: 5-14 35.7% 2nd half: 2-7 28.6% Game: 7-21 33.3% FT % 1st Half: 5-6 83.3% 2nd half: 17-20 85.0% Game: 22-26 84.6%

Officials: Stanley Reynolds, Kevin Brill, Milt Stowe Technical fouls: Colorado State-None. Boise State-None. Attendance: 3810

Score by periods	1st	2nd	Total
Colorado State	30	46	76
Boise State	42	43	85

Official Basketball Box Score -- Game Totals -- Final Statistics Colorado State vs Colorado

12-10-08 8:07 p.m. at Boulder, Colo. (Coors Events Center)

Colorado State 56 • 3-6

			Total	3-Ptr		Re	boun	ds							
##	Player		FG-FGA	FG-FGA	FT-FTA	Off	Def	Tot	PF	TP	Α	TO	Blk	StI	Min
13	McFARLAND, Andre	f	0-3	0-3	1-4	0	3	3	2	1	1	1	0	0	20
54	VANDERVIEREN, Dan	С	8-11	0-0	0-0	0	4	4	5	16	0	3	0	0	25
04	WALKER, Marcus	g	3-8	2-6	0-0	0	2	2	2	8	2	4	0	1	31
21	SIMMONS, Josh	g	0-4	0-1	0-0	3	2	5	3	0	1	4	0	0	23
43	GARDNER, Willis	g	1-6	0-2	0-0	0	3	3	3	2	4	0	0	0	35
01	FRANKLIN, Travis		3-7	0-0	1-2	5	4	9	3	7	5	2	1	2	25
11	CARR, Jesse		4-7	4-7	0-2	0	1	1	5	12	2	1	0	0	19
12	NIGON, Adam		0-0	0-0	0-0	0	0	0	0	0	0	0	0	0	1
15	ANNESE, Mike		0-0	0-0	0-0	0	0	0	0	0	0	0	0	0	1
20	PERRY, Harvey		2-5	1-1	3-4	1	3	4	2	8	0	0	0	0	13
44	BOCAR BA, Mame		1-2	0-0	0-0	1	1	2	1	2	0	0	0	0	7
	Team					0	0	0							
	Totals		22-53	7-20	5-12	10	23	33	26	56	15	15	1	3	200

Rebounds

Total 3-Ptr

##	Player		FG-FGA	FG-FGA	FT-FTA	Off	Def	Tot	PF	TP	Α	TO	Blk	StI	Min
31	Jackson-Wilson, Jermy	f	3-5	0-0	0-3	1	3	4	4	6	4	1	2	1	24
33	Dufault, Austin	f	5-10	1-2	1-3	1	4	5	4	12	1	1	0	0	32
01	Tomlinson, Nate	g	5-6	1-2	0-1	0	4	4	1	11	3	2	0	1	36
11	Higgins, Cory	g	11-16	3-5	8-9	1	5	6	0	33	3	1	1	3	38
12	Thorne II, Dwight	g	3-8	1-4	3-6	1	3	4	3	10	3	1	0	2	34
10	Kelley, Ryan		0-0	0-0	0-0	0	0	0	0	0	0	0	0	0	1
14	Coney, Javon		0-0	0-0	0-0	0	0	0	0	0	0	0	0	0	1
15	Veal, Toby		1-1	0-0	0-0	0	2	2	0	2	0	1	0	0	10
24	Knutson, Levi		0-0	0-0	0-0	0	0	0	0	0	- 1	1	0	0	3
25	Zehnder, Andrew		0-1	0-0	1-2	0	0	0	1	1	1	0	0	0	7
55	Eckloff, Trey		0-1	0-0	0-0	0	3	3	0	0	0	0	0	0	14
	Team					0	0	0							
	Totals		28-48	6-13	13-24	4	24	28	13	75	16	8	3	7	200

FG % 1st Half: 12-24 50.0% 2nd half: 16-24 66.7% 3FG % 1st Half: 1-6 16.7% 2nd half: 5-7 71.4% FT % 1st Half: 3-8 37.5% 2nd half: 10-16 62.5%

Officials: Steve Welmer, Tom O'Neill, Eddie Jackson Technical fouls: Colorado State-None. Colorado-None

2:13 second half: #54 Dan Vandervieren (CSU) fouled out 00:43 second half: #11 Jesse Carr (CSU) fouled out

Score by periods	1st	2nd	Total
Colorado State	28	28	56
Colorado	28	47	75

Official Basketball Box Score -- Game Totals -- Final Statistics Stanford vs Colorado State

12-14-08 5 p.m. MT at Moby Arena, Fort Collins, Colo.

Stanford 74 • 5-0

			l otal	3-Ptr		Re	boun	ds							
##	Player		FG-FGA	FG-FGA	FT-FTA	Off	Def	Tot	PF	TP	Α	TO	Blk	Stl	Min
02	Fields, Landry	f	3-12	1-3	4-6	3	5	8	1	11	1	4	1	3	29
15	Hill, Lawrence	f	4-11	0-1	2-2	3	6	9	2	10	1	2	2	1	29
24	Owens, Josh	С	7-11	0-0	0-0	0	2	2	4	14	1	1	2	1	32
01	Johnson, Mitch	g	2-4	0-1	0-0	0	2	2	1	4	3	2	0	1	29
04	Goods, Anthony	g	8-14	4-8	3-5	1	2	3	0	23	6	0	0	0	31
05	Green, Jeremy		2-6	1-3	2-2	0	3	3	0	7	0	0	0	1	16
10	Shiller, Drew		2-2	1-1	0-0	0	1	1	1	5	1	0	0	1	11
22	Brown, Kenny		0-2	0-1	0-1	0	1	1	1	0	0	1	0	1	12
34	Paul, Will		0-1	0-1	0-0	0	1	1	4	0	1	0	2	0	10
51	Bullock, Elliott		0-0	0-0	0-0	0	0	0	0	0	0	0	0	0	1
	Team					3	3	6							
	Totals		28-63	7-19	11-16	10	26	36	14	74	14	10	7	9	200
		_													

FG % 1st Half: 13-31 41.9% 3FG % 1st Half: 5-10 50.0% FT % 1st Half: 2-2 100.0%

Colorado State 63 • 3-7

			IUlai	3-Fil		Re	DOUII	us							
##	Player		FG-FGA	FG-FGA	FT-FTA	Off	Def	Tot	PF	TP	Α	TO	Blk	StI	Min
13	McFARLAND, Andre	f	2-7	2-5	0-0	1	2	3	1	6	0	1	0	0	30
32	OGIDE, Andy	f	5-9	0-0	3-6	3	7	10	3	13	0	1	1	1	29
54	VANDERVIEREN, Dan	С	2-6	0-0	2-2	1	5	6	3	6	0	4	1	1	21
04	WALKER, Marcus	g	6-12	1-3	2-2	0	3	3	3	15	2	2	0	2	38
43	GARDNER, Willis	g	5-12	1-2	0-0	1	4	5	2	11	3	3	0	0	32
01	FRANKLIN, Travis		1-2	0-0	0-1	0	0	0	2	2	0	2	0	0	12
11	CARR, Jesse		3-4	1-2	0-0	0	0	0	1	7	0	3	0	2	10
20	PERRY, Harvey		0-1	0-1	0-0	0	1	1	2	0	0	1	0	0	8
21	SIMMONS, Josh		0-5	0-1	0-0	3	3	6	2	0	1	0	1	0	11
44	BOCAR BA, Mame		1-2	0-0	1-2	1	1	2	0	3	1	0	0	0	9
	Team					1	4	5							
	Totals		25-60	5-14	8-13	11	30	41	19	63	7	17	3	6	200

FG % 1st Half: 14-29 48.3% 2nd half: 11-31 35.5% 3FG % 1st Half: 2-6 33.3% 2nd half: 3-8 37.5% FT % 1st Half: 2-3 66.7% 2nd half: 6-10 60.0%

Officials: David Hall, Winston Stith, Eric Curry Technical fouls: Stanford-None. Colorado State-None. Attendance: 2933

Score by periods	1st	2nd	Total
Stanford	33	41	74
Colorado State	32	31	63

Official Basketball Box Score -- Game Totals -- Final Statistics Colorado State vs Denver 12-20-08 4:37 p.m. at Denver, Colo. (Magness Arena)

Colorado State 55 • 3-8

			Total	3-Ptr		Rel	boun	ds							
##	Player	F	FG-FGA	FG-FGA	FT-FTA	Off	Def	Tot	PF	TP	Α	TO	Blk	StI	Min
04	WALKER, Marcus	*	3-13	2-8	1-2	1	4	5	4	9	3	4	0	1	31
13	McFARLAND, Andre	*	2-7	1-2	0-0	3	4	7	1	5	0	0	1	1	29
32	OGIDE, Andy	*	1-4	0-0	0-0	2	3	5	1	2	1	4	1	1	16
43	GARDNER, Willis	*	3-6	2-3	1-3	1	1	2	2	9	1	3	1	2	32
54	VANDERVIEREN, Dan	*	2-4	0-0	2-2	1	2	3	1	6	2	3	0	0	19
01	FRANKLIN, Travis		4-8	0-0	3-5	2	4	6	2	11	0	0	1	0	19
11	CARR, Jesse		2-3	0-1	0-2	1	0	1	4	4	3	0	0	0	22
12	NIGON, Adam		4-4	1-1	0-0	0	0	0	5	9	2	1	0	1	13
20	PERRY, Harvey		0-1	0-0	0-0	0	0	0	2	0	0	0	0	0	5
21	SIMMONS, Josh		0-1	0-0	0-0	0	3	3	1	0	0	0	0	0	14
	Team					2	0	2	1						
	Totals	Т	21-51	6-15	7-14	13	21	34	24	55	12	15	4	6	200
	FG % 1st Half: 5-22 22.7%	2nd	half: 16	-29 55 3	2% Gar	ne: :	21-51	4	1 2%						Deadhall

FG % 1st Half: 5-22 22.7% 2nd half: 16-29 55.2% Game: 21-51 41.2% 3FG % 1st Half: 2-3 66.7% 2nd half: 4-12 33.3% Game: 6-15 40.0% FT % 1st Half: 4-4 100.0% 2nd half: 3-10 30.0% Game: 7-14 50.0%

Denver 66 • 4-6

			Total	3-Ptr		Rel	boun	ds							
##	Player		FG-FGA	FG-FGA	FT-FTA	Off	Def	Tot	PF	TP	Α	TO	Blk	StI	Min
05	Stafford, Brian	*	4-9	2-6	4-9	1	2	3	1	14	2	2	0	0	37
10	Lewis, Rob	*	2-4	1-3	7-7	0	3	3	4	12	2	1	0	0	19
11	Lewis, Kyle	*	0-1	0-1	0-0	1	0	1	0	0	0	2	0	0	14
12	Coughlin, Justin	*	0-2	0-2	0-0	1	1	2	0	0	0	0	1	0	6
24	Rohnert, Nate	*	5-11	2-5	5-6	0	3	3	1	17	4	4	0	1	39
15	Hallam, Travis		1-3	0-2	2-2	1	3	4	3	4	5	0	1	0	32
23	Chen, Sabatino		0-1	0-1	0-0	0	1	1	2	0	0	1	0	1	14
33	Hooper, Andrew		5-9	3-5	3-4	1	7	8	4	16	1	1	1	1	34
35	Peter-Denman, Nigel		1-1	1-1	0-0	0	0	0	2	3	1	0	0	0	5
	Team					1	1	2							
	Totals		18-41	9-26	21-28	6	21	27	17	66	15	11	3	3	200

FG % 1st Half: 9-23 39.1% 2nd half: 9-18 50.0% 3FG % 1st Half: 3-14 21.4% 2nd half: 6-12 50.0% FT % 1st Half: 3-4 75.0% 2nd half: 18-24 75.0% Officials: Jeff Campbell, Brent Sherrod, Troy Raymond Technical fouls: Colorado State-Team. Denver-None. Attendance: 3692
Fouled Out: Nigon, CSU, with 3:03 left in the second half

Score by periods	1st	2nd	Total
Colorado State	16	39	55
Denver	24	42	66

Official Basketball Box Score -- Game Totals -- Final Statistics Colorado State vs Hawai`i 12-27-08 7:30 p.m. at Stan Sheriff Center - Honolulu, HI

Colorado State 74 • 4-8

		rotai	3-Ptf		Re	boun	as							
##	Player	FG-FGA	FG-FGA	FT-FTA	Off	Def	Tot	PF	TP	Α	TO	Blk	StI	Min
13	McFARLAND, Andre f	1-4	1-3	1-2	0	2	2	2	4	1	3	0	0	31
32	OGIDE, Andy f	1-1	0-0	0-2	0	2	2	4	2	1	0	0	1	19
54	VANDERVIEREN, Dan f	2-3	0-0	6-7	2	1	3	4	10	2	3	1	0	22
11	CARR, Jesse	4-8	1-4	0-0	0	3	3	3	9	4	1	0	0	21
43	GARDNER, Willis	5-9	0-2	4-4	1	1	2	4	14	2	3	0	1	30
01	FRANKLIN, Travis	4-7	0-0	5-8	3	4	7	1	13	1	2	0	2	27
04	WALKER, Marcus	6-14	3-4	1-2	1	1	2	3	16	2	2	0	0	26
12	NIGON, Adam	2-3	0-1	2-2	2	1	3	2	6	2	0	0	1	24
20	PERRY, Harvey	0-0	0-0	0-0	0	0	0	0	0	0	0	0	0	0+
	Team				2	4	6				2			
	Totals	25-49	5-14	19-27	11	19	30	23	74	15	16	1	5	200

FG % 1st Half: 10-22 45.5% 3FG % 1st Half: 3-8 37.5% FT % 1st Half: 11-14 78.6%
 2nd half:
 15-27
 55.6%
 Game:
 25-49
 51.0%

 2nd half:
 2-6
 33.3%
 Game:
 5-14
 35.7%

 2nd half:
 8-13
 61.5%
 Game:
 19-27
 70.4%

Hawai`i 58 • 6-4

		Total	3-Ptr		Rebounds									
##	Player	FG-FGA	FG-FGA	FT-FTA	Off	Def	Tot	PF	TP	Α	TO	Blk	StI	Min
24	Mayen, Adhar f	3-8	0-1	0-0	0	2	2	2	6	1	1	0	0	29
41	Amis, Bill f	2-6	0-0	5-6	2	1	3	3	9	0	2	0	1	25
01	Balocka, Petras	0-7	0-2	1-2	5	3	8	2	1	1	4	0	0	17
00	Nitoto, Kareem	2-7	0-2	2-5	4	3	7	1	6	6	6	0	0	29
23	Flemings, Roderick	6-11	0-1	10-11	4	2	6	2	22	0	0	2	1	39
02	Thompson, Hiram	1-1	1-1	0-0	0	0	0	0	3	2	3	0	3	11
05	Parghalava, Lasha	1-8	1-8	3-3	1	1	2	0	6	1	2	0	0	21
10	Fitzgerald, Conrad	0-0	0-0	0-0	0	0	0	0	0	0	0	0	0	1
12	Xiang, Ji	0-1	0-0	0-0	1	0	1	0	0	0	0	0	0	2
21	Campbell, Paul	2-3	0-0	1-2	2	1	3	5	5	0	0	0	0	14
32	Adams, Brandon	0-0	0-0	0-0	0	0	0	2	0	0	0	0	0	11
33	Jespersen, Adam	0-0	0-0	0-0	0	0	0	0	0	0	0	0	0	1
	Team				0	3	3							
	Totals	17-52	2-15	22-29	19	16	35	17	58	11	18	2	5	200

FG % 1st Half: 11-29 37.9% 2nd half: 6-23 26.1% 3FG % 1st Half: 2-10 20.0% 2nd half: 0-5 0.0% FT % 1st Half: 12-15 80.0% 2nd half: 10-14 71.4%

Officials: Eddie Jackson, Kelly Self, Shawn Lehigh Technical fouls: Colorado State-None. Hawai'i-None Attendance: 6257 2008 Outrigger Hotels Rainbow Classic First Round

Score by periods	1st	2nd	Total
Colorado State	34	40	74
Hawai`i	36	22	58

Official Basketball Box Score -- Game Totals -- Final Statistics Vermont vs Colorado State

12-29-08 11:00 a.m. at Stan Sheriff Center - Honolulu, HI

Vermont 76 • 7-4

		Total	3-Ptr		Re	boun	ds							
##	Player	FG-FGA	FG-FGA	FT-FTA	Off	Def	Tot	PF	TP	Α	TO	Blk	StI	Min
23	Blakely, Marqus f	4-6	0-0	1-2	2	6	8	3	9	1	2	2	1	30
40	McIntosh, Colin f	8-15	2-5	4-4	1	3	4	5	22	2	5	0	0	32
12	Vier, Nick g	5-9	3-6	5-9	1	2	3	3	18	5	4	0	0	34
13	Trimboli, Mike g	5-10	2-4	0-0	0	3	3	5	12	3	2	0	0	30
24	Joseph, Maurice g	1-8	0-4	0-0	1	4	5	0	2	0	1	0	0	26
03	Accaoui, Joey	0-2	0-2	0-0	0	0	0	2	0	0	2	0	0	8
21	Young, Garvey	1-4	0-3	5-5	2	1	3	1	7	1	1	0	0	17
25	Clarke, Jordan	2-3	0-0	0-1	1	1	2	1	4	0	1	1	0	9
32	Fjeld, Evan	1-2	0-0	0-0	2	0	2	3	2	1	0	0	0	9
42	Shields, Ryan	0-0	0-0	0-0	0	1	1	0	0	0	0	2	0	2
45	Kissel, Garrett	0-0	0-0	0-0	0	2	2	2	0	0	0	0	0	3
	Team				0	2	2							
	Totals	27-59	7-24	15-21	10	25	35	25	76	13	18	5	1	200

FG % 1st Half: 11-28 39.3% 2nd half: 16-31 51.6% 3FG % 1st Half: 3-10 30.0% 2nd half: 4-14 28.6% FT % 1st Half: 11-15 73.3% 2nd half: 4-6 66.7%

		I Oldi	3-Fil	ti Reboullus										
##	Player	FG-FGA	FG-FGA	FT-FTA	Off	Def	Tot	PF	TP	Α	то	Blk	StI	Min
13	McFARLAND, Andre f	3-6	2-4	2-2	3	6	9	2	10	2	2	0	0	30
32	OGIDE, Andy f	0-2	0-0	0-0	0	0	0	4	0	0	4	0	0	9
54	VANDERVIEREN, Dan f	1-4	0-0	2-2	1	1	2	2	4	1	0	0	2	17
11	CARR, Jesse g	3-8	2-5	4-6	1	3	4	4	12	4	1	0	3	31
43	GARDNER, Willis g	5-11	0-1	7-10	1	2	3	2	17	3	1	0	2	36
01	FRANKLIN, Travis	1-13	0-0	8-10	6	1	7	2	10	0	1	0	0	29
04	WALKER, Marcus	7-16	3-6	9-12	0	3	3	2	26	0	0	0	1	25
12	NIGON, Adam	1-1	1-1	0-0	1	3	4	3	3	2	2	0	3	23
	Team				2	4	6				1			
	Totals	21-61	8-17	32-42	15	23	38	21	82	12	12	0	11	200

FG % 1st Half: 14-35 40.0% 2nd half: 7-26 26.9% Game: 21-61 34.4% 3FG % 1st Half: 5-9 55.6% 2nd half: 3-8 37.5% Game: 8-17 47.1% FT % 1st Half: 9-14 64.3% 2nd half: 23-28 82.1% Game: 32-42 76.2% Deadball Rebounds 9,2

Officials: Kelly Self, Shawn Lehigh, Todd Apo Technical fouls: Vermont-Vier, Nick. Colorado State-None.

Attendance: Outrigger Hotels Rainbow Classic Semifinals

Score by periods	1st	2nd	Total
Vermont	36	40	76
Colorado State	42	40	82

Official Basketball Box Score -- Game Totals -- Final Statistics Buffalo vs Colorado State

12-30-08 7:30 p.m. at Stan Sheriff Center - Honolulu, HI

			l otal	3-Ptr		Re	boun	ds							
##	Player		FG-FGA	FG-FGA	FT-FTA	Off	Def	Tot	PF	TP	Α	TO	Blk	Stl	Min
21	Watt, Mitchell	f	0-1	0-0	0-0	0	0	0	0	0	0	1	0	1	4
30	Robinson, Titus	f	2-6	0-0	1-2	0	2	2	3	5	0	1	1	0	18
34	Gamble, Greg	f	5-9	0-0	1-2	1	3	4	0	11	2	2	0	1	27
04	Pierce, Rodney	g	6-14	0-3	5-5	0	7	7	2	17	1	2	0	0	29
25	Betts, Calvin	g	3-9	1-6	0-1	3	3	6	3	7	0	1	2	1	31
01	Robinson, Andy		4-8	4-6	1-2	0	6	6	1	13	2	1	0	2	27
03	Smiley, Sean		0-1	0-1	0-0	0	1	1	0	0	0	0	0	0	7
15	Fedotov, Vadim		1-2	0-0	0-0	2	2	4	1	2	1	1	0	0	15
22	Boyer, John		1-3	0-1	0-0	1	1	2	1	2	0	0	0	0	13
32	Alston, Jawaan		3-5	0-0	0-2	5	2	7	2	6	0	0	1	0	22
40	Boudreau, Max		1-1	0-0	2-2	1	0	1	0	4	0	1	0	0	7
	Team					2	0	2							
	Totals		26-59	5-17	10-16	15	27	42	13	67	6	10	4	5	200

FG % 1st Half: 14-32 43.8% 2nd half: 12-27 44.4% Game: 26-59 44.1% 3FG % 1st Half: 3-5 60.0% 2nd half: 2-7 28.6% Game: 5-17 29.4% FT % 1st Half: 3-5 60.0% 2nd half: 7-11 63.6% Game: 10-16 62.5%

		· I Otal	0-1 11			oouii	uo .							
##	Player	FG-FGA	FG-FGA	FT-FTA	Off	Def	Tot	PF	TP	Α	TO	Blk	StI	Min
13	McFARLAND, Andre f	3-10	3-6	0-0	2	1	3	2	9	2	0	0	0	31
32	OGIDE, Andy f	3-6	0-0	0-0	2	4	6	2	6	1	4	1	1	18
54	VANDERVIEREN, Dan f	1-4	0-0	1-2	2	2	4	0	3	0	2	1	1	15
11	CARR, Jesse g	3-6	2-5	1-1	1	0	1	5	9	2	1	0	1	28
43	GARDNER, Willis g	2-8	1-4	0-0	1	3	4	2	5	2	2	0	0	30
01	FRANKLIN, Travis	2-7	0-0	0-0	0	3	3	3	4	0	0	0	1	23
04	WALKER, Marcus	3-13	2-9	4-4	0	3	3	3	12	1	0	0	0	31
12	NIGON, Adam	2-2	1-1	0-2	1	2	3	1	5	0	2	0	1	22
21	SIMMONS, Josh	0-0	0-0	0-0	0	1	1	1	0	1	1	0	0	2
	Team				1	2	3							
	Totals	19-56	9-25	6-9	10	21	31	19	53	9	12	2	5	200

FG % 1st Half: 13-29 44.8% 2nd half: 6-27 22.2% Game: 19-56 3FG % 1st Half: 8-15 53.3% 2nd half: 1-10 10.0% Game: 9-25 FT % 1st Half: 0-0 0.0% 2nd half: 6-9 66.7% Game: 6-9

Officials: Scott Thornley, Eddie Jackson, Kelly Self Technical fouls: Buffalo-None. Colorado State-None. Attendance: 5664 Outrigger Hotels Rainbow Classic championship game

Score by periods	1st	2nd	Total
Buffalo	34	33	67
Colorado State	34	19	53

Official Basketball Box Score -- Game Totals -- Final Statistics 01-03-09 7:05 p.m. at Fort Worth, Texas-Daniel-Meyer Coliseum

Colorado State 67 • 5-10, 0-1 MWC Total 3-Ptr

			TOLAI	3-Fil		Re	DOULL	us							
##	Player		FG-FGA	FG-FGA	FT-FTA	Off	Def	Tot	PF	TP	Α	TO	Blk	StI	Min
01	FRANKLIN, Travis	f	1-2	0-0	2-4	4	1	5	3	4	2	4	0	0	21
13	McFARLAND, Andre	f	3-8	1-3	0-0	3	2	5	2	7	3	0	1	1	30
32	OGIDE, Andy	f	3-7	0-0	0-0	1	4	5	1	6	0	2	0	0	18
11	CARR, Jesse	g	2-8	0-5	1-2	1	3	4	2	5	5	2	0	2	31
43	GARDNER, Willis	g	8-10	1-2	6-6	0	2	2	0	23	0	1	0	1	31
04	WALKER, Marcus		6-14	4-11	0-0	1	1	2	3	16	0	3	0	1	29
12	NIGON, Adam		1-3	0-0	0-0	0	1	1	2	2	1	1	0	2	19
20	PERRY, Harvey		0-3	0-1	0-0	0	0	0	2	0	1	0	0	0	10
21	SIMMONS, Josh		1-2	0-0	0-0	0	0	0	1	2	0	0	0	0	6
54	VANDERVIEREN, Dan		1-1	0-0	0-0	0	1	1	2	2	0	2	0	1	5
	Team					2	0	2							
	Totals		26-58	6-22	9-12	12	15	27	18	67	12	15	1	8	200
	FG % 1st Half: 14-29 48.3%	2r		-29 41.4		me:	26-58		4.8%						Deadball
	3FG % 1st Half: 1-8 12.5%			14 35.			6-22		7.3%					F	ebounds 0

TCU 81 • 9-5, 1-0 MWC

			Total	3-Ptr		Re	boun	ds							
##	Player		FG-FGA	FG-FGA	FT-FTA	Off	Def	Tot	PF	TP	Α	TO	Blk	StI	Min
01	BULJAN, Zvonko	f	8-12	2-3	0-0	3	3	6	2	18	1	5	1	1	29
32	LANGFORD, Kevin	f	6-9	0-1	4-7	3	5	8	1	16	2	2	1	0	33
03	EBIE, Jason	g	1-3	0-2	1-2	0	2	2	4	3	4	3	0	0	20
13	RUZGAS, Edvinas	g	3-8	2-6	2-2	1	3	4	0	10	1	0	0	0	29
22	MITCHEM, Keion	g	6-8	5-7	2-2	0	1	1	2	19	3	2	0	1	37
05	MOSS, Ronnie		3-11	0-4	0-0	0	3	3	3	6	3	2	0	3	31
12	LANCON, Logan		0-0	0-0	0-0	0	0	0	0	0	0	0	0	0	3
24	BUTLER, Kevin		2-3	1-2	4-4	1	4	5	0	9	2	2	0	0	17
42	ORTIZ, John		0-0	0-0	0-0	0	1	1	0	0	0	1	0	0	1
	Team					3	1	4							
	Totals		29-54	10-25	13-17	11	23	34	12	81	16	17	2	5	200
	FG % 1st Half: 5-13 38.	.5% 2r	d half: 5	-26 65.4 -12 41.1 -9 88.9	7% Gar	me:	29-54 10-25 13-17	4	3.7% 0.0% 6.5%						Deadball debounds 3

Officials: Mike Littlewood, Bruce Hicks, Larry Spalding Technical fouls: Colorado State-None. TCU-None. Attendance: 3101

Score by periods	1st	2nd	Total
Colorado State	31	36	67
TCU	34	47	81

Official Basketball Box Score -- Game Totals -- Final Statistics BYU vs Colorado State 01-10-09 1 PM at Moby Arena (Fort Collins, Colo.)

BYU 86 • 13-2 (1-0)

			Total	3-Ptr		Rel	boun	ds							
##	Player		FG-FGA	FG-FGA	FT-FTA	Off	Def	Tot	PF	TP	Α	TO	Blk	StI	Min
15	TAVERNARI, Jonathan	f	3-9	1-2	0-0	1	4	5	3	7	1	2	0	1	17
54	MILES, Chris	С	2-3	0-0	2-3	1	2	3	2	6	2	2	2	2	21
)4	EMERY, Jackson	g	3-5	2-4	0-0	0	3	3	2	8	3	1	1	2	20
30	CUMMARD, Lee	g	8-10	2-2	0-0	3	5	8	2	18	2	2	1	0	23
32	FREDETTE, Jimmer	g	6-12	2-6	1-1	0	3	3	0	15	4	2	0	2	31
01	ABOUO, Charles		3-5	2-3	0-0	1	3	4	1	8	0	2	0	0	20
)2	MORGAN, JR., Lamont		5-8	1-2	0-0	3	0	3	3	11	3	2	0	1	23
)5	ROSE, Archie		2-3	0-0	0-0	0	3	3	1	4	- 1	1	0	0	11
5	ANDERSON, James		0-1	0-0	0-0	0	0	0	1	0	0	0	0	1	5
20	PINEGAR, Matthew		0-0	0-0	0-0	0	0	0	0	0	0	2	0	0	3
34	HARTSOCK, Noah		0-1	0-0	1-2	0	1	1	3	1	0	0	0	1	12
53	MACGREGOR, Gavin		4-6	0-0	0-2	1	3	4	4	8	0	0	1	0	14
	Team					0	1	1							
	Totals		36-63	10-19	4-8	10	28	38	22	86	16	16	5	10	200

FG % 1st Halff: 19-34 55.9% 2nd half: 17-29 58.6% Game: 36-63 57.1% 3FG % 1st Halff: 5-9 55.6% 2nd half: 5-10 50.0% Game: 10-19 52.6% FT % 1st Halff: 3-4 75.0% 2nd half: 1-4 25.0% Game: 4-8 50.0%

Colorado State 60 • 5-11 (0-2)

		Total	3-Ptr		Re	boun	ds							
##	Player	FG-FGA	FG-FGA	FT-FTA	Off	Def	Tot	PF	TP	Α	TO	Blk	StI	Min
01	FRANKLIN, Travis	2-4	0-0	0-1	1	0	1	1	4	1	2	0	0	20
13	McFARLAND, Andre	1-7	0-4	0-0	2	2	4	0	2	1	0	1	0	25
32	OGIDE, Andy	6-13	0-0	0-0	3	5	8	3	12	0	4	0	1	23
11	CARR, Jesse	1-4	0-1	1-2	0	1	1	1	3	1	2	1	0	19
43	GARDNER, Willis	2-7	0-2	2-3	0	0	0	0	6	0	1	0	1	26
03	CLAYMAN, Flynn	0-0	0-0	0-0	0	1	1	0	0	0	0	0	0	2
04	WALKER, Marcus	3-9	1-3	5-5	0	2	2	2	12	0	5	0	0	26
12	NIGON, Adam	0-4	0-3	1-2	1	2	3	1	1	0	1	1	1	18
15	ANNESE, Mike	2-2	1-1	0-0	0	0	0	0	5	0	0	0	2	3
20	PERRY, Harvey	0-2	0-1	0-0	2	2	4	0	0	1	0	0	1	3
21	SIMMONS, Josh	1-2	0-0	6-8	0	1	1	2	8	0	1	0	0	8
33	LEBSACK, Michael	0-0	0-0	0-0	1	0	1	0	0	1	0	0	0	2
40	DUNN, Arin	1-2	1-1	0-0	0	0	0	0	3	0	2	0	- 1	8
44	BOCAR BA, Mame	1-2	0-0	2-3	3	3	6	1	4	0	1	- 1	0	17
	Team				0	1	1							
	Totals	20-58	3-16	17-24	13	20	33	11	60	- 5	19	4	7	200

FG % 1st Half: 11-33 33.3% 2nd half: 9-25 36.0% Game: 20-58 34.5% 3FG % 1st Half: 0-8 0.0% 2nd half: 3-8 37.5% Game: 3-16 18.8% FT % 1st Half: 8-12 6.7% 2nd half: 9-12 75.0% Game: 17-24 70.8%

Officials: Bill Gracey, Scott Thomley, Darron George Technical fouls: BYU-None. Colorado State-None. Attendance: 2958

Score by periods	1st	2nd	Total
BYU	46	40	86
Colorado State	30	30	60

Official Basketball Box Score -- Game Totals -- Final Statistics UNLV vs Colorado State 01-14-09 7:00 p.m. MT at Moby Arena, Fort Collins, Colo.

UNLV 69 • 13-4, 1-2 MWC

			Total												
##	Player		FG-FGA	FG-FGA	FT-FTA	Off	Def	Tot	PF	TP	Α	TO	Blk	StI	Min
44	SANTEE, Darris	f	5-10	0-0	0-1	1	1	2	3	10	0	1	1	0	28
45	DARGER, Joe	f	7-9	6-8	0-0	2	5	7	2	20	0	3	1	1	34
01	ADAMS, Wink	g	6-10	0-2	2-2	0	4	4	1	14	2	5	0	1	37
24	ROUGEAU, Rene	g	3-3	0-0	0-0	1	1	2	3	6	2	4	2	2	30
33	WILLIS, Tre'Von	g	2-12	1-4	4-6	3	6	9	1	9	2	2	0	0	26
00	BELLFIELD, Oscar		1-5	0-3	0-0	0	2	2	0	2	4	0	2	2	17
02	WALLACE, Kendall		0-1	0-1	0-0	0	1	1	2	0	0	0	0	0	9
03	RUTLEDGE, Mareceo		1-1	1-1	0-0	0	1	1	4	3	1	2	0	0	3
10	HOFFMAN, Scott		0-0	0-0	0-0	0	0	0	0	0	0	0	0	0	2
12	MASSAMBA, Brice		0-1	0-0	3-5	1	0	1	2	3	0	0	0	0	11
13	KETCHUM, Rob		1-1	0-0	0-0	0	0	0	1	2	0	0	0	0	2
15	MITCHELL, DeShawn		0-0	0-0	0-0	0	0	0	1	0	0	0	0	0	1
	Team					2	1	3							
	Totals		26-53	8-19	9-14	10	22	32	20	69	11	17	6	6	200
31	FG % 1st Half: 11-23 47.8% FG % 1st Half: 3-8 37.5% FT % 1st Half: 3-4 75.0%	2r	d half: 5	-30 50.0 -11 45.0 -10 60.0	5% Gai	ne:	26-53 8-19 9-14	4	9.1% 2.1% 4.3%						Deadball debounds 1

			Total	3-Ptr		Rel	boun	ds							
##	Player		FG-FGA	FG-FGA	FT-FTA	Off	Def	Tot	PF	TP	Α	TO	Blk	StI	Min
3	McFARLAND, Andre	f	3-8	1-5	3-4	0	1	1	1	10	0	1	0	0	34
2	OGIDE, Andy	f	7-11	0-0	4-4	3	3	6	1	18	- 1	1	0	0	33
1	CARR, Jesse	g	2-2	1-1	0-0	0	5	5	4	5	2	2	0	0	27
2	NIGON, Adam	g	4-8	1-2	2-4	0	3	3	3	11	- 1	1	0	5	30
3	GARDNER, Willis	g	4-8	0-2	3-3	2	1	3	1	11	2	1	0	1	32
1	FRANKLIN, Travis		1-3	0-0	0-3	1	0	1	3	2	1	0	0	1	9
4	WALKER, Marcus		4-12	2-5	0-0	0	0	0	2	10	2	3	0	0	19
0	PERRY, Harvey		2-6	0-2	0-0	2	5	7	3	4	2	2	0	2	16
	Team					2	3	5							
	Totals		27-58	5-17	12-18	10	21	31	18	71	11	11	0	9	200
31	FG % 1st Half: 14-30 46.7% FG % 1st Half: 1-9 11.1% FT % 1st Half: 3-3 100.0%	2r	d half: 4	-28 46.4 -8 50.0 -15 60.0	0% Gar	ne:	27-58 5-17 12-18	2	6.6% 9.4% 6.7%						Deadball tebounds 5

Officials: Bob Staffen, Mike Littlewood, Rick Batsell Technical fouls: UNLV-None. Colorado State-None. Attendance: 2757

Score by periods	1st	2nd	Total
UNLV	28	41	69
Calazada Stata	22	20	74

Official Basketball Box Score -- Game Totals -- Final Statistics Colorado State vs Utah

01-17-09 4:05 p.m. at Salt Lake City, Utah (Huntsman Center)

Colorado State 66 • 6-12, 1-3 MWC

			iotai	0-1 11		110	Douil	us							
##	Player		FG-FGA	FG-FGA	FT-FTA	Off	Def	Tot	PF	TP	Α	TO	Blk	Stl	Min
13	McFARLAND, Andre	f	1-5	1-4	0-0	0	1	1	1	3	2	1	0	0	28
32	OGIDE, Andy	f	8-15	0-0	3-3	5	5	10	4	19	2	3	1	1	26
11	CARR, Jesse	g	5-7	1-1	0-0	0	3	3	3	11	1	1	0	0	29
12	NIGON, Adam	g	0-3	0-2	0-0	1	0	1	2	0	1	0	0	3	20
43	GARDNER, Willis	g	2-5	0-2	3-4	1	0	1	1	7	0	2	2	0	31
04	WALKER, Marcus		2-11	1-3	4-4	2	2	4	2	9	2	1	0	0	27
14	FRANKLIN, Travis		0-1	0-0	1-2	0	0	0	0	1	0	0	0	0	6
20	PERRY, Harvey		4-10	4-6	3-4	1	7	8	3	15	2	1	0	0	21
44	BOCAR BA, Mame		0-2	0-0	1-2	1	2	3	0	1	0	0	1	0	12
	Team					1	0	1							
	Totals		22-59	7-18	15-19	12	20	32	16	66	10	9	4	4	200

FG % 1st Half: 12-26 46.2% 2nd half: 10-33 30.3% Game: 22-59 37.3% 3FG % 1st Half: 4-8 50.0% 2nd half: 3-10 30.0% Game: 7-18 38.9% FT % 1st Half: 7-10 70.0% 2nd half: 8-9 88.9% Game: 15-19 78.9% Total 3 Dtr

Utah 82 • 12-6, 3-1 MWC

				iolai	3-Fti		Re	Douil	us							
#	##	Player		FG-FGA	FG-FGA	FT-FTA	Off	Def	Tot	PF	TP	Α	то	Blk	StI	Min
-	15	BROWN, Carlon	f	4-9	1-2	4-5	1	6	7	1	13	8	3	1	0	34
4	15	GRIM, Morgan	f	2-3	0-0	1-1	0	5	5	1	5	0	0	1	1	15
	50	NEVILL, Luke	0	7-14	0-0	5-6	2	5	7	3	19	1	1	6	0	32
()5	DRCA, Luka	9	0-1	0-1	0-0	0	1	1	5	0	0	2	0	1	15
	11	BORHA, Lawrence	9	5-8	3-3	7-8	0	1	1	3	20	4	2	0	3	36
(01	CYPHERS, Jordan		0-1	0-1	0-0	0	0	0	2	0	0	0	0	0	3
()2	TAVITA, Jace		0-0	0-0	0-0	1	0	1	0	0	0	0	0	0	2
2	21	GREEN, Shaun		2-6	1-5	1-2	4	3	7	3	6	2	0	1	1	29
	31	DOWNIE, Jonathan		1-1	0-0	0-0	0	0	0	0	2	0	0	0	0	1
3	32	KEPKAY, Tyler		6-10	3-4	2-2	0	5	5	0	17	1	1	0	0	33
		Team					1	1	2							
		Totals		27-53	8-16	20-24	9	27	36	18	82	16	9	9	6	200

FG % 1st Half: 43-30 43.3% 2nd half: 14-23 60.9% Game: 27-53 50.9% 3FG % 1st Half: 4-9 44.4% 2nd half: 4-7 57.1% Game: 8-16 50.0% FT % 1st Half: 5-6 83.3% 2nd half: 15-18 83.3% Game: 20-24 83.3%

Officials: Mike Reed, Bill Kennedy, Brian Sorenson Technical fouls: Colorado State-None. Utah-None.

Attendance: 10235

Score by periods	1st	2nd	Total
Colorado State	35	31	66
Utah	35	47	82

Official Basketball Box Score -- Game Totals -- Final Statistics Air Force vs Colorado State 01-20-09 8:00 p.m. at Moby Arena, Fort Collins, Colo.

Air Force 56 • 9-9, 0-5 MWC

		lotai	3-Ptr		. Re	boun	as .							
##	Player	FG-FGA	FG-FGA	FT-FTA	Off	Def	Tot	PF	TP	Α	TO	Blk	StI	Min
31	HOLLAND, Matt f	7-11	7-11	4-6	2	3	5	4	25	0	1	0	0	38
42	JOHNSON, Anwar f	2-4	0-1	0-2	1	0	1	2	4	2	1	0	3	30
50	PARKER, Grant c	1-3	1-1	0-0	0	0	0	3	3	0	1	0	0	15
10	HENKE, Andrew g	3-8	1-5	2-4	1	4	5	4	9	0	4	1	3	34
35	WASHINGTON, Evan g	5-14	0-2	2-4	3	0	3	2	12	2	4	0	1	34
04	EL-AMIN, Saj	0-0	0-0	0-0	0	0	0	0	0	0	0	0	0	0+
13	NOONAN, Trevor	0-1	0-1	0-0	0	1	1	1	0	0	0	0	0	4
15	STEWART, Taylor	0-0	0-0	0-0	0	0	0	2	0	0	0	0	0	2
22	MERRIEX, Avery	0-1	0-1	0-0	0	0	0	0	0	0	0	0	0	1
32	HEMPSEY, Shawn	1-2	0-0	0-1	0	2	2	2	2	0	1	1	0	17
33	McLAIN, Mike	0-0	0-0	0-0	0	0	0	1	0	0	0	0	0	1
34	SCHAFER, Sammy	0-1	0-1	1-5	1	3	4	2	1	5	2	0	2	24
	Team				1	2	3							
	Totals	19-45	9-23	9-22	9	15	24	23	56	9	14	2	9	200

Colorado State 67 • 7-12, 2-3 MWC

		Total	3-Ptr		Re	boun	ds							
##	Player	FG-FGA	FG-FGA	FT-FTA	Off	Def	Tot	PF	TP	Α	TO	Blk	Stl	Min
13	McFARLAND, Andre f	3-4	1-2	0-0	1	5	6	1	7	1	2	2	0	28
32	OGIDE, Andy f	0-3	0-0	4-6	1	4	5	3	4	1	3	0	1	26
11	CARR, Jesse g	6-10	5-8	0-0	0	0	0	4	17	1	3	0	0	25
12	NIGON, Adam g	0-3	0-1	4-4	0	6	6	4	4	4	3	0	1	30
43	GARDNER, Willis g	4-8	1-4	2-2	0	1	1	3	11	6	1	2	1	34
01	FRANKLIN, Travis	4-5	0-0	4-5	2	5	7	4	12	1	1	1	1	25
03	CLAYMAN, Flynn	0-0	0-0	0-0	0	0	0	0	0	0	0	0	0	0+
15	ANNESE, Mike	0-0	0-0	0-0	0	0	0	1	0	0	0	0	0	0+
33	LEBSACK, Michael	0-0	0-0	0-0	0	0	0	0	0	0	0	0	0	0+
40	DUNN, Arin	3-4	2-3	2-3	0	2	2	1	10	0	2	0	2	19
44	BOCAR BA, Mame	0-2	0-0	2-3	1	1	2	1	2	0	0	0	0	13
	Team				1	0	1							
	Totals	20-39	9-18	18-23	6	24	30	22	67	14	15	- 5	6	200

FG % 1st Half: 9-20 45.0% 2nd half: 11-19 57.9% Game: 20-39 51.3% 3FG % 1st Half: 5-9 55.6% 2nd half: 4-9 44.4% Game: 9-18 50.0% FT % 1st Half: 6-10 60.0% 2nd half: 12-13 92.3% Game: 18-23 78.3%

Officials: Randy McCall, Ed Hightower, Stanley Reynolds Technical fouls: Air Force-None. Colorado State-Team. Attendance: 3266

Score by periods	1st	2nd	Total
Air Force	31	25	56
Colorado State	29	38	67

Official Basketball Box Score -- Game Totals -- Final Statistics Colorado State vs Wyoming Cowboys 01-24-09 4:00 PM at Laramie, Wyo. (Arena-Auditorium)

Colorado State 74 • 7-13 (2-4 MWC)

ARLAND, Andre	f	FG-FGA	FG-FGA	ET ETA										
	f			FI-FIA	Off	Def	Tot	PF	TP	Α	TO	Blk	StI	Min
DE A		3-8	2-4	0-0	1	5	6	2	8	1	0	0	1	25
DE, Andy	f	5-7	0-0	3-4	1	4	5	4	13	0	1	3	0	31
R, Jesse	g	8-15	3-8	2-3	1	3	4	5	21	4	2	0	1	36
ON, Adam	g	2-5	0-2	1-1	0	0	0	3	5	3	0	1	0	23
DNER, Willis	g	2-10	0-2	0-0	1	1	2	4	4	2	0	0	0	32
NKLIN, Travis		7-10	0-0	3-6	3	2	5	2	17	0	7	0	2	25
IN, Arin		2-2	2-2	0-0	0	1	1	0	6	0	2	0	1	19
AR BA, Mame		0-1	0-0	0-0	0	1	1	2	0	1	0	0	0	9
n					2	0	2							
ls		29-58	7-18	9-14	9	17	26	22	74	11	12	4	5	200
1	DN, Adam DNER, Willis NKLIN, Travis N, Arin AR BA, Mame n	DN, Adam g DNER, Willis g NKLIN, Travis N, Arin AR BA, Mame n	DN, Adam g 2-5 DNER, Willis g 2-10 NKLIN, Travis 7-10 N, Arin 2-2 AR BA, Mame 0-1	DN, Adam g 2-5 0-2 DNER, Willis g 2-10 0-2 RKLIN, Travis 7-10 0-0 N, Arin 2-2 2-2 AR BA, Mame 0-1 0-0	DN, Adam g 2-5 0-2 1-1 DNER, Willis g 2-10 0-2 0-0 NKLIN, Travis 7-10 0-0 3-6 N, Arin 2-2 2-2 0-0 AR BA, Mame 0-1 0-0 0-0	ON, Adam 9 2-5 0-2 1-1 0 DNER, Willis 9 2-10 0-2 0-0 1 NKLIN, Travis 7-10 0-0 3-6 3 N, Arin 2-2 2-2 0-0 0 AR BA, Mame 0-1 0-0 0-0 0 An 0-1 0-0 0-0 0	DN, Adam 9 2-5 0-2 1-1 0 0 0 DNER, Willis 9 2-10 0-2 0-0 1 1 1 NKLIIN, Travis 7-10 0-0 0-3-6 3 2 N, Arin 2-2 2-2 0-0 0 1 AR BA, Mame 0-1 0-0 0-0 0 1 2 0	DN, Adam 9 2-5 0-2 1-1 0 0 0 0 0 DNER, Willis 9 2-10 0-2 0-0 1 1 2 NKLIN, Travis 7-10 0-0 0-3-6 3 2 5 N, Arin 2-2 2-2 0-0 0 1 1 1 AR BA, Mame 0-1 0-0 0-0 0 1 1 1 1 n	DN, Adam 9 2-5 0-2 1-1 0 0 0 3 3 DNER, Willis 9 2-10 0-2 0-0 1 1 2 4 NKLIN, Travis 7-10 0-0 3-6 3 2 5 2 N, Arin 2-2 2-2 0-0 0 1 1 0 0 AR BA, Mame 0-1 0-0 0-0 0 1 1 2 0 2 0 2	ON, Adam 9 2-5 0-2 1-1 0 0 0 3 3 5 DNER, Willis 9 2-10 0-2 0-0 1 1 2 4 4 NKLIN, Travis 7-10 0-0 3-6 3 2 5 2 17 N, Arin 2-2 2-2 0-0 0 1 1 0 0 6 AR BA, Mame 0-1 0-0 0-0 0 1 2 0 2 N 2 0 2	ON, Adam 9 2-5 0-2 1-1 0 0 0 3 3 5 3 DNER, Willis 9 2-10 0-2 0-0 1 1 2 4 4 2 NKLIN, Travis 7-10 0-0 3-6 3 2 5 2 17 0 N, Arin 2-2 2-2 0-0 0 1 1 0 0 6 0 AR BA, Mame 0-1 0-0 0-0 0 1 2 0 2 1 0 0 0 0 1 1 2 0 1	ON, Adam 9 2-5 0-2 1-1 0 0 0 3 5 3 0 ONER, Willis 9 2-10 0-2 0-0 1 1 2 4 4 2 0 ONER, Willis 9 2-10 0-0 0-3 6 3 2 5 2 17 0 7 N, Arin 2-2 2-2 0-0 0 1 1 0 0 6 0 2 AR BA, Mame 0-1 0-0 0-0 0 1 1 2 0 1 0 1 0 0 0 0 0 0 0 1 0 0 0 0	DN, Adam 9 2-5 0-2 1-1 0 0 0 3 3 5 3 0 1 DNER, Willis 9 2-10 0-2 0-0 1 1 2 4 4 2 0 0 NKLIN, Travis 7-10 0-0 3-6 3 2 5 2 17 0 7 0 N, Arin 2-2 2-2 0-0 0 1 1 0 0 6 0 2 0 AR BA, Mame 0-1 0-0 0-0 0 1 1 2 0 0 1 0 0 0 0 0 0 0 0 0 0 0 0	DN, Adam 9 2-5 0-2 1-1 0 0 0 0 3 5 3 0 1 0 DNER, Willis 9 2-10 0-2 0-0 1 1 2 4 4 2 0 0 0 DNER, Willis 9 7-10 0-0 3-6 3 2 5 2 17 0 7 0 2 N, Arin 2-2 2-2 0-0 0 1 1 0 0 6 0 2 0 1 AR BA, Mame 0-1 0-0 0-0 0 1 1 2 0 1 0 0 0 0 0 0 0 0 0 0 0 0 0

3FG % 1st Half: 4-11 36.4% 2nd half: 3-7 42.9% Game: 7-18 38.9% FT % 1st Half: 3-5 60.0% 2nd half: 6-9 66.7% Game: 9-14 64.3%

Wyoming Cowboys 83 • 13-6 (2-3 MWC)

			Total	3-Ptr		Re	boun	ds į							
##	Player		FG-FGA	FG-FGA	FT-FTA	Off	Def	Tot	PF	TP	Α	TO	Blk	StI	Min
11	MUOJEKE, Afam	f	9-16	3-7	4-5	0	5	5	2	25	4	3	2	1	40
21	JOHNSON, Tyson	f	6-6	0-0	7-8	2	7	9	4	19	1	4	0	1	34
15	WADDELL, Adam	С	0-3	0-0	2-2	1	1	2	4	2	0	1	0	0	16
00	OGIRRI, Sean	g	4-7	1-4	2-2	1	2	3	2	11	3	1	0	3	36
23	EWING, Brandon	g	2-7	1-4	13-15	0	3	3	3	18	4	2	0	0	36
13	LINSKENS, Mikhail		0-0	0-0	0-0	0	0	0	0	0	0	0	0	0	2
25	THIAM, Djibril		4-5	0-1	0-2	3	1	4	1	8	2	1	2	1	25
32	DIAKITE, Mahamoud		0-0	0-0	0-0	0	0	0	0	0	0	0	0	0	3
51	DAVIS, A.J.		0-1	0-1	0-0	0	1	1	0	0	0	0	0	1	8
	Team					0	3	3				1			
	Totals		25-45	5-17	28-34	7	23	30	16	83	14	13	4	7	200

FG % 1st Half. 17-27 63.0% 2nd half. 8-18 44.4% Game: 25-45 55.6% 3FG % 1st Half. 4-11 36.4% 2nd half. 1-6 16.7% Game: 5-17 29.4% FT% 1st Half. 7-7 100.0% 2nd half. 21-27 77.8% Game: 28-34 82.4%

Officials: Verne Harris, Lonnie Dixon and Winston Stith Technical fouls: Colorado State-None. Wyoming Cowboys-None. Attendance: 7014

Score by periods	1st	2nd	Total
Colorado State	31	43	74
Wyoming Cowboys	45	38	83

Official Basketball Box Score -- Game Totals -- Final Statistics Colorado State vs New Mexico 01-28-09 7:35 PM MST at The Pit / Albuquerque, N.M.

Colorado State 50 • 7-14, 2-5 MWC
Total 3-Ptr

			· IUIAI	J=F ti		170	ooun	uo .							
##	Player		FG-FGA	FG-FGA	FT-FTA	Off	Def	Tot	PF	TP	Α	TO	Blk	StI	Min
13	McFARLAND, Andre	f	2-3	2-3	0-0	0	5	5	1	6	0	2	0	0	26
32	OGIDE, Andy	f	2-6	0-0	2-4	0	4	4	3	6	0	2	0	0	19
11	CARR, Jesse	g	5-12	2-5	3-4	1	2	3	3	15	4	3	0	0	33
12	NIGON, Adam	g	1-1	0-0	0-0	0	0	0	0	2	0	5	0	0	18
43	GARDNER, Willis	g	3-6	1-2	2-2	0	2	2	4	9	2	1	0	0	36
01	FRANKLIN, Travis		1-1	0-0	4-4	0	1	1	1	6	1	5	0	1	24
40	DUNN, Arin		0-2	0-0	0-0	0	2	2	3	0	2	0	0	2	28
44	BOCAR BA, Mame		1-1	0-0	0-0	0	1	1	3	2	0	1	1	0	7
54	VANDERVIEREN, Dan		1-3	0-0	2-5	1	3	4	5	4	1	1	0	0	9
	Team					0	1	1							
	Totals		16-35	5-10	13-19	2	21	23	23	50	10	20	1	3	200

FG % 1st Half: 5-17 29.4% 2nd half: 11-18 61.1% Game: 16-35 45.7% 3FG % 1st Half: 3-6 50.0% 2nd half: 2-4 50.0% Game: 5-10 50.0% FT % 1st Half: 6-9 66.7% 2nd half: 7-10 70.0% Game: 13-19 68.4%

	FT % 1st Half: 6-9	66.7%	2r	nd half: 7-	-10 70.	0% Gai	me:	13-19	6	8.4%						3
Ne	w Mexico 68 • 13-8,	4-2 MW	3													
				Total	3-Ptr		Re	boun	ds .							
##	Player			FG-FGA	FG-FGA	FT-FTA	Off	Def	Tot	PF	TP	Α	TO	Blk	Stl	Min
30	MARTINEZ, Romai	n	f	4-8	0-3	0-0	0	5	5	4	8	1	0	1	1	34
33	TOPPERT, Chad		f	4-13	2-7	8-9	2	2	4	1	18	0	1	0	0	33
53	FARIS, Daniel		f	6-7	0-0	2-5	4	4	8	4	14	1	1	1	1	27
05	GARY, Dairese		g	0-2	0-1	2-4	0	2	2	3	2	5	2	0	2	16
32	DANRIDGE, Tony		g	4-8	0-0	8-8	2	1	3	3	16	3	5	0	1	31
00	HARDEMAN, A.J.			1-2	0-0	0-0	0	0	0	1	2	0	0	0	0	7
02	WILLS, Jonathan			0-1	0-0	2-2	0	0	0	2	2	1	1	0	0	15
11	GARTH, Nate			1-3	1-3	3-4	0	0	0	1	6	3	0	0	3	25
15	BROWN, Will			0-2	0-0	0-0	2	1	3	2	0	0	0	0	0	12
	Team						0	3	3				1			
	Totals			20-46	3-14	25-32	10	18	28	21	68	14	11	2	8	200
;	FG % 1st Half: 8-23 BFG % 1st Half: 0-5 FT % 1st Half: 8-15	34.8% 0.0% 53.3%	2r	nd half: 3	-23 52.3 -9 33.3 -17 100.0	3% Gai	me:	20-46 3-14 25-32	2	3.5% 1.4% 8.1%						Deadball Rebound 2,2

Officials: Scott Thornley, Rick Batsell, Bill Kennedy Technical fouls: Colorado State-None. New Mexico-None. Attendance: 13157

Score by periods	1st	2nd	Total
Colorado State	19	31	50
Marian Marian	24	4.4	- 00

Official Basketball Box Score -- Game Totals -- Final Statistics San Diego State vs Colorado State 01-31-09 7:00 p.m. at Moby Arena, Fort Collins, Colo.

San Diego State 78 • 15-5, 5-2 MWC
Total 3-Ptr

		I otal	3-Ptr		Re	boun	as							
##	Player	FG-FGA	FG-FGA	FT-FTA	Off	Def	Tot	PF	TP	Α	TO	Blk	StI	Min
24	SHELTON, Tim f	2-2	0-0	1-2	0	1	1	0	5	1	1	0	0	15
31	WADE, Lorrenzo f	10-16	2-3	3-3	0	4	4	1	25	2	2	0	1	36
32	WHITE, Billy f	4-8	0-0	2-2	1	1	2	5	10	2	3	0	1	16
03	WILLIAMS, Richie g	1-2	1-1	0-0	0	2	2	3	3	3	5	0	3	26
23	GAY, D.J. g	4-7	2-4	0-0	0	0	0	0	10	1	1	0	0	32
10	HORTON, Bryan	0-0	0-0	0-0	0	0	0	0	0	0	0	0	0	3
15	SPAIN, Kyle	4-9	2-5	5-6	4	4	8	1	15	2	2	1	1	27
21	THOMAS, Matt	1-2	0-0	2-2	2	2	4	2	4	0	1	1	4	26
42	CHERIET, Mehdi	3-5	0-1	0-2	1	2	3	3	6	1	0	0	0	19
	Team				1	1	2							
	Totals	29-51	7-14	13-17	9	17	26	15	78	12	15	2	10	200

FG % 1st Half: 13-25 52.0% 2nd half: 16-26 61.5% Game: 29-51 56.9% 3FG % 1st Half: 5-9 55.6% 2nd half: 2-5 40.0% Game: 7-14 50.0% FT % 1st Half: 4-6 66.7% 2nd half: 9-11 81.8% Game: 13-17 76.5%

Colorado State 59 • 7-15, 2-6 MWC

		Total	3-Ptr		Re	boun	ds į							
##	Player	FG-FGA	FG-FGA	FT-FTA	Off	Def	Tot	PF	TP	Α	TO	Blk	StI	Min
13	McFARLAND, Andre	1-6	0-2	0-0	1	3	4	2	2	1	0	2	0	18
32	OGIDE, Andy	2-6	0-0	2-2	0	5	5	1	6	1	6	1	1	23
11	CARR, Jesse	1-6	0-3	0-0	0	0	0	1	2	2	3	0	0	25
12	NIGON, Adam	0-1	0-0	3-4	0	0	0	1	3	0	2	0	1	11
43	GARDNER, Willis	5-7	2-2	0-0	1	0	1	0	12	0	2	0	1	30
01	FRANKLIN, Travis	2-4	0-0	1-1	4	1	5	3	5	0	2	0	0	22
04	WALKER, Marcus	5-11	0-5	2-2	1	2	3	0	12	3	2	0	0	27
20	PERRY, Harvey	3-7	2-4	2-2	2	1	3	1	10	3	2	1	0	16
40	DUNN, Arin	0-0	0-0	0-0	0	1	1	1	0	0	0	0	0	11
44	BOCAR BA, Mame	1-3	0-0	0-0	2	1	3	2	2	1	1	0	0	5
54	VANDERVIEREN, Dan	2-2	0-0	1-2	2	0	2	3	5	0	0	0	0	12
	Team				1	1	2							
	Totals	22-53	4-16	11-13	14	15	29	15	59	11	20	4	3	200

 FG % 1st Half:
 10-30
 33.3%
 2nd half:
 12-23
 52.2%
 Game:
 22-53
 41.5%

 3FG % 1st Half:
 2-9
 22.2%
 2nd half:
 2-7
 28.6%
 Game:
 4-16
 25.0%

 FT % 1st Half:
 2-2
 100.0%
 2nd half:
 9-11
 81.8%
 Game:
 11-13
 84.6%

Officials: Bobby Vetkoetter, Bobby Jacobs, Jimmy Casas Technical fouls: San Diego State-None. Colorado State-None. Attendance: 4009

Score by periods	1st	2nd	Total
San Diego State	35	43	78
Colorado State	24	35	59

Official Basketball Box Score -- Game Totals -- Final Statistics TCU vs Colorado State 02-07-09 7 p.m. MT at Moby Arena, Fort Collins, Colo.

TCU 65 • 13-10, 4-5 MWC

		Total	3-Ptr											
##	Player	FG-FGA	FG-FGA	FT-FTA	Off	Def	Tot	PF	TP	Α	TO	Blk	StI	Min
13	RUZGAS, Edvinas 1	4-11	1-7	2-2	1	3	4	1	11	0	1	0	0	34
32	LANGFORD, Kevin 1	7-8	1-1	4-4	0	3	3	3	19	4	1	1	0	36
42	ORTIZ, John	0-0	0-0	0-0	0	2	2	0	0	0	1	0	0	5
05	MOSS, Ronnie	3-8	1-5	4-4	1	7	8	4	11	0	3	0	1	33
23	ROSE, Kavon	1-3	0-2	1-1	0	0	0	1	3	5	2	0	0	16
01	BULJAN, Zvonko	3-4	2-2	0-0	1	4	5	4	8	3	3	0	0	26
03	EBIE, Jason	2-4	2-4	1-3	0	0	0	1	7	2	1	0	0	19
12	LANCON, Logan	0-1	0-1	0-0	1	0	1	3	0	0	0	0	0	4
22	MITCHEM, Keion	2-5	0-3	0-0	0	1	1	5	4	1	2	0	0	15
24	BUTLER, Kevin	1-1	0-0	0-2	1	1	2	0	2	0	0	0	0	12
	Team				0	3	3							
	Totals	23-45	7-25	12-16	5	24	29	22	65	15	14	1	1	200
	EC % 1ct Holf: 11 31 E3 4%	and half: 1	24 50	ne/ Car	mo:	22.45	-	1 10/						Doodholl

FG % 1st Halff. 11-21 52.4% 2nd half. 12-24 50.0% Game: 23-45 51.1% 3FG % 1st Halff. 14-21 33.3% 2nd half. 3-13 23.1% Game: 7-25 28.0% FT % 1st Half. 1-4 25.0% 2nd half. 11-12 91.7% Game: 12-16 75.0%

Total 3-Ptr

Colorado State 71 • 8-15, 3-6 MWC

		iotai	0-1 11		110	Douil	us							
##	Player	FG-FGA	FG-FGA	FT-FTA	Off	Def	Tot	PF	TP	Α	TO	Blk	StI	Min
13	McFARLAND, Andre f	1-3	1-3	0-0	0	2	2	2	3	0	0	0	0	16
32	OGIDE, Andy f	1-3	0-0	2-4	0	1	1	4	4	1	1	0	0	21
11	CARR, Jesse g	5-8	0-1	6-8	0	1	1	0	16	2	1	0	3	36
12	NIGON, Adam g	0-3	0-2	2-2	0	0	0	1	2	0	1	0	1	10
43	GARDNER, Willis g	3-6	0-2	4-4	2	4	6	3	10	5	0	0	1	35
01	FRANKLIN, Travis	1-3	0-0	3-4	0	3	3	4	5	0	0	1	1	22
04	WALKER, Marcus	6-12	2-4	6-9	0	2	2	2	20	2	0	0	2	30
20	PERRY, Harvey	5-6	1-1	0-0	2	5	7	0	11	1	0	0	0	18
40	DUNN, Arin	0-1	0-0	0-0	0	1	1	1	0	0	0	0	0	6
44	BOCAR BA, Mame	0-0	0-0	0-0	0	0	0	1	0	0	0	0	0	6
	Team				0	1	1							
	Totals	22-45	4-13	23-31	4	20	24	18	71	11	3	1	8	200

FG % 1st Halff: 9-21 42.9% 2nd half: 13-24 54.2% Game: 22-45 48.9% 3FG % 1st Halff: 17-7 14.3% 2nd half: 3-6 50.0% Game: 4-13 30.8% FT % 1st Halff: 8-10 80.0% 2nd half: 15-21 17.14% Game: 23-31 74.2%

Officials: Stanley Reynolds, Mike Giarratano, Martin Cota Technical fouls: TCU-None. Colorado State-None. Attendance: 2707

Score by periods	1st	2nd	Total
TCU	27	38	65
Colorado State	27	44	71

Official Basketball Box Score -- Game Totals -- Final Statistics Colorado State vs BYU
02-11-09 6:05 pm at Marriott Center, Provo, Utah

Colorado State 60 • 8-16, 3-7

		Total	3-Ptr		Re	boun	ds .							
##	Player	FG-FGA	FG-FGA	FT-FTA	Off	Def	Tot	PF	TP	Α	TO	Blk	StI	Min
13	McFARLAND, Andre f	1-6	1-6	1-2	0	1	1	0	4	1	0	0	2	25
32	OGIDE, Andy f	2-11	0-0	2-3	3	2	5	2	6	1	2	1	0	28
04	WALKER, Marcus g	8-20	3-8	0-1	0	0	0	2	19	0	0	0	1	34
11	CARR, Jesse g	4-10	1-4	0-0	0	1	1	1	9	3	4	0	1	29
43	GARDNER, Willis g	3-6	1-1	5-5	0	3	3	3	12	1	0	1	2	31
01	FRANKLIN, Travis	1-3	0-0	3-5	2	0	2	4	5	0	1	1	0	11
12	NIGON, Adam	0-2	0-2	0-0	0	2	2	2	0	2	0	0	3	10
20	PERRY, Harvey	1-6	1-3	0-0	0	3	3	2	3	0	2	0	0	22
40	DUNN, Arin	1-2	0-1	0-0	0	2	2	1	2	0	0	0	0	10
	Team				3	3	6							
	Totals	21-66	7-25	11-16	8	17	25	17	60	8	9	3	9	200

FG % 1st Half: 10-31 32.3% 2nd half: 11-35 31.4% Game: 21-86 31.8% 3FG % 1st Half: 4-11 36.4% 2nd half: 3-14 21.4% Game: 7-25 28.0% ET% 1st Half: 3-5 60.0% 2nd half: 8-11 72.7% Game: 11-16 88.8%

BYU 94 • 18-5, 6-3

		Total	3-Ptr		Re	boun	ds							
##	Player	FG-FG/	FG-FGA	FT-FTA	Off	Def	Tot	PF	TP	Α	TO	Blk	StI	Min
30	CUMMARD, Lee	6-9	0-2	2-2	0	5	5	3	14	4	4	0	0	22
45	TAVERNARI, Jonathan	8-11	5-5	0-0	1	10	11	1	21	4	1	0	0	28
54	MILES, Chris	4-6	0-0	0-0	2	0	2	2	8	2	2	0	0	16
04	EMERY, Jackson	1-1	1-1	0-0	0	3	3	2	3	8	3	0	1	20
32	FREDETTE, Jimmer	5-10	2-4	3-3	0	3	3	1	15	4	2	0	1	33
01	ABOUO, Charles	3-5	2-2	3-5	0	6	6	2	11	1	0	0	0	17
02	MORGAN, JR., Lamont	1-2	0-1	0-0	0	3	3	1	2	5	2	1	0	24
05	ROSE, Archie	0-1	0-1	2-2	0	0	0	0	2	0	1	0	0	4
15	ANDERSON, James	8-11	0-0	0-1	2	5	7	4	16	0	1	2	1	23
34	HARTSOCK, Noah	1-1	0-0	0-2	0	4	4	2	2	0	2	1	0	13
	Team				2	3	5							
	Totals	37-57	10-16	10-15	7	42	49	18	94	28	18	4	3	200

FG % 1st Half: 21-29 72.4% 2nd half: 16-28 57.1% Game: 37-57 64.9% 3FG % 1st Half: 7-9 77.8% 2nd half: 3-7 42.9% Game: 10-16 62.5% FT % 1st Half: 2-2 100.0% 2nd half: 8-13 61.5% Game: 10-15 66.7%

Officials: Bob Staffen, Mike Reed, Kevin Brill Technical fouls: Colorado State-None. BYU-None. Attendance: 11772

Score by periods	1st	2nd	Total
Colorado State	27	33	60
BYU	51	43	94

Official Basketball Box Score -- Game Totals -- Final Statistics Colorado State vs UNLV

02-14-09 7:00 p.m. at Tarkanian Court, Thomas & Mack Center

Colorado State 70 • 8-17, 3-8

			Total	3-Ptr		Re	boun	ds							
##	Player		FG-FGA	FG-FGA	FT-FTA	Off	Def	Tot	PF	TP	Α	TO	Blk	StI	Min
13	McFARLAND, Andre	f	2-6	1-2	6-6	0	1	1	3	11	2	0	0	0	27
32	OGIDE, Andy	f	5-10	0-1	2-3	0	6	6	2	12	0	2	1	0	32
04	WALKER, Marcus	g	9-17	0-6	0-0	1	3	4	3	18	2	2	0	2	37
11	CARR, Jesse	g	1-4	1-4	0-0	0	0	0	0	3	5	3	0	0	25
43	GARDNER, Willis	g	1-5	1-2	1-2	0	3	3	1	4	3	2	0	0	27
01	FRANKLIN, Travis		2-3	0-0	5-5	2	3	5	2	9	0	0	1	0	9
12	NIGON, Adam		1-1	0-0	1-1	0	3	3	1	3	0	1	0	0	12
15	ANNESE, Mike		0-0	0-0	0-0	0	0	0	0	0	0	0	0	0	2
20	PERRY, Harvey		3-6	2-3	2-2	3	2	5	4	10	0	5	0	0	16
40	DUNN, Arin		0-3	0-0	0-0	0	2	2	2	0	3	0	0	1	13
	Team					2	1	3							
	Totals		24-55	5-18	17-19	8	24	32	18	70	15	15	2	3	200

FG % 1st Half: 10-22 45.5% 2nd half: 14-33 42.4% 3FG % 1st Half: 3-8 37.5% 2nd half: 2-10 20.0% FT % 1st Half: 11-13 84.6% 2nd half: 6-6 100.0%

UNLV 89 • 19-6, 7-4

			lotal	3-Ptr		Re	boun	ds .							
##	Player		FG-FGA	FG-FGA	FT-FTA	Off	Def	Tot	PF	TP	Α	TO	Blk	StI	Min
45	DARGER, Joe	f	5-8	3-5	0-0	0	1	1	2	13	0	1	0	2	23
00	BELLFIELD, Oscar	g	4-6	1-2	4-4	2	2	4	2	13	6	0	0	1	35
01	ADAMS, Wink	g	4-10	1-4	1-5	0	3	3	2	10	4	1	0	2	26
24	ROUGEAU, Rene	g	6-11	0-0	2-4	2	4	6	2	14	3	1	1	0	26
33	WILLIS, Tre'Von	g	8-12	1-3	4-6	1	4	5	2	21	6	2	0	2	32
02	WALLACE, Kendall		1-3	1-3	0-1	1	1	2	1	3	1	1	0	0	15
03	RUTLEDGE, Mareceo		4-6	4-4	0-0	1	1	2	2	12	0	0	0	1	19
10	HOFFMAN, Scott		0-1	0-1	0-0	0	0	0	0	0	0	0	0	0	2
12	MASSAMBA, Brice		1-1	0-0	0-0	0	1	1	1	2	0	0	0	0	2
13	KETCHUM, Rob		0-0	0-0	0-0	0	1	1	1	0	0	0	0	0	2
15	MITCHELL, DeShawn		0-2	0-0	1-2	2	2	4	1	1	3	2	0	0	9
44	SANTEE, Darris		0-1	0-0	0-0	0	1	1	0	0	0	0	0	0	9
	Team					1	3	4							
	Totals		33-61	11-22	12-22	10	24	34	16	89	23	8	1	8	200

FG % 1st Half: 20-31 64.5% 2nd half: 13-30 43.3% 3FG % 1st Half: 8-11 72.7% 2nd half: 3-11 27.3% FT % 1st Half: 3-4 75.0% 2nd half: 9-18 50.0%

Officials: Lonnie Dixon, Newton Chelette, D.G. Nelson Technical fouls: Colorado State-None. UNLV-None.

Attendance: 13529

Score by periods	1st	2nd	Total
Colorado State	34	36	70
LINI V	51	38	89

Official Basketball Box Score -- Game Totals -- Final Statistics Utah vs Colorado State

01-18-09 6 p.m. MT at Moby Arena, Fort Collins, Colo.

Utah 89 • 19-7, 10-2 MWC

		IUlai	3-F ti		1/6	Douil	us							
##	Player	FG-FGA	FG-FGA	FT-FTA	Off	Def	Tot	PF	TP	Α	TO	Blk	Stl	Min
14	TILLIE, Kim f	0-2	0-0	2-2	2	3	5	3	2	0	0	0	1	16
15	BROWN, Carlon f	5-15	0-1	2-4	0	3	3	2	12	3	0	0	1	33
50	NEVILL, Luke c	8-11	0-0	7-7	4	10	14	3	23	0	2	7	0	38
05	DRCA, Luka g	2-5	1-3	0-0	0	2	2	5	5	1	4	0	0	21
11	BORHA, Lawrence g	6-10	3-7	1-1	2	3	5	3	16	2	2	1	1	43
02	TAVITA, Jace	0-1	0-0	0-0	0	0	0	0	0	2	0	0	0	6
21	GREEN, Shaun	1-2	0-1	2-2	1	3	4	2	4	2	2	1	0	28
32	KEPKAY, Tyler	9-16	3-7	6-7	2	3	5	1	27	0	1	0	0	40-
	Team				1	1	2							
	Totals	31-62	7-19	20-23	12	28	40	19	89	10	11	9	3	225

FG % 1st Half: 13-32 40.6% 2nd half: 15-24 62.5% OT: 3-6 50.0% 3FG % 1st Half: 4-1 36.4% 2nd half: 3-8 37.5% OT: 0-0 0.0% FT % 1st Half: 4-4 100.0% 2nd half: 6-9 66.7% OT: 10-101 100.0%

Colorado State 79 • 8-18, 3-9 MWC

		Total	3-Ptr		Re	boun	ds							
##	Player	FG-FGA	FG-FGA	FT-FTA	Off	Def	Tot	PF	TP	Α	TO	Blk	StI	Min
13	McFARLAND, Andre f	2-7	1-4	0-0	2	1	3	2	5	0	0	0	0	27
32	OGIDE, Andy f	7-13	0-0	1-3	0	2	2	5	15	0	1	1	2	32
04	WALKER, Marcus g	8-20	3-4	3-4	0	5	5	4	22	4	3	0	3	40-
20	PERRY, Harvey g	1-4	1-3	0-1	1	3	4	4	3	3	2	0	1	28
43	GARDNER, Willis g	6-12	1-3	5-7	5	2	7	0	18	0	1	1	1	39
01	FRANKLIN, Travis	2-3	0-0	6-7	1	1	2	2	10	1	0	0	1	20
12	NIGON, Adam	1-1	0-0	0-0	0	0	0	0	2	0	1	0	1	4
40	DUNN, Arin	1-2	1-2	0-0	0	1	1	2	3	1	0	0	0	24
44	BOCAR BA, Mame	0-2	0-0	1-2	0	4	4	2	1	0	1	0	0	11
	Team				4	3	7							
	Totals	28-64	7-16	16-24	13	22	35	21	79	9	9	2	9	225

FG % 1st Half: 14-30 46.7% 2nd half: 13-27 3FG % 1st Half: 4-9 44.4% 2nd half: 3-5 FT % 1st Half: 6-9 66.7% 2nd half: 6-11

Officials: Randy McCall, Winston Stith, Kelly Self Technical fouls: Utah-None. Colorado State-None. Attendance: 2246

Score by periods	1st	2nd	ОТ	Total
Utah	34	39	16	89
Colorado State	38	35	6	79

Official Basketball Box Score -- Game Totals -- Final Statistics Colorado State vs Air Force 02-21-09 4:05 p.m. at USAFA, Colo. (Clune Arena)

Colorado State 71 • 9-18, 4-9 MWC

		Total	3-Ptr		Re	boun	ds							
##	Player	FG-FGA	FG-FGA	FT-FTA	Off	Def	Tot	PF	TP	Α	TO	Blk	StI	Min
13	McFARLAND, Andre f	4-7	4-7	1-2	0	2	2	3	13	0	1	0	0	26
32	OGIDE, Andy f	4-7	0-0	2-2	1	4	5	4	10	1	4	1	0	21
04	WALKER, Marcus g	7-13	4-6	2-2	1	0	1	2	20	1	1	0	1	39
20	PERRY, Harvey g	0-3	0-2	0-1	0	2	2	2	0	3	0	2	0	18
43	GARDNER, Willis g	3-8	0-2	2-2	3	3	6	4	8	6	2	1	3	37
01	FRANKLIN, Travis	2-5	0-0	2-3	1	2	3	3	6	0	1	0	0	17
12	NIGON, Adam	4-4	0-0	1-1	0	2	2	1	9	2	2	0	2	25
21	SIMMONS, Josh	0-0	0-0	0-0	0	0	0	0	0	0	0	0	0	1
40	DUNN, Arin	1-3	1-2	2-2	1	2	3	1	5	1	1	0	1	16
	Team				2	1	3							
	Totals	25-50	9-19	12-15	9	18	27	20	71	14	12	4	7	200

FG % 1st Half: 17-29 58.6% 2nd half: 8-21 3FG % 1st Half: 4-8 50.0% 2nd half: 5-11 FT % 1st Half: 3-3 100.0% 2nd half: 9-12 Deadball Rebounds

Air Force 66 • 9-17, 0-13 MWC

			Total	3-Ptr		Re	boun	ds							
##	Player		FG-FGA	FG-FGA	FT-FTA	Off	Def	Tot	PF	TP	Α	TO	Blk	StI	Min
15	STEWART, Taylor	f	2-2	1-1	0-1	0	1	1	2	5	1	1	0	1	18
31	HOLLAND, Matt	f	1-7	1-5	2-2	1	1	2	1	5	1	2	2	2	31
34	SCHAFER, Sammy	С	4-4	0-0	0-0	0	0	0	4	8	1	1	1	1	19
32	HEMPSEY, Shawn	g	0-1	0-1	0-0	0	1	1	0	0	- 1	0	0	0	8
42	JOHNSON, Anwar	g	3-6	0-0	2-2	1	3	4	3	8	4	1	0	0	31
04	EL-AMIN, Saj		0-0	0-0	0-0	0	0	0	0	0	0	0	0	0	0+
10	HENKE, Andrew		8-10	6-7	7-8	0	4	4	2	29	3	3	0	1	31
22	MERRIEX, Avery		0-0	0-0	0-0	0	0	0	1	0	0	0	0	0	10
35	WASHINGTON, Evan		3-7	2-2	1-2	0	6	6	0	9	2	3	0	0	31
50	PARKER, Grant		0-1	0-1	2-3	0	1	1	1	2	1	3	0	2	21
	Team					0	2	2							
	Totals		21-38	10-17	14-18	2	19	21	14	66	14	14	3	7	200

FG % 1st Half: 12-18 66.7% 2nd half: 9-20 45.0% 3FG % 1st Half: 6-10 60.0% 2nd half: 4-7 57.1% FT % 1st Half: 8-10 80.0% 2nd half: 6-8 75.0%

Officials: Verne Harris, Bobby Jacobs, Kevin Brill Technical fouls: Colorado State-None. Air Force-None. Attendance: 3675

Score by periods	1st	2nd	Total
Colorado State	41	30	71
Air Force	38	28	66

Official Basketball Box Score -- Game Totals -- Final Statistics Wyoming Cowboys vs Colorado State 02-25-09 6:00 p.m. at Moby Arena, Fort Collins, Colo.

Wyoming Cowboys 82 • 17-10, 6-7 MWC

			i otai	3-Ptr	etr Rebounds										
##	Player		FG-FGA	FG-FGA	FT-FTA	Off	Def	Tot	PF	TP	Α	TO	Blk	StI	Min
11	MUOJEKE, Afam	f	7-11	2-5	3-4	0	7	7	1	19	1	1	0	0	32
21	JOHNSON, Tyson	f	5-10	0-0	2-2	2	5	7	4	12	2	2	0	0	28
15	WADDELL, Adam	۱ ۵	0-1	0-0	1-2	0	0	0	1	1	1	2	0	0	11
00	OGIRRI, Sean	9	3-9	3-5	0-0	0	1	1	4	9	1	0	0	0	35
23	EWING, Brandon	9	5-8	0-2	11-13	0	5	5	1	21	9	3	0	0	40
05	DERMODY, Ryan		3-4	1-2	0-1	0	1	1	2	7	0	0	0	0	9
13	LINSKENS, Mikhail		0-0	0-0	0-0	0	0	0	0	0	0	0	0	0	5
25	THIAM, Djibril		4-6	0-1	1-2	1	4	5	5	9	1	3	2	1	32
51	DAVIS, A.J.		2-2	0-0	0-0	1	2	3	0	4	0	0	0	0	8
	Team					2	1	3							
	Totals		29-51	6-15	18-24	6	26	32	18	82	15	11	2	1	200

FG % 1st Half: 11-26 42.3% 2nd half: 18-25 72.0% Game: 29-51 56.9% 3FG % 1st Half: 2-10 20.0% 2nd half: 4-5 80.0% Game: 6-15 40.0% FT% 1st Half: 9-13 80.2% 2nd half: 9-11 81.8% Game: 18-24 75.0%

Colorado State 79 • 9-19, 4-10 MWC

		Total	3-Ptr		Re	boun	ds							
##	Player	FG-FGA	FG-FGA	FT-FTA	Off	Def	Tot	PF	TP	Α	TO	Blk	StI	Min
13	McFARLAND, Andre f	5-10	5-9	1-2	0	4	4	4	16	2	0	0	0	35
32	OGIDE, Andy f	7-15	0-0	5-6	0	6	6	4	19	1	0	1	1	27
04	WALKER, Marcus g	6-18	2-7	1-2	1	0	1	3	15	3	0	0	0	34
20	PERRY, Harvey	3-5	2-4	0-3	3	3	6	3	8	3	3	0	2	29
43	GARDNER, Willis g	5-8	0-2	5-10	1	1	2	1	15	1	0	0	0	37
01	FRANKLIN, Travis	1-2	0-0	2-2	0	3	3	2	4	0	1	0	0	16
12	NIGON, Adam	0-0	0-0	0-0	0	0	0	0	0	0	0	0	0	2
40	DUNN, Arin	0-0	0-0	0-0	0	0	0	1	0	0	0	0	0	9
44	BOCAR BA, Mame	0-1	0-0	2-2	2	2	4	1	2	0	2	0	0	11
	Team				3	0	3							
	Totals	27-59	9-22	16-27	10	19	29	19	79	10	6	1	3	200

Officials: Scott Thornley, Bob Staffen, Mark Reischling Technical fouls: Wyoming Cowboys-None. Colorado State-None. Attendance: 5556

Score by periods	1st	2nd	Total
Wyoming Cowboys	33	49	82
Colorado State	35	44	79

Official Basketball Box Score -- Game Totals -- Final Statistics New Mexico vs Colorado State 02-28-09 7 pm at Moby Arena (Fort Collins, Colo.)

New Mexico 81 • 19-10, 10-4 MWC

			Total	3-Ptr		Re	boun	ds							
##	Player		FG-FGA	FG-FGA	FT-FTA	Off	Def	Tot	PF	TP	Α	TO	Blk	Stl	Min
30	MARTINEZ, Roman	f	5-11	3-7	0-0	4	8	12	3	13	1	3	0	1	42
32	DANRIDGE, Tony	f	4-13	0-0	4-6	1	5	6	2	12	1	0	0	0	43
53	FARIS, Daniel	f	2-8	0-0	4-6	2	6	8	5	8	3	4	3	0	39
05	GARY, Dairese	g	5-9	0-2	8-11	2	2	4	5	18	8	5	0	1	39
23	MCDONALD, Phillip	g	0-2	0-1	0-0	0	3	3	2	0	0	2	0	0	19
00	HARDEMAN, A.J.		2-3	0-0	0-0	1	1	2	2		0	0	0	0	5
02	WILLS, Jonathan		1-1	1-1	0-0	0	1	1	2	3	0	0	0	0	12
11	GARTH, Nate		1-2	1-1	0-0	0	0	0	2	3	0	0	0	0	12
15	BROWN, Will		0-0	0-0	1-2	1	3	4	0	1	1	0	0	1	8
33	TOPPERT, Chad		6-13	5-11	2-4	0	3	3	3	19	1	2	1	2	32
	Team					0	0	0							
	Totals		26-62	10-23	19-29	11	32	43	26	81	15	16	4	5	251
3	FG % 1st Half: 11-24 45.8% FG % 1st Half: 4-6 66.7% FT % 1st Half: 4-6 66.7%	2r	id half: 4	28 32. -13 30. -17 58.	3% OT:	6-10 2-4 5-6		60.09 50.09 83.39	6	Game: Game: Game:	26-6 10-2 19-2	23	41.9% 43.5% 65.5%	, F	Deadball Rebounds 5

Colorado State 79 • 9-20, 4-11 MWC

		Total	3-Ptr		Re	boun	ds							
##	Player	FG-FGA	FG-FGA	FT-FTA	Off	Def	Tot	PF	TP	Α	TO	Blk	StI	Min
13	McFARLAND, Andre	2-7	2-6	5-5	0	5	5	3	11	0	2	0	0	47
32	OGIDE, Andy	2-5	0-0	0-0	0	0	0	5	4	0	2	0	0	10
04	WALKER, Marcus	12-26	1-6	8-11	0	3	3	4	33	4	6	0	2	45
20	PERRY, Harvey	4-8	0-3	5-7	5	5	10	3	13	0	1	0	0	34
43	GARDNER, Willis	1-9	1-3	3-4	0	2	2	4	6	2	1	0	1	48
01	FRANKLIN, Travis	1-5	0-0	5-7	2	4	6	3	7	2	1	1	3	30
12	NIGON, Adam	0-0	0-0	0-0	1	1	2	0	0	0	0	0	0	6
40	DUNN, Arin	1-1	1-1	0-0	0	1	1	0	3	1	1	0	0	13
44	BOCAR BA, Mame	0-1	0-0	2-2	1	5	6	1	2	0	1	0	0	17
	Team				5	4	9				2			
	Totals	23-62	5-19	28-36	14	30	44	23	79	9	17	1	6	250

FG % 1st Half: 7-21 33.3% 2nd half: 11-27 40.7% OT: 5-14 35.7% Game: 23-62 37.1% Deadball 3FG % Ist Half: 2-7 28.6% 2nd half: 2-9 22.2% OT: 6-13 33.3% Game: 5-19 26.3% Rebounds FT % 1st Half: 7-9 77.8% 2nd half: 15-17 88.2% OT: 6-10 60.0% Game: 28-36 77.8% 1

Officials: Rick Batsell, Ruben Ramos, Michael Irving Technical fouls: New Mexico-None. Colorado State-None. Attendance: 3023

| 1st | 2nd | OT | OT2 | Total | | 30 | 32 | 9 | 10 | 81 | | 23 | 39 | 9 | 8 | 79 | Score by periods New Mexico Colorado State

Official Basketball Box Score -- Game Totals -- Final Statistics Colorado State vs San Diego State 03-04-09 7:05 p.m. at Cox Arena, San Diego, Calif.

Colorado State 59 • 9-21 (4-12 MWC)

		Total	3-Ptr		Re	boun	ds							
##	Player	FG-FGA	FG-FGA	FT-FTA	Off	Def	Tot	PF	TP	Α	TO	Blk	Stl	Min
13	McFARLAND, Andre f	1-3	1-3	2-2	0	4	4	2	5	3	1	0	0	25
32	OGIDE, Andy f	4-10	0-0	0-0	2	2	4	2	8	0	0	0	1	23
04	WALKER, Marcus g	8-22	3-9	5-5	0	2	2	2	24	4	2	1	3	37
20	PERRY, Harvey g	1-8	0-2	2-2	3	3	6	3	4	0	2	2	0	28
43	GARDNER, Willis g	4-9	1-4	2-2	0	0	0	1	11	3	4	0	2	36
01	FRANKLIN, Travis	1-3	0-0	3-5	3	5	8	4	5	1	1	0	0	24
12	NIGON, Adam	0-1	0-0	0-0	0	1	1	0	0	0	0	0	0	4
40	DUNN, Arin	0-1	0-1	0-0	0	1	1	2	0	1	0	0	0	9
44	BOCAR BA, Mame	1-2	0-0	0-0	2	1	3	1	2	0	3	0	0	14
	Team				3	3	6							
	Totals	20-59	5-19	14-16	13	22	35	17	59	12	13	3	6	200

FG % 1st Half: 13-29 44.8% 2nd half: 7-30 23.3% Game: 20-59 33.9% 3FG % 1st Half: 3-6 50.0% 2nd half: 21-3 15.4% Game: 5-19 26.3% FT % 1st Half: 4-6 66.7% 2nd half: 10-10 100.0% Game: 14-16 87.5%

San Diego State 68 • 20-8 (10-5 MWC)

		Total	3-Ptr		Re	boun	ds .							
##	Player	FG-FGA	FG-FGA	FT-FTA	Off	Def	Tot	PF	TP	Α	TO	Blk	Stl	Min
15	SPAIN, Kyle f	2-8	0-3	6-6	3	7	10	0	10	2	1	0	0	32
24	SHELTON, Tim f	7-10	0-0	0-1	2	3	5	5	14	1	1	0	0	30
31	WADE, Lorrenzo f	5-9	0-2	0-1	1	4	5	2	10	6	3	0	3	35
43	AMOROSO, Ryan f	6-11	2-2	0-0	1	2	3	3	14	1	2	1	1	24
03	WILLIAMS, Richie g	3-6	1-3	2-5	1	2	3	2	9	0	1	1	3	24
21	THOMAS, Matt	2-4	0-0	0-2	1	2	3	2	4	0	2	0	1	21
23	GAY, D.J.	0-4	0-3	0-0	0	3	3	2	0	3	1	0	0	19
42	CHERIET, Mehdi	3-5	1-1	0-0	1	1	2	1	7	1	1	1	1	15
	Team				2	0	2							
	Totals	28-57	4-14	8-15	12	24	36	17	68	14	12	3	9	200

FG % 1st Half: 17-32 53.1% 2nd half: 11-25 44.0% Game: 28-57 49.1% 3FG % 1st Half: 2-7 28.6% 2nd half: 2-7 28.6% Game: 4-14 28.6% FT % 1st Half: 0-1 0.0% 2nd half: 8-14 57.1% Game: 8-15 53.3%

Officials: Scott Thomley, David Hall, Randy McCall Technical fouls: Colorado State-None. San Diego State-None. Attendance: 5350

Score by periods	1st	2nd	Total
Colorado State	33	26	59
San Diego State	36	32	68

Official Basketball Box Score -- Game Totals -- Final Statistics Air Force vs Colorado State 03-11-09 2:00 PM at Las Vegas, Nev. (Thomas & Mack Center)

Air Force 71 • 10-20

			Total	3-Ptr		Re	boun	ds							
##	Player		FG-FGA	FG-FGA	FT-FTA	Off	Def	Tot	PF	TP	Α	TO	Blk	StI	Min
31	HOLLAND, Matt	f	1-1	0-0	0-0	0	2	2	4	2	2	1	1	0	18
42	JOHNSON, Anwar	f	7-10	0-0	1-4	0	1	1	3	15	3	3	0	1	35
34	SCHAFER, Sammy	С	0-1	0-1	0-0	0	0	0	1	0	1	0	0	0	10
15	STEWART, Taylor	g	1-5	0-3	0-0	0	2	2	1	2	1	1	1	0	23
22	MERRIEX, Avery	g	0-1	0-1	0-0	0	0	0	0	0	0	0	0	1	3
10	HENKE, Andrew		5-8	2-4	6-6	0	4	4	4	18	1	1	0	1	30
13	NOONAN, Trevor		2-5	0-2	0-0	1	1	2	3	4	1	1	0	1	16
35	WASHINGTON, Evan		5-5	2-2	6-8	1	6	7	0	18	1	1	1	0	35
50	PARKER, Grant		5-7	1-3	1-1	1	0	1	3	12	2	1	1	2	30
	Team					0	1	1							
	Totals		26-43	5-16	14-19	3	17	20	19	71	12	9	4	6	200

FG % 1st Half: 13-21 61.9% 2nd half: 13-22 59.1% 3FG % 1st Half: 2-8 25.0% 2nd half: 3-8 37.5% FT % 1st Half: 2-4 50.0% 2nd half: 12-15 80.0% Game: 26-43 60.5% Game: 5-16 31.3% Game: 14-19 73.7% Deadball Rebounds 1,2

Colorado State 67 • 9-22

			lotai	3-Ptr		Re	boun	as							
##	Player		FG-FGA	FG-FGA	FT-FTA	Off	Def	Tot	PF	TP	Α	TO	Blk	StI	Min
13	McFARLAND, Andre	f	2-6	2-5	0-0	1	1	2	3	6	1	1	1	0	25
32	OGIDE, Andy	f	4-5	0-0	2-3	1	2	3	3	10	1	3	0	0	28
04	WALKER, Marcus	g	8-18	2-8	2-2	2	4	6	4	20	4	3	0	0	35
20	PERRY, Harvey	g	2-3	1-2	0-0	0	5	5	5	5	1	2	0	0	12
43	GARDNER, Willis	g	4-9	3-6	0-0	0	0	0	4	11	5	1	0	0	37
01	FRANKLIN, Travis		0-1	0-0	2-4	1	0	1	1	2	0	0	0	1	23
12	NIGON, Adam		0-1	0-0	0-0	0	0	0	0	0	1	0	0	0	5
40	DUNN, Arin		1-3	1-2	5-7	0	3	3	2	8	1	2	0	0	23
44	BOCAR BA, Mame		0-0	0-0	5-6	0	2	2	0	5	0	0	0	0	12
	Team					2	1	3							
	Totals		21-46	9-23	16-22	7	18	25	22	67	14	12	1	1	200
3	FG % 1st Half: 9-20 45.0% FG % 1st Half: 3-9 33.3% FT % 1st Half: 12-16 75.0%	2r	d half: 6	-26 46. -14 42. -6 66.	9% Gar	ne:	21-46 9-23 16-22	3	5.7% 9.1% 2.7%						Deadball Rebounds 5


Officials: Scott Thornley, Eric Curry, Larry Spaulding Technical fouls: Air Force-None. Colorado State-None. Attendance: 4809 2009 Moutain West Conference Tournament Opening Round Game

Score by periods	1st	2nd	Total
Air Force	30	41	71
Colorado State	33	34	67



History and Tradition
88-90 Rams Basketball Legacy
91 NCAA Tournament History 92-93 All-Time Letterwinners 94 **Award Winners** 95-100 Year-by-Year Results

Rams Basketball Legacy



Colorado State Rich In Tradition

Rams basketball history can be traced from A to Z: Donald Abbot to Robert Zimdahl. From Boyd Grant, the only player in school history to later serve as the Rams' head coach, to Lonnie Wright, an all-star guard for the Rams in the 1960s who competed for a spot on the Olympic Team.

Wright was the first athlete in history to compete in professional football (Denver Broncos, AFL) and professional basketball (Denver Rockets, ABA) simultaneously.

Then there is the legend of Bill Green, the school's first basketball All-American, who concluded his playing career in 1963 and was a first-round draft choice by the Boston Celtics. Green, who despised air travel, passed on a pro career to instead chase his educational dreams. He earned a master's degree, then a doctorate and was a decorated teacher and administrator.

Until his death in 1994, Green was regarded as one of the nation's foremost educators in his position at a middle school in The Bronx, N.Y.

In The Beginning...

Any and all discussions involving Rams basketball history begin with legendary coach Jim Williams.

For 26 seasons, Williams roamed the sidelines at Colorado State. Depending on the need and the case, Williams coddled, coerced, shoved, pushed, forced and massaged the school's basketball program into one of the finest in the nation.


Williams was an innovator, a basketball devotee, when he arrived in Fort Collins in time for the 1954-55 season. Williams followed Bill Strannigan, who left for Iowa State after having guided Colorado State to its first-ever NCAA berth in 1954.

Williams had finished a hitch in the military when he moved to Ephraim, Utah, as a football and basketball coach. He stayed there until coming over the Rockies to take control of Colorado State's program.

One of the players who joined him in Fort Collins was a slender, talented scoring guard named Boyd Grant. After helping the Rams succeed as a player, Grant stayed on as an assistant to Williams for several years.

Grant returned as head coach in 1988 to lead the Rams to a third-place NIT finish and back-to-back conference championships and NCAA appearances.

In 26 seasons, Williams put the program on college basketball's map. The Rams won 352 games and played in the NCAA tournament four times and the NIT twice. Williams' teams played 635 games under his watch - almost 30 percent of the school's total entering the 2009-10 season.



Rams Basketball Legacy

Grant Makes A Return...

For 35 years, Boyd Grant's heart had been in Fort Collins.

Grant followed his heart back to Fort Collins in 1988 to rejuvenate the Rams' basketball fortunes.


He wasted little time in restoring the pride, tradition, and excellence that had existed during his previous time with the program.

Grant in 1988 guided the Rams to 23 wins and a third-place finish in the NIT. It was the first time in two decades that Colorado State had been involved in postseason competition.

The Rams simply didn't finish the season with 23 victories. Grant and the Rams brought the madness back to Moby.

Once invited to the NIT, the Rams played three home games before overflow crowds in Moby Arena and then traveled to New York City and Madison Square Garden for the semifinals. Following a last-second loss to Ohio State in the semifinals, the Rams defeated Boston College, finishing with a 22-13 record.

In 1989, Grant and the Rams, behind the play of all-star forward Pat Durham and shooting ace Joel Tribelhorn, won a school-record 11 consecutive games and, in the process, Colorado State's first-ever WAC title.



In 1969, he guided Colorado State to the final eight of the NCAA tournament. Following a first-round victory over Dayton, the Rams defeated in-state rival Colorado, 64-56, in the regional semifinals in Manhattan, Kan. Two days later, the team narrowly missed a chance to make the school's first-ever Final Four trip, losing to Drake, 84-77.

During his career, Williams guided Colorado State to four NCAA and two NIT appearances, including the glorious '69 season. He won more games, 352, than any college basketball coach at any level in state history.


Williams' career at Colorado State wasn't simply about wins and losses. It was about building a program, as he served as athletic director when the school began construction of Hughes Stadium and Moby Arena.

Names like Chuck Newcomb, Stan Albert, Mike Childress, Gary Rhoades, Rudy Carey, Eddie Hughes, Tim Hall, Rick Fisher, Cliff Shegogg, and the Kerr twins, Lloyd and Floyd, all bring to mind the many who etched their names among the prominent figures in Rams history.

Let it be noted that Williams stood toe-to-toe with UCLA's blossoming basketball program and its coach, John Wooden. Colorado State attracted national attention with the challenging schedules Williams put before his team, including annual dates with UCLA.



Rams Basketball Legacy



A week later, the journey continued when the Rams routed Florida of the SEC, 68-48, in the first round of the NCAA tournament before losing to Syracuse, a squad featuring five future NBA players in the starting lineup. The Rams finished with a 23-10 record, setting a record for most wins in a season in school history.

Grant and the Rams weren't finished. Their encore included another WAC title in 1990 and a trip to the NCAA tournament. Alabama defeated the Rams in the first round, but not before Colorado State had enjoyed a third consecutive 20-win season with a 21-9 final record. Grant won 81 games in four seasons, averaging more than 20 victories per season in returning Colorado State's program to elite status.

Grant was followed along the sidelines by Stew Morrill, who in seven seasons won 20 games twice and guided Colorado State to a pair of NIT appearances. Morrill and his staff helped continue the resurgence of Colorado State's program that began with Grant's return to Moby Arena.

Back to the Future...

Dale Layer took over the Colorado State program in 2001, intent on nurturing growth and respecting the history that has embodied the program for a century.

Layer was no stranger to Colorado State's program, having spent two seasons as an assistant during a time the Rams won 37 games - 24 in Moby Arena - and achieved an NIT final eight berth.

In 1999, Colorado State shocked the basketball world by winning 19 games with a team returning only two seniors and one starter. The Rams advanced to the final eight of the NIT behind the play of senior leaders Milt Palacio and Andre McKanstry. Palacio turned in his Colorado State jersey for a career in the NBA.

The Rams, in the postseason for the second year in a row and fourth time in a decade, dispatched Mississippi State, 69-56, to advance to the second round.

Colorado State faced in-state rival Colorado before a capacity crowd in Moby Arena. Shaking off a double-digit first-half deficit, the Rams moved to the final eight of the tournament with a convincing 86-76 victory in one of the most emotional games in school history. The rivals, separated by only 50 miles, met in the postseason for the first time since the 1969 classic in the NCAA tournament.


A year later, the Rams won 18 games led by the stalwart play of Ceedric Goodwyn. He was the only player in the Mountain West Conference to score in double figures every game, and like Palacio, was destined for a professional career. Twice during the season the Rams defeated nationally ranked teams, including UCLA and Utah, and at one point had a streak of 11 consecutive victories over Front Range rivals.

In 2003 the Rams claimed their first conference title in 13 years. Brian Greene hit a running jumper against UNLV with only seconds remaining to take a one-point lead over the Rebels and earn a trip to the NCAA tournament.

In 2006 Jason Smith was named as Colorado State's first ever all-Mountain West Conference first-team selection.

The Rams won 17 games and Smith earned all-Mountain West first-team honors for the second consecutive season in 2006-07. Smith was chosen by the Miami Heat with the 20th overall pick in the 2007 NBA Draft.

NCAA Tournament History



In 2003, Andy Birley (11) and the Colorado State Rams traveled to Salt Lake City, Utah, and the Huntsman Center, to face perennial power Duke in the first round of the NCAA touranment

SANTA CLARA 73, COLORADO STATE 50

Corvallis, Ore. - In the first round of the NCAA tournament, on March 12, 1954, Colorado State lost to Santa Clara 73-50. At halftime, Santa Clara led Colorado State 44-27 and, although scoring was close in the second half, Santa Clara's first half lead proved to be insurmountable. Two of Colorado State's players scored in double figures with Dennis Stuehm leading Colorado State with 18 points and Ronald Caylor adding 11.

IDAHO STATE 62, COLORADO STATE 57

Corvallis, Ore. - 1954

OKLAHOMA CITY 70, COLORADO STATE 67

Lubbock, Texas - On March 9, 1963, in the first round of the NCAA tournament, Colorado State dropped a first round game to Oklahoma City University by a score of 70-67. During the first half of the game, Colorado State went on a 19-5 run to lead 42-31 at halftime and kept the lead through most of the second half, but lost the lead with 42 seconds left in the game. CSU could not regain the lead and lost 70-67. Four of Colorado State's players scored in double figures, led by Bill Green who had a doubledouble with 19 points, 12 rebounds. CSU's other top scorers included Terry Matthews with 17 points, Dave Sigafoos with 12 points, and Gary Anderson with 10 points. Brian Etheridge led Colorado State with 15 rebounds.

OKLAHOMA CITY 78, COLORADO STATE 70

Lubbock, Texas - In the first round of the NCAA tournament, on March 8, 1965, Colorado State was defeated by Oklahoma City University by a score of 78-70. Colorado State kept it close throughout the first half, but trailed 36-32 at halftime. Colorado State was down the entire second half of the game. With 51 seconds left in the game CSU tied the game up 68-68, but couldn't make a shot before Oklahoma City scored the winning basket with one second left in the game. Colorado State's Sonny Bustion had a double-double with 30 points, 20 rebounds. Two other CSU players scored in double figures: Dick Vidakovich scored 13 points, and William Westoby scored 12.

HOUSTON 82, COLORADO STATE 76

Wichita, Kan. - On March 7, 1966, Colorado State was defeated 82-76 by Houston University in the first round of the NCAA tournament. Colorado State trailed the entire first half, and headed to the locker room down 44-35 at halftime. In the second half, CSU went on a few short runs to keep the game close but with one minute left in regulation, CSU tried to go on a quick run to continue on in the playoffs but fell short and lost by a score of 82-76. Five of CSU's players scored in the double digits. Bobby Rule led the team with 18 points while Lonnie Wright was the second leading scorer with 17 points. Other top scorers were: Dick Vidakovich with 14 points, Richard Fines with 11 points, and Dale Schlueter who had a double-double with 11 points and 19 rebounds

COLORADO STATE 52, DAYTON 50

Fort Worth, Texas - On March 8, 1969, in the first round of the NCAA tournament, Colorado State beat the University of Dayton 52-50 earning its first-ever NCAA Tournament victory. Colorado State used a 17-9 first half run to lead by a score of 27-23 at halftime. In the second half of the game, the lead switched back and forth between the two teams seven times and with three minutes left in the game, the score was tied 49-49. Colorado State made two free throws and that was all CSU needed to clinch a spot in the second round. Colorado State went on to win the game 52-50. Colorado State's leading scorers were: Lloyd Kerr with 17 points, Clifford Shegogg with 12 points, and Floyd Kerr

COLORADO STATE 64, COLORADO 56

Manhattan, Kan. - In the second round of the NCAA tournament. on March 13, 1969, Colorado State defeated the University of Colorado, by a score of 64-56. The first half of the game was a close one, but Colorado State scored four points in the last 42 seconds of the half to lead 28-27 at halftime. Colorado State allowed Colorado to score the first three points in the second half but tied the game up in the next few seconds and never looked back. Colorado State outscored CU 14 to 10 in the last four minutes of the game and went on to win the game 64-56, landing them a spot in the NCAA Midwest Regional Finals. Colorado State had four major contributors to the win. Clifford Shegogg led the team with 20 points. Floyd Kerr scored 14, Lloyd Kerr scored 12 points, and Michael Davis had a double-double with 10 points and 13 rebounds.

DRAKE 84, COLORADO STATE 77

Manhattan, Kan. - On March 15, 1969, Colorado State competed against Drake in the NCAA Midwest Regional Finals, but lost by a score of 84-77. The first half of this regional finals game was neck and neck. The teams went into their locker rooms at halftime, with Drake holding a narrow 38-37 lead. The second half was much like the first. The teams were neck and neck but once Drake pulled out to a 72-69 lead, with four and a half minutes left, they never looked back. Drake went on to win the game 84-77. Four of Colorado State's players scored in double figures led by Floyd Kerr, who scored 21 points. William Peden was the second leading scorer with 19 points. The other leading scorers were Lloyd Kerr with 12 points, and Michael Davis had a double-double with 13 points and 16 rebounds.

COLORADO STATE 68, FLORIDA 46

Dallas, Texas - In the first round of the NCAA tournament, on March 17, 1989, Colorado State defeated the Florida Gators 68-46. Once Colorado State scored the first basket in the game, they kept the game under control. At halftime, Colorado State was ahead 31-22. CSU kept building its lead throughout the second half of the game, and with two and a half minutes remaining in the game, CSU was ahead by 18 points. Colorado State went on to win the game by a score of 68-46. Colorado State's leading scorers were Joel Tribelhorn with 20 and Pat Durham with 16. With a win in the first round, CSU continued on to the second round of the NCAA Playoffs.

SYRACUSE 65, COLORADO STATE 50

Dallas, Texas - On March 19, 1989, in the second round of the NCAA tournament, Colorado State fell to Syracuse 65-50. In the first half of the game, Colorado State tried to keep the game close as they went into the locker room, but trailed by a score of 38-28 at halftime. In the second half of the game, the closest CSU could get to Syracuse was 10 points. The Orangemen continued to increase the gap and won by a final score of 65-50. Andy Anderson scored 15 points, and was the only Colorado State player to score in double figures.

ALABAMA 71, COLORADO STATE 54

Long Beach, Calif. - On March 16, 1990, Colorado State was defeated by Alabama, by a score of 71-54 in the first round of the NCAA tournament. In the first half of the game, the lead changed three times. At one point, CSU led by seven points. But Alabama surged back, outscoring CSU 18-3 in the last 10 minutes of the half. Alabama led Colorado State 33-22 at halftime. and in the second half, Alabama took off and never looked back. At one point Alabama led CSU by 20 points and won the game by a score of 71-54. In the loss, two Rams scored in double figures. Mike Mitchell led the team with 24 points and Mark Meredith contributed 15 points.

DUKE 67, COLORADO STATE 57

Salt Lake City, Utah - On March 20, 2003, Colorado State earned the right to play Duke in the first round of the NCAA tournament but fell by a score of 67-57. The Blue Devils jumped out to an early lead but CSU came back to tie the score 20-20 before an 11-2 Duke run put them up by nine. The Rams trailed by just two with 3:01 to play but the postseason experience of the Blue Devils showed through as they answered CSU's six-point run with an eight-point run of their own to close the game on top by ten. Brian Greene led CSU with a 14-point, 10-rebound night while coming up with three steals in the game.

All-Time Letterwinners

Abbett Denote W	1000	Briggs, Joe Brill, Joe		Dent, Lewis Devine, Jack		Greene, Brian Gregory, Leonard P	
Abbott, Donald W				Dick, Horace		Gregory, Richard	
Adams, Melvin		Broadhurst, Kenneth				- ·	
Aguilar, Ronnie	2008	Bromley, Kevin		Dickinson,		Grier, Barry	
Aicher, Edward		Brookshire, Robert		Dimmitt,	1912-14	Griffith, Clarence	190
Aicher, Lou	1907	Brown, L. Vern	1967-68, 70	Divilbliss, Edward	1912-14	Gustafson, Carl	1949-5
Albert, Stanley G		Brown, Matt	2001-02	Dobler, Donald	1947-50		
Alford, "Sparks"		Brown,	1917	Doherty, Ben	1969	Н	
		Brown, Robert L		Doke, Horace		Haigler, Doyle	1038-/
Allen, Ben							
Allen, Jim	1975-76-77	Brown, Ryan		Donnelly, William		Hall, Timothy L	
Allen, Milton W		Brown, Stephen J		Doleshaw, Davis		Harris, Chris	
Allred, Douglas V	1961-64	Bryant, Jack	1953-56	Dotson, Harry L. (Hap)	1916-17, 20	Harris, R'Cell	200
Anderson, Andy		Buffington, Gary	1970	Doyle, James	1937-38	Harris, Roy T	193
Anderson, George		Bunger, Alfred		Duchels, Fred A		Harris, Shawn	1999-200
		Burke, Darian		Dudley, John		Harrison, Michael	
Anderson, Glendon							
Anderson, Tobe	1956-58	Burke, Joe		Dunn, Arin		Hartman, James	
Anderson, Waymon	1956	Burman, Milton		Durham, Pat	1986-89	Hartshorn, Duane	
Andrews, Emmett	1938-39	Busch, Travis	2010-Present	_		Haynes, Jasper	194
Andrews, Phillip	1948-49	Bustion, Sonny	1963-66	<u>E</u>		Hellbeck, Oscar	1915-1
Annese, Mike		Butz, Homer	1945	Eastlack, Leon C	1939-42	Hemphill, Lester	1920-2
				Edwards, Alonzo		Henize, Wilson	
Anzures, Fred		C					
Ash, Jeffrey		<u>C</u>	1000.07	Edwards,		Hendricks, William L	
Atencio, John	1969	Cable, James		Edwards, Willard		Hensleigh, James L	
Atkins, Jay W	1915	Caldwell, R		Ellis, Harry W. (Bill)	1961-64	Hensley, Frank	1946-4
Atkinson, Aaron		Campbell, Malcolm	1956	Ellis, John	1980	Herigstad, Oscar	1921-2
Aurand, H. A		Campbell, Sam		Ellis, Smith		Herrick, Robert	
,		Carey, Rudy		Erhler,		Hess, Martin H	
Ayres, Gordon	1934						
-		Carlson, Lawrence		Estey, Harold		Hessel, Davis L	
B		Carlson, Rodney E		Ethridge, Brian N		Hibbard, Gary	
Ba, Mame Bocar	2009-Present	Carr, Jesse	2009	Evans, David	1995-96	Hightower, Charles	1906-0
Bacon,	1923	Carruthers, Morris G	1965			Hillyard, Coyle	192
Bailey, Barry		Cash, L. Lorenzo	1975-76	F		Hincken, A. H	190
		Cates, Robert G		Farnsworth,	1905	Hinds, Ervin	
Baker, Dennis A							
Baker, Herbert		Caton, Robert L		Ferguson, Irvine		Hines, Jamie	
Baker, John	1923	Cavanaugh, Richard		Fines, Richard H		Hitchcock, Orville	
Ball, Nick	2004-05	Caylor, Ronald N	1952-54	Firth, David	1940	Hoch, Carl	191
Ball, Paul		Chase, A. E	1908	Fisher, David	1999-2000-01	Hoffman, Johnie	190
Ball, W.E		Chavis, Darien	2003	Fisher, Richard B	1971	Hoffman, Wynn R	1960-62. 64
		Cheeley, Ned		Fitsimmons,		Hoffner, Larry K	
Ball, Walter		Childress, Michael L					
Balmer, Young R				Folsom, George		Holmes, Ray	
Barnes, Randall T	1968-71	Childs, John		Folsom, Joe		Honstein, Henry	
Barnett, Matt	1995-96-97	Chilton, Ryan	1995-96-97	Ford, John	1997-98-99-2000	Hopman, Thomas J	1966-68
Barrows, George	1928-31	Christensen, Bert H	1955-58	Forman, Allison	1933-34	Hopper, Robert	1940,42, 46-4
Barrows, Jack		Christiansen, Bryan	1996-97	Foster, Dennis R	1962-65	Hornung, Pierce	2010-Preser
Barry, Frank C		Chung, Norman		Fox, Carroll W		Howard, Dennis L	
•		Clark, C.J		Frank, John		Hughes, Eddie	
Barton, Richard		,		,			
Bartran, William D		Clark, Ronnie		Franklin, Travis		Humphrey, Foster	
Bauer, Alan J	1965	Clay, Roy		French, Jack	1933, 36-37	Hunsaker, Lyle	,
Baum, Brent	1972-73	Clayman, Flynn	2008-09	French, Jasper		Hunt, Kim	196
Beck, Myrl		Codd, Timothy	1976	French, John S	1941-42	Huse, Delon A	1963, 65-6
Beckley, James		Cohen, David	2008	Friehauf, Eric	1988-89-90	Hutchinson,	
		Collins, Harold		Frye, Richard D		Hyde, Kenneth	
Beckman, Steven C				11 yo, 1 11011a1 a D	1910	. 1yuo, moilioui	1320-21
Bell, Virgil		Collins, James		C			
Benedict, Walter, J		Conger, Kraig		<u>G</u>		<u> </u>	
Benn, Todd	1982-85	Converse, Charles		Gardner, Willis		Irvin, Lance	
Benson, Scott		Cook, Douglas	1972-76	Garfield, Merle	1946	Irwin, Robert	1937-3
Bergman, Walter F		Corser, Elbert		Garfield, Wilbur	1943-47		
Betz, Robert W		Crawford, Damon		Gausman, Claude		J	
		Creason, Stuart		Gausman, Clyde		Jackson, Bernard	104
Bever, Gary							
Bevka, John		Cribari, Stephen		Gausman, Glen		Jankovich, Robert	
Bice, Eugene	1907-08	Crider, Robert J		Gettman, Alan R		Janzen, George	
Binder, Richard	1940-43	Cunningham, Alan	1977-78	Gilbert, Bill M	1938-39	Jeep, Fred	193
Binkley, A.M		Cunningham,	1903	Gillen, John A	1957-60	Jensen, Wade	1955-5
Birley, Andy		,		Gillling, Stephan		Johannsen, Andy	
• •		D		Giocomo, David		Johnson,	
Blackmon, Clarence			1047 40				
Blake, Pershing		Dalbey, Rolland		Gipson, Wayne		Johnson, A. G	
Bland, Michael	1979-82	Damke, Kenyth		Gondrezick, George		Johnson, Bice	
Blanton, Horace (Sonny)	1956-59	Damman, Julian	1933	Good,	1906	Johnson, Fred	1925-2
Blessman, Lyle		Danforth, Ben		Goodrum, Anthony	1986-88	Johnson, G	
		Davis, Glen		Goodwyn, Ceedric		Johnson, Lorenzo	
Bloomfield, Jack				-			
Boatner, Dwight		Davis, Michael D		Godd, Michael B		Johnson, Shelton	
Bonds, Keith	1992-93	Davis, Ralph		Gordon, Jack		Jones,	
Booker, Britt		Davis, Theodore R	1956-58	Gossett, Billie P	1948-49, 51	Jones, George E. V	194
Boom, Fred L		Day, Albert		Grady, Ron	2000-01	Jordan, Tracy	
		Day, Milo		Graf, Todd		Jung, Mark	
	1958-59	•				ourly, wark	1919-0
,		Doggon Dahart					
Bouldin, Ronald	1974-76	Deason, Robert		Grant, John (Boyd)		V	
Bouldin, Ronald	1974-76	DeLavallade, Mick	1982-85	Gray, Mike	1984-85	K	
Borfitz, Jack Bouldin, Ronald Bouton, Garrett Brandon, Alton	1974-76 1938-39		1982-85		1984-85	Karlpiak, Harry	1948

Denham, David......1974

Denson, Tim.....2007

Brannamon, Bo

Bresnahan, Charles 1918-1920

...1912

All-Time Letterwinners

Key, William R	1964-65	Moore, Joe
Kilby, Xavier		Moorehead, N
Kimbrough, Nelson		Moren, Paul
Kinard, Harold G		Morris, Miche
King, Charles		Morris, Sean .
Kirkman, John D Kittel, Robert		Morrison, Jan
Klemmedson, Linne		Moyer, Joe Murphy, Harry
Kne, Andrew		Murphy, Tim
Kopsa, Brian E		Myles, Curtis.
Kristoff,		,,
Kreutzer,		N
Kuhn, Heiko	1952	Neal, Lawrence
		Nebeker, Irwir
		Nelson, James
Lackey, Travis	1969-72	Nelson, Kent I
Lamb, Cecil P		Nelson, Matt.
Lambert, Harry		Nelson, Milton
_anbom, _ance, Joe		Newcomb, Ch
_arimer, Dick		Newton, Nicholl, Geral
_arrew, Tery R		Nicholson, Ma
Larsen, Paco		Nickell, Roger
Larson, Doug		Nigon, Adam.
Laster, Jon		Nix, Tom
_ebsack, Michael	2009-Present	Nordon, Mark
_edbetter, John		Northrup, Hol
Lee, Anthony		Novak, John
Lego, Raymond J		Nowicki, Thor
Leminger, Mark Lewis, Cory		Nye, William
Lewis, Gory Lewis, Kish		0
Lind, Victor J		O'Boyle, John
_ittler, Ralph		O'Brien, Robe
_ohrey, Brian		O'Brien, Willia
_ovitt, Roy		O'Connell, Th
		Ogide, Andy .
M		Olander, Jame
Mabey, Scott		Olson, Harvey
Mackay, Norman H		Omdahl, Jack
Macklin, Joe		Osborn, Llewe
Madison, Delmonte Maeda, Chester		Ostrom, Geor Oyler, George
Maguire, James Maguire, James		oyidi, actilge
Mahmud, Jameel		Р
Manahan, Pat		Pack, Thomas
Mangrin,	1905	Paige, Larry
Mangum,		Palacio, Milto
Manhart,		Palmer, Aki
Mann, David R		Parker, Mauri
Mann, Scott		Partridge,
Mansell, Derrick Maranay Typon		Patik, Garrett
Maroney, Tyson Martin, Paul		Patterson, An Peden, Williar
Martin, Paul Matson, Siguard		Peden, willian
Matthews, Terry C		Perry, Harvey
Mayer, Nick		Peters, Joe
McBeth, Scott H		Peterson, Fre
McCluskey, H. B		Phelps, Guy
McCoy, Frederick D		Phelps, Harve
McCrary, Ron	1985-86	Phillips, Dann
McEwen, Gene		Pigford, Carl.
McFarland, Andre		Pinkerton,
McFarland, R. Kay		Pivic, Stanley
McGinley		Polk, Dwayne
McGinness, Arthur MoIntyre James		Pontliana, Co
McIntyre, James McKanstry, Andre		Price, George Prins, Ardell.
McMillan, Charles		Prins, Arden. Probst, Leon
McReynolds, Francis		Prohs, Jack
Meeker, Charles T		. 10110, Jack
Meredith, Mark		R
Meyers, John		Rakiecki, Jon
Michael, Matt		Ranson, Jame
Michalis, Herbert		Ratekin, John
Mitchell, Mike		Rea, Charles.
Minor, Timothy R		Reales, Anton
Molyneaux, Dwayne		Reid, A
Montel, Gary K		Rerucha, Rus
Montgomery, Aylmer	1923-25	Rhoades, Gar

Moore, Joe1980	
Moorehead, Myron1918-20	
Moren, Paul1935	
Morris, Micheal2003-06	
Morris, Sean	
Morrison, James1915-16	
Moyer, Joe1973	
Murphy, Harry L1912-13	
Murphy, Tim1982-83	
Myles, Curtis1984-86	
N	
Neal, Lawrence1977-78	
Nebeker, Irwin L1918-20	
Nelson, James C1913	
Nelson, Kent P 1963-64, 67	
Nelson, Matt2002-05	
Nelson, Milton1937	
Newcomb, Charles C1957-60	
Newton,1910-11	
Nicholl, Gerald1936	
Nicholson, Max1987	
Nickell, Roger1980	
Nigon, Adam2008-Present	
Nix, Tom	
Nordon, Mark1972	
Northrup, Hobart1916	
Novak, John	
Nowicki, Thomas J	
Nye, William1919	
Nye, William1919	
0	
U O'Boyle, John W1936	
O'Brien, Robert	
0'Brien, William1936	
O'Connell, Thomas	
Ogide, Andy2009-Present	
Olander, James M	
Olson, Harvey C 1940-42	
Omdahl, Jack L 1959-62	
Osborn, Llewellyn1912	
Osborn, Llewellyn1912 Ostrom, George P1960-61	
Osborn, Llewellyn1912	
Osborn, Llewellyn1912 Ostrom, George P1960-61 Oyler, George1935-37	
Osborn, Liewellyn 1912 Ostrom, George P. 1960-61 Oyler, George 1935-37 P	
Osborn, Llewellyn 1912 Ostrom, George P 1960-61 Oyler, George 1935-37 P Pack, Thomas F 1964-66	
Osborn, Llewellyn 1912 Ostrom, George P 1960-61 Oyler, George 1935-37 P Pack, Thomas F 1964-66 Paige, Larry 1977-78	
Osborn, Llewellyn 1912 Ostrom, George P. 1960-61 Dyler, George 1935-37 P Pack, Thomas F. 1964-66 Paige, Larry. 1977-78 Palacio, Milton 1997-98-99	
Osborn, Llewellyn 1912 Ostrom, George P. 1960-61 Dyler, George 1935-37 P Pack, Thomas F. 1964-66 Paige, Larry 1977-78 Palacio, Milton 1997-98-99 Palmer, Aki 2000-01	
Osborn, Llewellyn 1912 Ostrom, George P. 1960-61 Dyler, George 1935-37 P Pack, Thomas F. 1964-66 Paige, Larry 1977-78 Palacio, Milton 1997-98-99 Palmer, Aki 2000-01 Parker, Maurice 1939-42	
Osborn, Llewellyn 1912 Ostrom, George P. 1960-61 Dyler, George 1935-37 P Pack, Thomas F. 1964-66 Paige, Larry 1977-78 Palacio, Milton 1997-98-99 Palmer, Aki 2000-01 Parker, Maurice 1939-42 Partridge, 1905	
Osborn, Llewellyn 1912 Ostrom, George P. 1960-61 Dyler, George 1935-37 P Pack, Thomas F. 1964-66 Paige, Larry 1977-78 Palacio, Milton 1997-98-99 Palmer, Aki 2000-01 Parker, Maurice 1939-42	
Osborn, Llewellyn 1912 Ostrom, George P. 1960-61 Dyler, George 1935-37 P Pack, Thomas F. 1964-66 Paige, Larry 1977-78 Palacio, Milton 1997-98-99 Palmer, Aki 2000-01 Parker, Maurice 1939-42 Partridge, 1905	
Osborn, Llewellyn 1912 Ostrom, George P. 1960-61 Dyler, George 1935-37 P Pack, Thomas F. 1964-66 Palacio, Milton 1997-78 Palamer, Aki 2000-01 Parker, Maurice 1939-42 Partridge, 1905 Patik, Garrett 1999-2000-01	
Osborn, Llewellyn 1912 Ostrom, George P. 1960-61 Dyler, George 1935-37 P Pack, Thomas F. 1964-66 Paige, Larry. 1977-78 Palacio, Milton 1997-98-99 Palmer, Aki 2000-01 Parker, Maurice 1939-42 Partridge, 1905 Patterson, Andrew 2005-06 Peden, William D. 1968-70 Penley, 1905	
Osborn, Llewellyn 1912 Ostrom, George P. 1960-61 Dyler, George 1935-37 P Pack, Thomas F. 1964-66 Paige, Larry 1977-78 Palacio, Milton 1997-98-99 Palmer, Aki 2000-01 Parker, Maurice 1939-42 Partridge, 1905 Patik, Garrett 1999-2000-01 Patterson, Andrew 2005-06 Peden, William D 1968-70 Penley, 1905 Perry, Harvey 2009-Present	
Osborn, Llewellyn 1912 Ostrom, George P. 1960-61 Dyler, George 1935-37 P Pack, Thomas F. 1964-66 Paige, Larry. 1977-78 Palacio, Milton 1997-98-99 Palmer, Aki 2000-01 Parker, Maurice 1939-42 Partridge, 1905 Patterson, Andrew 2005-06 Peden, William D. 1968-70 Penley, 1905	
Osborn, Llewellyn 1912 Ostrom, George P. 1960-61 Dyler, George 1935-37 P Pack, Thomas F. 1964-66 Paige, Larry. 1977-78 Palacio, Milton 1997-98-99 Palmer, Aki 2000-01 Parker, Maurice 1939-42 Partridge, 1905 Patik, Garrett 1999-2000-01 Patterson, Andrew 2005-06 Peden, William D 1968-70 Penley, 1905 Perry, Harvey 2009-Present Peters, Joe 1936-39 Peterson, Fred H 1948-49	
Osborn, Llewellyn 1912 Ostrom, George P. 1960-61 Dyler, George 1935-37 P Pack, Thomas F. 1964-66 Paige, Larry 1977-78 Palacio, Milton 1997-98-99 Palmer, Aki 2000-01 Parker, Maurice 1939-42 Partridge, 1905 Patki, Garrett 1999-2000-01 Patterson, Andrew 2005-06 Peden, William D 1968-70 Penley, 1905 Perry, Harvey 2009-Present Peters, Joe 1936-39	
Osborn, Llewellyn 1912 Ostrom, George P. 1960-61 Dyler, George 1935-37 P Pack, Thomas F. 1964-66 Paige, Larry. 1977-78 Palacio, Milton 1997-98-99 Palmer, Aki 2000-01 Parker, Maurice 1939-42 Partridge, 1905 Patik, Garrett 1999-2000-01 Patterson, Andrew 2005-06 Peden, William D 1968-70 Penley, 1905 Perry, Harvey 2009-Present Peters, Joe 1936-39 Peterson, Fred H 1948-49	
Osborn, Llewellyn 1912 Ostrom, George P. 1960-61 Dyler, George 1935-37 P Pack, Thomas F. 1964-66 Paige, Larry. 1977-78 Palacio, Milton 1997-98-99 Palmer, Aki 2000-01 Parker, Maurice 1939-42 Partridge, 1905 Pattik, Garrett 1999-2000-01 Patterson, Andrew 2005-06 Peden, William D. 1968-70 Penley, 1905 Perry, Harvey 2009-Present Peters, Joe 1936-39 Peterson, Fred H 1948-49 Phelps, Guy 1907 Phelps, Harvey 1907	
Osborn, Llewellyn 1912 Ostrom, George P. 1960-61 Dyler, George 1935-37 P Pack, Thomas F. 1964-66 Paige, Larry. 1977-78 Palacio, Milton 1997-98-99 Palmer, Aki 2000-01 Parkridge, 1905 Partik, Garrett 1999-2000-01 Patterson, Andrew 2005-06 Peden, William D. 1968-70 Penley, 1905 Perry, Harvey 2009-Present Peters, Joe 1936-39 Peterson, Fred H 1948-49 Phelps, Guy 1907 Phelps, Harvey 1907 Phillips, Danny H 1971-74	
Osborn, Llewellyn 1912 Ostrom, George P. 1960-61 Dyler, George 1935-37 P Pack, Thomas F. 1964-66 Paige, Larry. 1977-78 Palacio, Milton 1997-98-99 Palmer, Aki 2000-01 Parker, Maurice 1939-42 Partridge, 1905 Patterson, Andrew 2005-06 Peden, William D. 1968-70 Penley, 1905 Perry, Harvey 2009-Present Peters, Joe 1936-39 Peterson, Fred H 1948-49 Phelps, Guy 1907 Phelips, Harvey 1907 Phillips, Danny H 1971-74 Pigford, Carl 1957	
Osborn, Llewellyn 1912 Ostrom, George P. 1960-61 Dyler, George . 1935-37 P Pack, Thomas F. 1964-66 Paige, Larry. 1977-78 Palacio, Milton 1997-98-99 Palmer, Aki. 2000-01 Parker, Maurice 1939-42 Partridge, 1905 Pattik, Garrett 1999-2000-01 Patterson, Andrew 2005-06 Peden, William D. 1968-70 Penley, 1905 Perry, Harvey 2009-Present Peters, Joe 1936-39 Peterson, Fred H 1948-49 Phelps, Guy. 1907 Phellps, Harvey 1907 Phillips, Danny H 1971-74 Pigford, Carl 1957 Pinkerton, 1927	
Osborn, Llewellyn 1912 Ostrom, George P. 1960-61 Dyler, George 1935-37 P Pack, Thomas F. 1964-66 Paige, Larry. 1977-78 Palacio, Milton 1997-98-99 Palmer, Aki. 2000-01 Parker, Maurice 1939-42 Partik, Garrett 1999-2000-01 Patterson, Andrew 2005-06 Peden, William D 1968-70 Perry, Harvey 2009-Present Peters, Joe 1936-39 Peterson, Fred H 1948-49 Phelps, Guy 1907 Phelps, Harvey 1907 Phelps, Harvey 1907 Phillips, Danny H 1971-74 Pigford, Carl 1957 Pinkerton, 1927 Pivic, Stanley 1951-54	
Osborn, Llewellyn 1912 Ostrom, George P. 1960-61 Dyler, George 1935-37 P Pack, Thomas F. 1964-66 Paige, Larry. 1977-78 Palacio, Milton 1997-98-99 Palmer, Aki 2000-01 Parker, Maurice 1939-42 Partridge, 1905 Patik, Garrett 1999-2000-01 Patterson, Andrew 2005-06 Peden, William D 1968-70 Penley, 1905 Perry, Harvey 2009-Present Peters, Joe 1936-39 Peterson, Fred H 1948-49 Phelps, Guy. 1907 Phelps, Harvey 1907 Phelps, Harvey 1907 Phillips, Danny H 1971-74 Pigford, Carl 1957 Pinkerton, 1927 Pivic, Stanley 1990	
Osborn, Llewellyn 1912 Ostrom, George P. 1960-61 Dyler, George 1935-37 P 1964-66 Paige, Larry 1977-78 Palacio, Milton 1997-98-99 Palmer, Aki 2000-01 Parker, Maurice 1939-42 Partridge, 1905 Pattik, Garrett 1999-2000-01 Patterson, Andrew 2005-06 Peden, William D 1968-70 Penley, 1905 Perry, Harvey 2009-Present Peters, Joe 1936-39 Peterson, Fred H 1948-49 Phelps, Guy 1907 Phillips, Danny 1907 Phillips, Danny H 1971-74 Pigford, Carl 1927 Pinkerton, 1927 Pivic, Stanley 1951-54 Polk, Dwayne 1990 Pontliana, Como T 1972-75	
Osborn, Llewellyn 1912 Ostrom, George P. 1960-61 Dyler, George 1935-37 P Pack, Thomas F. 1964-66 Paige, Larry. 1977-78 Palacio, Milton 1997-98-99 Palmer, Aki. 2000-01 Parker, Maurice 1939-42 Partridge, 1905 Patterson, Andrew 2005-06 Peden, William D. 1968-70 Penley, 1905 Perry, Harvey 2009-Present Peters, Joe 1936-39 Peterson, Fred H 1948-49 Phelps, Guy. 1907 Phelps, Harvey 1907 Phillips, Danny H 1971-74 Pigford, Carl 1957 Pivic, Stanley 1951-54 Polk, Dwayne 1990 Pontliana, Como T 1972-75 Price, George T 1969-71	
Osborn, Llewellyn 1912 Ostrom, George P. 1960-61 Dyler, George 1935-37 P Pack, Thomas F. 1964-66 Paige, Larry. 1977-78 Palacio, Milton 1997-98-99 Palmer, Aki 2000-01 Parkridge, 1905 Partridge, 1905 Patterson, Andrew 2005-06 Peden, William D. 1968-70 Penley, 1905 Perry, Harvey 2009-Present Peters, Joe 1936-39 Peterson, Fred H 1948-49 Phelps, Guy 1907 Phelps, Harvey 1907 Phelps, Harvey 1907 Phillips, Danny H 1971-74 Pigford, Carl 1957 Pivic, Stanley 1951-54 Polk, Dwayne 1990 Pontliana, Como T 1972-75 Price, George T 1969-71 Prins, Ardell 1982-85	
Osborn, Llewellyn 1912 Ostrom, George P. 1960-61 Dyler, George . 1935-37 P 1935-37 Pack, Thomas F. 1964-66 Paige, Larry. 1977-78 Palacio, Milton 1997-98-99 Palmer, Aki 2000-01 Parker, Maurice 1939-42 Partridge, 1905 Patterson, Andrew 2005-06 Peden, William D. 1968-70 Penley, 1905 Perry, Harvey 2009-Present Peters, Joe 1936-39 Peterson, Fred H 1948-49 Phelps, Guy 1907 Phelps, Guy 1907 Phillips, Danny H 1971-74 Pipford, Carl 1957 Pinkerton, 1927 Pivic, Stanley 1951-54 Polk, Dwayne 1990 Pontliana, Como T 1972-75 Price, George T 1969-71 Prins, Ardell 1982-85 Probst, Leon 1911-12	
Osborn, Llewellyn 1912 Ostrom, George P. 1960-61 Dyler, George 1935-37 P Pack, Thomas F. 1964-66 Paige, Larry. 1977-78 Palacio, Milton 1997-98-99 Palmer, Aki 2000-01 Parkridge, 1905 Partridge, 1905 Patterson, Andrew 2005-06 Peden, William D. 1968-70 Penley, 1905 Perry, Harvey 2009-Present Peters, Joe 1936-39 Peterson, Fred H 1948-49 Phelps, Guy 1907 Phelps, Harvey 1907 Phelps, Harvey 1907 Phillips, Danny H 1971-74 Pigford, Carl 1957 Pivic, Stanley 1951-54 Polk, Dwayne 1990 Pontliana, Como T 1972-75 Price, George T 1969-71 Prins, Ardell 1982-85	
Osborn, Llewellyn 1912 Ostrom, George P. 1960-61 Dyler, George 1935-37 P 1960-61 Pack, Thomas F. 1964-66 Paige, Larry. 1977-78 Palacio, Milton 1997-98-99 Palmer, Aki. 2000-01 Parker, Maurice 1939-42 Partidge, 1905 Patik, Garrett 1999-2000-01 Patterson, Andrew 2005-06 Peden, William D. 1968-70 Perry, Harvey 2009-Present Peters, Joe 1936-39 Peterson, Fred H 1948-49 Phelps, Guy. 1907 Phellps, Harvey 1907 Phillips, Danny H 1971-74 Pigford, Carl 1957 Pinkerton, 1927 Pivic, Stanley 1951-54 Polk, Dwayne 1990 Portice, George T 1969-71 Price, George T 1969-71 Priost, Leon 1911-12 Prost, Leon 1935	
Osborn, Llewellyn 1912 Ostrom, George P. 1960-61 Dyler, George 1935-37 P 1964-66 Paige, Larry. 1977-78 Palacio, Milton 1997-98-99 Palmer, Aki 2000-01 Parker, Maurice 1939-42 Partridge, 1905 Patik, Garrett 1999-2000-01 Patterson, Andrew 2005-06 Peden, William D 1968-70 Perry, Harvey 2009-Present Peters, Joe 1936-39 Peterson, Fred H 1948-49 Phelps, Guy 1907 Phelps, Harvey 1907 Phillips, Danny H 1971-74 Pigford, Carl 1957-74 Pinkerton, 1927 Pivic, Stanley 1990 Pontliana, Como T 1972-75 Price, George T 1969-71 Prins, Ardell 1982-85 Probst, Leon 1911-12 Probst, Leon 1935	
Osborn, Llewellyn 1912 Ostrom, George P. 1960-61 Dyler, George 1935-37 P 1964-66 Paige, Larry. 1977-78 Palacio, Milton 1997-98-99 Palmer, Aki 2000-01 Parker, Maurice 1939-42 Partridge, 1905 Patik, Garrett 1999-2000-01 Patterson, Andrew 2005-06 Peden, William D 1968-70 Perry, Harvey 2009-Present Peters, Joe 1936-39 Peterson, Fred H 1948-49 Phelps, Guy- 1907 Phelps, Harvey 1907 Phelps, Harvey 1907 Phillips, Danny H 1971-74 Pigford, Carl 1957-75 Pinkerton, 1927 Pivic, Stanley 1990 Pontliana, Como T 1972-75 Price, George T 1969-71 Prins, Ardell 1982-85 Probst, Leon 1911-12 Probst, Leon 1911-12 Prohs, Jack 1935	
Osborn, Llewellyn 1912 Ostrom, George P. 1960-61 Dyler, George P. 1935-37 P Pack, Thomas F. 1964-66 Paige, Larry. 1977-78 Palacio, Milton 1997-98-99 Palmer, Aki 2000-01 Parkridge, - 1905 Partridge, - 1905 Patterson, Andrew 2005-06 Peden, William D. 1968-70 Penley, - 1905 Perry, Harvey 2009-Present Peters, Joe 1936-39 Peters, Guy 1907 Phelps, Guy 1907 Phelps, Guy 1907 Phillips, Danny H 1971-74 Pigford, Carl 1957 Pinkerton, - 1927 Pivic, Stanley 1950 Porlitana, Como T 1972-75 Price, George T 1969-71 Prins, Ardell 1982-85 Probst, Leon 1911-12 Prohs, Jack 1935 Rakiecki, Jon 2002-05 Ranson, James E 1947-50 <td></td>	
Osborn, Llewellyn 1912 Ostrom, George P. 1960-61 Dyler, George 1935-37 P 1960-61 Pack, Thomas F. 1964-66 Paige, Larry. 1977-78 Palacio, Milton 1997-98-99 Palmer, Aki 2000-01 Parker, Maurice 1939-42 Partridge, 1905 Patterson, Andrew 2005-06 Peden, William D. 1968-70 Penley, 1905 Perry, Harvey 2009-Present Peters, Joe 1936-39 Peterson, Fred H 1948-49 Phelps, Guy 1907 Phelps, Guy 1907 Phelps, Harvey 1907 Phillips, Danny H 1971-74 Pigford, Carl 1957 Pinkerton, 1927 Pivic, Stanley 1951-54 Polk, Dwayne 1990 Portice, George T 1969-71 Prins, Ardell 1982-85 Probst, Leon 1911-12 Prohs, Jack 1935 Rakiecki, Jon 2002-05	
Osborn, Llewellyn 1912 Ostrom, George P. 1960-61 Dyler, George . 1935-37 P 1935-37 Pack, Thomas F. 1964-66 Paige, Larry. 1977-78 Palacio, Milton 1997-98-99 Palmer, Aki 2000-01 Parker, Maurice 1939-42 Partridge, 1905 Patterson, Andrew 2005-06 Peden, William D. 1968-70 Penley, 1905 Perry, Harvey 2009-Present Peterson, Fred H 1948-49 Peterson, Fred H 1948-49 Phelps, Guy 1907 Phelps, Harvey 1907 Phillips, Danny H 1971-74 Pigford, Carl 1957 Pinkerton, 1927 Pinkerton, 1927 Pirice, George T 1969-71 Price, George T 1969-71 Prins, Ardell 1982-85 Probst, Leon 1911-12 Prohs, Jack 1935 Rakiecki, Jon 2002-05 Raason, James E <	
Osborn, Llewellyn 1912 Ostrom, George P. 1960-61 Dyler, George . 1935-37 P 1960-61 Pack, Thomas F. 1964-66 Paige, Larry. 1977-78 Palacio, Milton 1997-98-99 Palmer, Aki 2000-01 Parker, Maurice 1939-42 Partridge, 1905 Patterson, Andrew 2005-06 Peden, William D. 1968-70 Penley, 1905 Perry, Harvey 2009-Present Peters, Joe 1936-39 Peters, Joe 1936-39 Peters, Joe 1936-39 Peterson, Fred H 1948-49 Phelps, Guy 1907 Phelps, Harvey 1907 Phelps, Harvey 1907 Phillips, Danny H 1971-74 Piptor, Stanley 1957 Pinkerton, 1927 Pivic, Stanley 1951-54 Polk, Dwayne 1990 Pontliana, Como T 1972-75 Prins, Ardell 1982-85 Probst, Leon 1911	
Osborn, Llewellyn 1912 Ostrom, George P. 1960-61 Dyler, George . 1935-37 P 1935-37 Pack, Thomas F. 1964-66 Paige, Larry. 1977-78 Palacio, Milton 1997-98-99 Palmer, Aki 2000-01 Parker, Maurice 1939-42 Partridge, 1905 Patterson, Andrew 2005-06 Peden, William D. 1968-70 Penley, 1905 Perry, Harvey 2009-Present Peterson, Fred H 1948-49 Peterson, Fred H 1948-49 Phelps, Guy 1907 Phelps, Harvey 1907 Phillips, Danny H 1971-74 Pigford, Carl 1957 Pinkerton, 1927 Pinkerton, 1927 Pirice, George T 1969-71 Price, George T 1969-71 Prins, Ardell 1982-85 Probst, Leon 1911-12 Prohs, Jack 1935 Rakiecki, Jon 2002-05 Raason, James E <	

Rhodes, William	1940-41
Richards, Toby D	1050 50
Hichards, Toby D	1936-39
Ricketts, Stanley	1916
Riddle, Robert R	1973
Riegal, Albert	
niogai, Aibort	1070
Rittencutter,	
Robinson, Freddy	2004, 06-07
Roper, Vaughn	1974
Rougas, Dean J	
Rue,	
Rule, Bobby	1966-67
Rulon, James	107/
mulon, dames	1374
<u>S</u>	
Sabas, Barry L	1975-76
Sabas, John R	
Sajevic, Peter	1942-43, 46
Samsa, Louis	1939-41. 46
Sanborne, Neal	
Sanders, Gary	
Sanders, Jonathan	2001
Sandstead, Morris	
Sargent, Homer	
Savioni, James G	1953-55
Schick, Gregory	
Schlerodt, E	1923-25
Schleuter, Dale W	1964-67
Scott, Harry	1916-17
Scotthorn, Donald L	1051-52
Sedivic, Mathus	
Selch, Ralph	1948-49
Sellers, Bobby1	993-94-95-96
Semin, Rick	
Sharp, Matt	
Shegogg, Clifford	1966-69
Shelley, Jeff	
Shippen, Trent	
Sholine, Edwin	1942-43
Sigafoos, David	
Simmons, Josh	2008
Simpson, william	1945
Simpson, William	1945
Sinnard,	1945 1906
Sinnard, Sivesind, John	1945 1906 1999-2000-01
Sinnard, Sivesind, John Smith, Chris	1945 1906 1999-2000-01 1992-93-94
Sinnard, Sivesind, John Smith, Chris	1945 1906 1999-2000-01 1992-93-94
Sinnard, Sivesind, John Smith, Chris Smith, James	1945 1906 1999-2000-01 1992-93-94 1997
Sinnard, Sivesind, John Smith, Chris Smith, James Smith, Don	1945 1906 1999-2000-01 1992-93-94 1997 1940
Sinnard, Sivesind, John Smith, Chris Smith, James Smith, Don Smith, Erik	
Sinnard,	
Sinnard,	
Sinnard, Sivesind, John Smith, Chris. Smith, James. Smith, Don. Smith, Erik Smith, Greg. Smith, Jason	
Sinnard, Sivesind, John Smith, Chris. Smith, James. Smith, Don. Smith, Erik Smith, Greg. Smith, Jason. Smith, Max	
Sinnard, Sivesind, John Smith, Chris Smith, James Smith, Don Smith, Erik Smith, Greg Smith, dason Smith, Max Smith, Owen	
Sinnard, Sivesind, John Smith, Chris. Smith, James. Smith, Don. Smith, Erik Smith, Greg. Smith, Jason. Smith, Max	
Sinnard, Sivesind, John Smith, Chris Smith, James Smith, Don Smith, Erik Smith, Greg Smith, Jason Smith, Max Smith, Owen Smith, Quantone	
Sinnard, Sivesind, John Smith, Chris Smith, James Smith, Don Smith, Erik Smith, Greg Smith, Jason Smith, Max Smith, Owen Smith, Quantone Smith, Tyler	
Sinnard, Sivesind, John Smith, Chris Smith, James Smith, Don Smith, Erik Smith, Greg Smith, Jason Smith, Max Smith, Owen Smith, Owen Smith, Owen Smith, Tyler Sneath, Robert	
Sinnard, Sivesind, John Smith, Chris Smith, James Smith, Don Smith, Erik Smith, Greg Smith, Jason Smith, Max Smith, Owen Smith, Quantone Smith, Tyler Sneath, Robert Soden, Thomas	
Sinnard, Sivesind, John Smith, Chris Smith, James Smith, Don Smith, Erik Smith, Greg Smith, Jason Smith, Max Smith, Owen Smith, Quantone Smith, Tyler Sneath, Robert Soden, Thomas Soukup, Brian	
Sinnard, Sivesind, John Smith, Chris Smith, James Smith, Don Smith, Erik Smith, Greg Smith, Jason Smith, Max Smith, Owen Smith, Quantone Smith, Tyler Sneath, Robert Soden, Thomas Soukup, Brian	
Sinnard, Sivesind, John Smith, Chris Smith, James Smith, Don Smith, Frik Smith, Greg Smith, Jason Smith, Max Smith, Owen Smith, Quantone Smith, Tyler Sneath, Robert Soden, Thomas Soukup, Brian Speas, John	
Sinnard, Sivesind, John Smith, Chris Smith, John Smith, John Smith, Don Smith, Frik Smith, Greg Smith, Jason Smith, Max Smith, Owen Smith, Quantone Smith, Tyler Sneath, Robert Soden, Thomas Soukup, Brian Speas, John Staver, Steve	
Sinnard, Sivesind, John Smith, Chris Smith, James Smith, John Smith, Don Smith, Erik Smith, Greg Smith, Jason Smith, Max Smith, Owen Smith, Quantone Smith, Tyler Sneath, Robert Soden, Thomas Spukp, Brian Speas, John Staver, Steve Steele, Mark	
Sinnard, Sivesind, John Smith, Chris Smith, John Smith, John Smith, Don Smith, Frik Smith, Greg Smith, Jason Smith, Max Smith, Owen Smith, Quantone Smith, Tyler Sneath, Robert Soden, Thomas Soukup, Brian Speas, John Staver, Steve	
Sinnard,	
Sinnard, Sivesind, John Smith, Chris Smith, James Smith, Don Smith, Erik Smith, Greg Smith, Jason Smith, Max Smith, Quantone Smith, Quantone Smith, Quantone Smith, Tyler Sneath, Robert Soden, Thomas Soukup, Brian Speas, John Staver, Steve Steele, Mark Stephens, Paul Stevens, Derrick	
Sinnard, Sivesind, John Smith, Chris Smith, James Smith, Don Smith, Erik Smith, Greg Smith, Jason Smith, Max Smith, Quantone Smith, Quantone Smith, Tyler Sneath, Robert Soden, Thomas Soukup, Brian Speas, John Staver, Steve Steele, Mark Stephens, Paul Stevens, Derrick Stinnett, James	
Sinnard, Sivesind, John Smith, Chris Smith, James Smith, Don Smith, Erik Smith, Greg Smith, Jason Smith, Max Smith, Quantone Smith, Quantone Smith, Quantone Smith, Tyler Sneath, Robert Soden, Thomas Soukup, Brian Speas, John Staver, Steve Steele, Mark Stephens, Paul Stevens, Derrick	
Sinnard, Sivesind, John Smith, Chris Smith, James Smith, Don Smith, Erik Smith, Greg Smith, Jason Smith, Max Smith, Quantone Smith, Quantone Smith, Tyler Sneath, Robert Soden, Thomas Soukup, Brian Speas, John Staver, Steve Steele, Mark Stephens, Paul Stevens, Derrick Stinnett, James	
Sinnard, Sivesind, John Smith, Chris Smith, James Smith, Don Smith, Erik Smith, Greg Smith, Jason Smith, Max Smith, Owen Smith, Quantone Smith, Tyler Sneath, Robert Soden, Thomas Soukup, Brian Speas, John Staver, Steve Steele, Mark Stephens, Paul Stevens, Derrick Stinnett, James Stockham, James M Strickland, Charles	
Sinnard, Sivesind, John Smith, Chris Smith, Chris Smith, Jonn Smith, Don Smith, Frik Smith, Greg Smith, Jason Smith, Max Smith, Owen Smith, Quantone Smith, Tyler Sneath, Robert Soden, Thomas Soukup, Brian Speas, John Staver, Steve Steele, Mark Stephens, Paul Stevens, Derrick Stinnett, James Stockham, James M Strickland, Charles Strong, Richard	
Sinnard, Sivesind, John Smith, Chris Smith, John Smith, Don Smith, Don Smith, Frik Smith, Greg Smith, Jason Smith, Wason Smith, Quantone Smith, Quantone Smith, Tyler Sneath, Robert Soden, Thomas Soukup, Brian Speas, John Staver, Steve Steele, Mark Stephens, Paul Stevens, Derrick Stinnett, James M Strickland, Charles Strong, Richard Stuehm, Dennis	
Sinnard, Sivesind, John Smith, Chris Smith, James Smith, Don Smith, Frik Smith, Greg Smith, Jason Smith, Max Smith, Owen Smith, Quantone Smith, Tyler Sneath, Robert Soden, Thomas Spaus, John Staver, Steve Steele, Mark Stephens, Paul Stevens, Derrick Stinnett, James Stockham, James M Strickland, Charles Strong, Richard Stuehm, Dennis Stuehm, George M	
Sinnard, Sivesind, John Smith, Chris Smith, John Smith, Don Smith, Don Smith, Frik Smith, Greg Smith, Jason Smith, Wason Smith, Quantone Smith, Quantone Smith, Tyler Sneath, Robert Soden, Thomas Soukup, Brian Speas, John Staver, Steve Steele, Mark Stephens, Paul Stevens, Derrick Stinnett, James M Strickland, Charles Strong, Richard Stuehm, Dennis	
Sinnard, Sivesind, John Smith, Chris Smith, James Smith, James Smith, Don Smith, Erik Smith, Greg Smith, Jason Smith, Max Smith, Quantone Smith, Quantone Smith, Quantone Smith, Tyler Sneath, Robert Soden, Thomas Soukup, Brian Speas, John Staver, Steve Steele, Mark Stephens, Paul Stevens, Derrick Stinnett, James Stockham, James M Strickland, Charles Strong, Richard Stuehm, Dennis Stuehm, George M Stuver, Deane S.	
Sinnard, Sivesind, John Smith, Chris Smith, James Smith, Don Smith, Erik Smith, Greg Smith, Jason Smith, Max Smith, Max Smith, Owen Smith, Quantone Smith, Tyler Sneath, Robert Soden, Thomas Soukup, Brian Speas, John Staver, Steve Steele, Mark Stephens, Paul Stevens, Derrick Stinnett, James Stockham, James M Strickland, Charles Strong, Richard Stuehn, George M Stuver, Deane S. Surratt, Jordan	
Sinnard, Sivesind, John Smith, Chris Smith, James Smith, Don Smith, Erik Smith, Greg Smith, Jason Smith, Max Smith, Owen Smith, Quantone Smith, Tyler Sneath, Robert Soden, Thomas Soukup, Brian Speas, John Staver, Steve Steele, Mark Stephens, Paul Stevens, Derrick Stinnett, James Stockham, James M Strickland, Charles Strong, Richard Stuehm, George M Stuver, Deane S Surratt, Jordan Swan,	
Sinnard, Sivesind, John Smith, Chris Smith, James Smith, Don Smith, Erik Smith, Greg Smith, Jason Smith, Max Smith, Max Smith, Owen Smith, Quantone Smith, Tyler Sneath, Robert Soden, Thomas Soukup, Brian Speas, John Staver, Steve Steele, Mark Stephens, Paul Stevens, Derrick Stinnett, James Stockham, James M Strickland, Charles Strong, Richard Stuehn, George M Stuver, Deane S. Surratt, Jordan	
Sinnard, Sivesind, John Smith, Chris Smith, James Smith, Don Smith, Erik Smith, Greg Smith, Jason Smith, Max Smith, Owen Smith, Quantone Smith, Tyler Sneath, Robert Soden, Thomas Soukup, Brian Speas, John Staver, Steve Steele, Mark Stephens, Paul Stevens, Derrick Stinnett, James Stockham, James M Strickland, Charles Strong, Richard Stuehm, George M Stuver, Deane S Surratt, Jordan Swan,	
Sinnard, Sivesind, John Smith, Chris Smith, James Smith, Don Smith, Erik Smith, Greg Smith, Jason Smith, Max Smith, Owen Smith, Quantone Smith, Tyler Sneath, Robert Soden, Thomas Soukup, Brian Speas, John Staver, Steve Steele, Mark Stephens, Paul Stevens, Derrick Stinnett, James Stockham, James M Strickland, Charles Strong, Richard Stuehm, George M Stuver, Deane S Surratt, Jordan Swan, Sweitzer, Richard B	
Sinnard, Sivesind, John Smith, Chris Smith, Don Smith, Erik Smith, Greg Smith, Jason Smith, Jason Smith, Max Smith, Owen Smith, Quantone Smith, Tyler Sneath, Robert Soden, Thomas Soukup, Brian Speas, John Staver, Steve Steele, Mark Stephens, Paul Stevens, Derrick Stinnett, James Stockham, James M Strickland, Charles Strong, Richard Stuehm, George M Stuver, Deane S Surratt, Jordan Swan, Sweitzer, Richard B	
Sinnard, Sivesind, John Smith, Chris Smith, Don Smith, Don Smith, Frik Smith, Greg Smith, Jason Smith, Max Smith, Owen Smith, Quantone Smith, Tyler Sneath, Robert Soden, Thomas Soukup, Brian Speas, John Staver, Steve Steele, Mark Stephens, Paul Stevens, Derrick Stinnett, James Stockham, James M Strickland, Charles Strong, Richard Stuehm, George M Stuver, Deane S Surratt, Jordan Swan, Sweitzer, Richard B	
Sinnard, Sivesind, John Smith, Chris Smith, Don Smith, Don Smith, Frik Smith, Greg Smith, Jason Smith, Max Smith, Owen Smith, Quantone Smith, Tyler Sneath, Robert Soden, Thomas Soukup, Brian Speas, John Staver, Steve Steele, Mark Stephens, Paul Stevens, Derrick Stinnett, James Stockham, James M Strickland, Charles Strong, Richard Stuehm, George M Stuver, Deane S Surratt, Jordan Swan, Sweitzer, Richard B	
Sinnard, Sivesind, John Smith, Chris Smith, James Smith, Don Smith, Erik Smith, Greg Smith, Jason Smith, Max Smith, Guantone Smith, Quantone Smith, Quantone Smith, Tyler Sneath, Robert Soden, Thomas Soukup, Brian Speas, John Staver, Steve Steele, Mark Stephens, Paul Stevens, Derrick Stinnett, James Stockham, James M Strickland, Charles Strong, Richard Stuehm, Dennis Stuehm, George M Stuver, Deane S Surratt, Jordan Swan, Sweitzer, Richard B.	
Sinnard, Sivesind, John Smith, Chris Smith, James Smith, James Smith, Don Smith, Erik Smith, Greg Smith, Jason Smith, Max Smith, Quantone Smith, Quantone Smith, Tyler Sneath, Robert Soden, Thomas Soukup, Brian Speas, John Staver, Steve Steele, Mark Stephens, Paul Stevens, Derrick Stinnett, James Stockham, James M Strickland, Charles Strong, Richard Stuehm, George M Stuver, Deane S Surratt, Jordan Swan, Sweitzer, Richard B Talley, Reggie Talley, Terry Tanck, Douglas J. M.	
Sinnard, Sivesind, John Smith, Chris Smith, James Smith, Don Smith, Erik Smith, Greg Smith, Jason Smith, Max Smith, Owen Smith, Quantone Smith, Tyler Sneath, Robert Soden, Thomas Soukup, Brian Speas, John Staver, Steve Steele, Mark Stephens, Paul Stevens, Derrick Stinnett, James Stockham, James M Strickland, Charles Strong, Richard Stuehm, Dennis Stuehm, George M Stuver, Deane S Surratt, Jordan Swan, Sweitzer, Richard B.	
Sinnard, Sivesind, John Smith, Chris Smith, James Smith, Don Smith, Erik Smith, Greg Smith, Jason Smith, Max Smith, Owen Smith, Quantone Smith, Tyler Sneath, Robert Soden, Thomas Soukup, Brian Speas, John Staver, Steve Steele, Mark Stephens, Paul Stevens, Derrick Stinnett, James Stockham, James M Strickland, Charles Strong, Richard Stuehm, Dennis Stuehm, George M Stuver, Deane S Surratt, Jordan Swan, Sweitzer, Richard B. T Talley, Reggie	
Sinnard, Sivesind, John Smith, Chris Smith, James Smith, Don Smith, Erik Smith, Greg Smith, Jason Smith, Max Smith, Owen Smith, Quantone Smith, Tyler Sneath, Robert Soden, Thomas Soukup, Brian Speas, John Staver, Steve Steele, Mark Stephens, Paul Stevens, Derrick Stinnett, James Stockham, James M Strickland, Charles Strong, Richard Stuehm, Dennis Stuehm, George M Stuver, Deane S Surratt, Jordan Swan, Sweitzer, Richard B.	
Sinnard, Sivesind, John Smith, Chris Smith, James Smith, Don Smith, Erik Smith, Greg Smith, Jason Smith, Max Smith, Owen Smith, Quantone Smith, Tyler Sneath, Robert Soden, Thomas Soukup, Brian Speas, John Staver, Steve Steele, Mark Stephens, Paul Stevens, Derrick Stinnett, James Stockham, James M Strickland, Charles Strong, Richard Stuehm, Dennis Stuehm, George M Stuver, Deane S Surratt, Jordan Swan, Sweitzer, Richard B. T Talley, Reggie	

II-Time	Letterwinners
	t L1946-48
Thomasson, Ph	illip2004-05
	1947
	1903 n1926-27
	1989
	K1957-58
	1989-90-91-92
	1903
	1934
,	1953-60 1958-61
	1957-58
V	4040
	1942 rk D1952, 54-55
	1922-25
,	an2009
	d2008
	d1918
	en2004-05 e1926-28
	s1939-40
	Raymond)1995-96
Vidakovich, Dic	k1974
	mas E1963-66
	1993-94-95-96
vornees, Roy	1936-38
W	
Wagner, Willian	11934-37
	1923
	1977
	2008-09 1977
	1930
	1995
Wallace, Barry I	<1959, 62-64
	H1963-64
	1977-80 1958-61
	A
	1971-72
	1936-37
	aurice1924
, ,	l
	rt1949-50 m1964-65
	E1960
Wheinberg,	1924
	(John)1991
	1932-35
	91926-28 1973
	2002-05
	ond1948-49, 51
	non1980
	r2010-Present
	1
	1974-75
	1990
	1956-59
	1927-29
	1941-42
	2008
	1910 ce1963-66
g, _umi011	
Υ	
	1991-92-93-94
	A1966-68 1978-80
roung, Dany	1970-80
Z	
Zimdahl, Rober	t1938

Award Winners



Most Valuable Player	
2007	Jason Smith, 7-0, F
2006	Jason Smith, 7-0, F
2005	Matt Nelson, 7-0, C
2004	Matt Nelson, 7-0, C
2003	Matt Nelson, 7-0, C
	Brian Greene, 6-8, F
2002	Brian Greene, 6-8, F
2001	John Sivesind, 6-3, G
2000	Ceedric Goodwyn, 6-9, F
1999	Milt Palacio, 6-3, G
1998	Jameel Mahmud, 6-0, G
1997	Bryan Christiansen, 6-5, G/F
1996	David Evans, 6-1, G
1995	David Evans, 6-1, G
1994	Jeff Shelley, 6-5, F
1993	Keith Bonds, 6-2, G
1992	Aaron Atkinson, 6-7, F

Best Defensive Player	
2007	Tim Denson, 6-1, G
2006	Freddy Robinson, 6-5, F
2005	Jason Smith, 7-0, F
2004	Freddy Robinson, 6-5, G/F
2003	Shelton Johnson, 6-3, G/F
2002	Freddy Robinson, 6-5, G/F
2001	Ron Grady, 6-3, G
	Brian Greene, 6-8, F
2000	
1999	Andre McKanstry, 6-0, G
1998	
1997	Ryan Chilton, 7-0, C
	Britt Booker, 5-11, G
1996	Bobby Sellers, 6-1, G
1995	Bobby Sellers, 6-1, G
1994	Bobby Sellers, 6-1, G
1993	Damon Crawford, 6-6, F
1992	

	, ,
Most Improved Player Award	
2007	Cory Lewis, G
2006	Stephan Gilling, G
2005	Sean Morris, G
	Stuart Creason, C
2004	Dwight Boatner, G
2003	
2002	Matt Nelson, C
2001	Andy Birley, G
	David Fisher, F
2000	
1999	Ceedric Goodwyn, F
1998	Matt Barnett, F
1997	Jameel Mahmud, G
1996	Delmonte Madison, G/F
1995	Jon Laster, G
	Delmonte Madison, G/F
1994	Damon Crawford, F
1993	Dwayne Molyneaux, F
1992	Lynn Tryon G

Most Inspirational Player

2007	Freddy Robinson, 6-5, F
2006	Andrew Patterson, 6-3, G
2005	Brian Lohrey, 6-5, G
2004	Jon Rakiecki, 6-3, G
2003	Andy Birley, 6-3, G
2002	Andy Birley, 6-3, G
2001	Aki Palmer, 5-10, G
2000	John Sivesind, 6-3, G
1999	John Sivesind, 6-3, G
1998	Ryan Chilton, 7-0, C
1997	Jameel Mahmud, 5-11, G
1996	Delmonte Madison, 6-5, G/F
1995	Jon Laster, 6-3, G
	Delmonte Madison, 6-5, G/F
1994	Damon Crawford, 6-6, F
1993	Dwayne Molyneaux, 6-6, F
1992	Lynn Tryon, 6-3, G

Ram Basketball Program Award

mani backetban i regi	uiii /wuiu
2007	Stuart Creason, 7-0, F
2006	Cory Lewis, 6-0, G
2005	Matt Williams, 6-6, F
2004	Brian Lohrey, 6-5, G
2003	Andy Birley, 6-3, G
2002	Andy Birley, 6-3, G
2001	John Sivesind, 6-3, G
	Garrett Patik, 6-7, F
1999	Andre McKanstry, 6-0, G
1998	Matt Barnett, 6-8, F
1997	Matt Barnett, 6-8, F
1996	Joe Vogel, 6-10, C
1995	Joe Vogel, 6-10, C
1994	Ryan Yoder, 5-10, G
1993	Doug Larson, 6-8, C
	Ryan Yoder, 5-10, G
1992	Ryan Yoder, 5-10, G

First-Team All-WAC/All-MWC

2007	Jason Smith, 7-0,
2006	Jason Smith, 7-0,
1999	Milt Palacio, 6-3, 0
1998	Milt Palacio, 6-3, 0
1996	David Evans, 6-1, 0
1994	Ryan Yoder, 5-10, 0
1993	Keith Bonds, 6-2, 0
1990	Mike Mitchell, 6-8,
1989	Pat Durham, 6-8,
1988	Pat Durham, 6-8,
1986	Rich Strong, 6-9, 0
1979	Eddie Hughes, 5-10, (
1977	Alan Cunningham, 6-8,
1973	Gary Rhoades, 6-3, 0
1972	George Price, 6-2, 0

Second-Team All-WAC/All-MWC

Second-ream An-wa	AG/AII-IVIWG
2008	Marcus Walker, 6-0, G
2005	Matt Nelson, 7-0, C
2002	Brian Greene, 6-8, F
2000	Ceedric Goodwyn, 6-7, F
1998	Jameel Mahmud, 5-11, G
1997	Bryan Christiansen, 6-6, G/F
1989	Joel Tribelhorn, 6-0, G
1987	Pat Durham, 6-9, F
1985	Rich Strong, 6-9, F
	Mike Gray, 6-9, C
1984	Rich Strong, 6-9, F
1983	Mark Steele, 6-9, F
	Eddie Hughes, 5-10, G
	Barry Young, 6-5, F
	Lorenzo Cash, 6-5, F
1975	Tim Hall, 6-8, F
	Barry Sabas, 6-3, G
1974	Tim Hall, 6-8, F
1972	Gary Rhoades, 6-3, G
	Mike Childress, 6-9, C
	Rick Fisher, 6-5, F
1970	Cliff Shegogg, 6-5, F

Third-Team All-MWC

2009	Marcus Walker, 6-0, G
2004	Matt Nelson, 7-0, C
2003	Matt Nelson, 7-0, C

Honorable Mention All-WAC/All-MWC

HUHUTABIC INCHLICH AH	
2006	Michael Harrison, 6-9, F
2005	Jason Smith, 7-0, F
	Matt Williams, 6-6, F
	Brian Greene, 6-8, F
	Andy Birley, 6-3, G
2002	Andy Birley, 6-3, G
1999	Andre McKanstry, 6-0, G
1995	David Evans, 6-1, G
1994	Damon Crawford, 6-5, F
	Jeff Shelley, 6-5, F
1993	Ryan Yoder, 5-10, G
1992	Aaron Atkinson, 6-7, F
	Keith Bonds, 6-1, G
1990	Andy Anderson, 6-7, F
1988	David Turcotte, 6-3, G
1987	David Turcotte, 6-3, G
1985	Todd Benn, 6-0, G
1984	Todd Benn, 6-0, G
	Mike Gray, 6-9, C
	Scott Mann, 6-7, F
	Ray Lego, 6-3, G
	Tim Murphy, 6-6, F
1982	Eddie Hughes, 5-10, G
	Mark Steele, 6-9, F
	Tim Murphy, 6-6, F
	Ray Lego, 6-3, G

Conference All-Tournament Team

2003	Matt Nelson, 7-0, C (MVP)
	Brian Greene, 6-8, F
1996	
1994	Delmonte Madison, 6-5, G/F
	Joe Vogel, 6-10, C
	Pat Durham, 6-8, F
1988	Pat Durham, 6-8, F

Postseason All-Star Games Matt Nelson, Pan-Am Trials

Natt Neison, Pan-Am Trial	2003
Barry Sabas, Pizza Hut Classi	1976
Aloha Classi	
i Lonnie Wright, East-West Gam	1966
Lonnie Wright, Olympic Trial	1964
Bill Green	1963
East-West Hall of Fame Gam	
Larry Hoffne	1960
Chuck Newcomb, (MVP, 26 points	
East-West Shrine Gam	
Stan Alber	1958
East-West Shrine Gam	

														real	ַט-	y-year r	162	u	115
1901-02 (2-0)				Colorado Mines	Α		Colorado		L	18-36	F01 Northern Colorado			16-24	400	0.00 (7.5)			
Northern Colorado		W	64-15	Wyoming	Н		Denver		W	21-12	F05 Wyoming		L	31-37		2-33 (7-5)			
Boulder Preps	Н	W	9-4	Colorado	A		Northern Colorado		W	41-27	F11 Colorado		L W	16-22		Colorado Mines			23-21
4000 00 (4 0)				Denver	Α	L 24-2	Colorado College	А	L	4-36	F12 Colorado Mines F18 Colorado College		L	34-25 23-49		Colorado Mines Northern Colorado			39-22 29-38
1902-03 (1-0)		147	10.17	1914-15 (7-3)			1920-21 (4-7)				F19 Denver	А	L	27-28	J23	Northern Colorado			29-35
Denver	п	VV	19-17	Wyoming	Α	N 21-1	Colorado	н	L	21-37	F23 Denver	Н	L	21-26		Colorado College			35-24
1903-04 (No Team)	١			Colorado	Α		Colorado College		L	11-31	F26 Wyoming		L	25-34		Colorado College			29-28
1300 04 (140 100111)	,			Colorado Mines	Н		Denver		W	27-17	M02 Northern Colorado		W	36-29		Colorado			20-25
1904-05 (2-2)				Denver	Α		Colorado Mines		L	22-24					F13	Colorado			33-25
Northern Colorado	н	W	29-28	Colorado	Н	N 39-1	Wyoming	Н	W	16-12	1927-28 (5-7)				F17	Denver	Α ١	W	34-23
Colorado Mines		W	15-9	Colorado College	Н	N 43-2	Wyoming	Н	L	18-20	J23 Colorado Mines	Н	W	48-26	F18	Denver	Η	W	27-21
Northern Colorado	Α	L	12-46	Wyoming	Н	N 26-1	Colorado Mines	Α	L	17-25	J28 Colorado	Α	L	27-28	F24	Wyoming	Α	L	28-57
Denver	Н	L	14-24	Colorado	Α	N 39-3	Denver	Α	W	24-15	F01 Northern Colorado	Н	L	14-52	F25	Wyoming	Α	L	38-56
				Colorado College	Α	N 21-1	Northern Colorado	Н	W	29-24	F04 Denver	Н	W	46-39					
1905-06 (2-2)				Denver	Н	L 19-2	Colorado College		L	22-28	F11 Colorado College		W	59-38	l .	3-34 (5-7)			
Northern Colorado	Н	W	24-23	4045 40 (0.0)			Colorado	Α	L	22-40	F17 Colorado College		W	35-33		Colorado Mines			22-16
Colorado Mines	Н	W	35-25	1915-16 (6-6)			1001 00 (4.7)				F18 Colorado Mines		L	22-27		Colorado Mines			22-20
Colorado Mines		L	27-33	Northern Colorado	A		1921-22 (4-7)				F22 Northern Colorado		W	40-28		Northern Colorado			21-29
Colorado	Α	L	23-42	Wyoming	A		Northern Colorado		W	28-22	F24 Wyoming		L	22-53	J26	Northern Colorado			27-26
4000 07 (7.0)				Denver	Н		Colorado		L	20-24	F25 Wyoming	Α	L	31-60	F02	Colorado College			27-32
1906-07 (5-3)				Colorado Mines Colorado	A H		Colorado College		L	11-31	F28 Colorado M03 Denver	Н	L	37-45 30-40		Colorado College Colorado			22-27 19-22
Northern Colorado		W	24-23	Colorado College		L 23-3 L 17-2	Denver		L	22-26 24-31	IVIOS DELIVEI	Α	L	30-40		Colorado			21-16
Colorado		L	15-34	Northern Colorado	A H		Colorado College Colorado Mines		L	18-31	1928-29 (6-6)				F16	Denver			39-36
Denver		W	29-28	Wyoming	Н		Denver		W	22-14	J19 Western State	Н	W	35-30					27-47
Colorado Mines		L	23-50	Colorado Mines	Н		Colorado		L	8-22	J21 Western State		W	42-28	l .	Wyoming			21-39
Arvada Athletics		W	50-37	Denver	А		Colorado Mines		W	30-27	J28 Northern Colorado		W	42-20 34-18		Wyoming			15-41
Colorado		W	31-21	Colorado College	Н		Wyoming		L	16-18	F01 Denver		L	22-44	124	wyoning		_	13-41
Colorado Mines		W	38-26 24-26	Colorado	А		Wyoming		W	19-8	F09 Colorado Mines		W	41-26	103	4-35 (6-6)			
Denver	А	L	24-20	Oolorado	Α	L 202	vvyoning		**	13 0	F11 Colorado Mines		W	24-18	l .	Colorado Mines	Н	L	21-24
1907-08 (2-3)				1916-17 (8-5)			1922-23 (0-1)				F15 Colorado	Н	L	21-31	l .	Colorado Mines			25-19
Greeley Arrows	н	W	36-24	Northern Colorado	Α	N 49-2	Northern Colorado	Н	L	13-26	F16 Colorado		L	32-37		Northern Colorado			22-19
Colorado		W	29-21	Wyoming	Α						F22 Wyoming	Н	L	34-44		Northern Colorado			21-25
Colorado Mines		L	14-36	Wyoming	Α		1923-24 (6-5)				F23 Wyoming	Н	L	39-53	F01	Colorado College			25-27
Muscatine Iowa		L	25-33	Northern Colorado	Н		Northern Colorado	Н	L	11-18	M01 Northern Colorado	Α	W	36-26	F02	Colorado College	ΗΝ	W	22-14
Colorado				Colorado College	Н	L 14-3	Northern Colorado	Н	L	16-21	M02 Denver	Н	L	41-43	F08	Colorado	Η	W	27-19
00101440		-	20	Colorado	Α	L 24-3	Colorado	Α	W	22-14					F11	Colorado	Α \	W	32-27
1908-09 (No Team)				Colorado	Н	L 21-3	Colorado College	Α	L	10-49	1929-30 (4-10)				F15	Denver	Α	L	30-39
,				Wyoming	Н	N 42-2	Denver	Н	L	15-19	J10 Colorado Mines	Α	L	35-40	F16	Denver	Η	W	25-22
1909-10 (1-2)				Colorado Mines	Н	N 31-	Colorado College	Н	L	17-40	J18 Wyoming	Α	L	28-46	F22	Wyoming	Α	L	20-26
Greeley Arrows	Н	W	41-37	Denver	Α	L 17-2	Wyoming	Н	W	29-16	J18 Wyoming	Α	L	36-56	F23	Wyoming	Α	L	32-34
Colorado Mines	Α	L	29-45	Denver	Н	N 41-2	Wyoming	Н	W	28-21	J20 Northern Colorado	Α	W	30-19					
Colorado Mines	Н	L	35-43	Colorado Mines	Α	N 37-1	Colorado Mines	Н	W	21-18	J31 Colorado College	Α	L	38-50	193	5-36 (3-9)			
				Colorado College	Α	L 24-3	Denver	Α	W	18-16	F01 Denver	Α	L	20-40	J10	Colorado Mines	Α \	W	25-24
1910-11 (5-4)							Denver	Α	W	18-16	F10 Northern Colorado	Н	L	18-28	J11	Colorado Mines	H V	W	27-21
Denver	Н	W	45-20	1917-18 (5-5)			Colorado	Н	W	30-28	F14 Colorado	Α	L	28-29	J21	Northern Colorado			22-38
Greeley Arrows	Α	L	27-45	Wyoming	Н		4004.05 (0.40)				F15 Colorado		W	36-23	J24	Northern Colorado			31-58
Wyoming	Α	W	20-17	Northern Colorado	Н		1924-25 (2-10)				F21 Colorado College	Н	L	22-32		Colorado College			23-50
Colorado		L	20-35	Denver	Н		Colorado Mines		W	25-23	F22 Denver		W	28-25		Colorado College	Α		32-40
Colorado	Н	L	21-37	Colorado	A		Denver		L	13-26	F25 Colorado Mines		W	43-20	F07	Colorado			21-31
Northern Colorado	Α		42-40	Colorado Mines		N 33-2	Northern Colorado		L	18-21	M01 Western State	Н	L	23-40	F11	Colorado			31-28
Denver		L	29-30	Colorado College	Α		Denver		L	26-36	M03 Western State	Н	L	40-52					22-51
Northern Colorado		W	59-19	Colorado	Н		Colorado		L	19-30	1930-31 (4-8)					Denver			28-48
Wyoming	Н	W	31-12	Colorado Mines	Н		Colorado College		L	14-34	, ,			05.04		Wyoming			24-34
4044 40 (0 E)				Denver	A A		Colorado Mines Northern Colorado		W	24-21 19-31	J16 Northern Colorado J19 Northern Colorado		L	25-31 20-25	F22	Wyoming	Н	L	21-31
1911-12 (3-5)		147	10.10	Northern Colorado	^	_ 13-2	Wyoming		L	15-32	J30 Colorado		L	22-35	103	6-37 (7-6)			
Wyoming			19-16	1918-19 (1-13)			Wyoming		L	10-43	J31 Colorado		L	23-26		Utah	Н	L	25-42
Colorado Colorado Mines		L L	21-23 14-26	Northern Colorado	Н	L 16-2	Colorado		L	16-19	F06 Colorado College	Н	L	24-32		Colorado Mines			32-23
			26-32	Northern Colorado	Н.		Colorado College		L	9-40	F07 Colorado College		L	24-35	J29	Colorado College			52-38
Colorado Denver		L W	20-32 24-12	Wyoming	Α		12.2.2.00		-	5	F13 Denver	A		39-27		Colorado			51-35
Wyoming		L	13-16	Wyoming	Α		1925-26 (2-11)				F14 Denver		W	31-28		Colorado			22-50
Northern Colorado		W	54-24	Denver	Н		J16 Colorado Mines	Α	L	19-32	F20 Wyoming	Α	L	41-43	F09	Colorado			35-32
Denver		L		Colorado College	Α		J23 Denver		L	30-35	F21 Wyoming	Α	L	22-43	F12	Denver			34-52
Bonvoi	,,	-	27 20	Northern Colorado	Α		J26 Northern Colorado		L	20-32	F27 Colorado Mines	Н	W	31-23	F13	Denver		L	40-56
1912-13 (4-4)				Northern Colorado	Α		J30 Denver		L	21-47	F28 Colorado Mines	Α	W	33-22	F16	Colorado Mines	Η	W	43-33
Wyoming	Α	W	23-21	Colorado	Н		F03 Colorado		L	20-56						Wyoming			32-33
Denver		L	20-21	Denver	Α	L 17-2	F06 Colorado College	Н	W	30-29	1931-32 (4-8)				F20	Wyoming	Α	L	27-31
Colorado		L	32-42	Colorado Mines	Н		F09 Wyoming	Α	L	14-34	J15 Colorado Mines	Α	L	16-19	F23	Northern Colorado		W	48-45
Colorado Mines		L	17-27	Colorado Mines	Α		F13 Colorado College		L	13-37	J16 Colorado Mines		W	36-22	F26	Northern Colorado	Η	W	41-34
Wyoming		W	32-13	Colorado College	Н		F24 Pratt Kansas		L	22-24	J22 Northern Colorado	Α	L	39-41					
Colorado		L	17-22	Colorado	Α	L 31-4	F27 Wyoming	Н	L	23-36	J23 Northern Colorado	Н	W	32-30	193	7-38 (7-9)			
Denver		W	30-21				M03 Colorado		L	18-25	J30 Colorado	Α	L	20-26	l .	Colorado Mines	Η	W	42-29
Colorado Mines		W	39-21	1919-20 (5-5)			M05 Colorado Mines	Н	W	36-35	F01 Colorado	Н	L	20-21	D11	Colorado Mines	Α \	W	39-27
				Wyoming	Н		M08 Northern Colorado	Н	L	20-35	F05 Colorado College	Α	L	25-35	l .	Hastings College	H V		37-32
1913-14 (5-3)				Colorado	Н						F06 Colorado College		L	33-39		Kansas State		W	50-40
Wyoming	Α	W	34-10	Denver	Α		1926-27 (4-8)				F12 Denver		W	29-24		Utah State			34-57
Denver	Н	W	53-34	Wyoming	Α		J15 Colorado Mines		W	31-26	F13 Denver	Н	W	46-15	J22	Colorado			32-49
Colorado Mines	Н	W	39-27	Colorado Mines	Н		J22 Colorado College		L	18-35	F19 Wyoming	Н	L	29-34	J28	BYU			46-50
Colorado	Н	W	43-34	Colorado College	Н	N 25-2	J28 Colorado	Н	W	32-31	F20 Wyoming	Н	L	25-30	J29	Utah State	Α	L	52-62

March Marc	Hams Basketo	ali 2	UU	19-10																					
	Vear-hy-Y	/ea	r	Red	sul:	te																			
15							ш		26 /1	I D21	Can Eranoicoo	۸	,	22.45	I D10	Northarn Colorada	٨	۱۸/	70.62	1 191	Muomina	u		45	50
12 12 13 14 15 15 15 15 15 15 15																					, ,				
14 15 15 15 15 15 15 15																•									
19 19 19 19 19 19 19 19											•														
No. Section No.	• •				F27	BYU				1															
March Marc	F25 Colorado	Α			F28	Denver	Α	L	30-58	J17	•	Н	L	39-47		-	Α	L	44-47	F23	Northern Colorado	Н	W	64-	-47
1948 1948	F26 Wyoming	Н 1	W	46-37	M07	Wyoming	Н	L	43-45	J24	Denver	Α	L	44-57	J03	Wyoming	Н	L	38-41	F27	Denver	Α	W	79-	-62
1938-936-74	M04 Denver	A	W	49-35						J31	BYU	Α	L	47-69	J06	Utah	Н	L	52-56	F29	BYU	Н	L	65-	-75
10 Mars 2009 A 2 2 2 2 2 2 2 2 2	(2)				194	2-43 (7-9)				F01		Α	L		J07	Utah	Н	L		M05	Wyoming	Α	L	57-	-89
1	, ,				l .					1										405	0.50 (40.44)				
12 12 13 13 14 15 15 15 15 15 15 15										1										l	, ,				
100 March Same						=				1										l	-				
10 10 10 11 11 12 13 13 14 14 15 15 15 15 15 15						-																			
19																				l .					
14 14 15 15 15 15 15 15						• -				IVIUO	wyoning	п	L	30-32											
1. 1. 1. 1. 1. 1. 1. 1.										194	7-48 (6-15)														
Mary											` ,	Н	W	70-50						l .	•				
Fig. Fig. Control Fig.						-					-									l .					
1 1 1 1 2 2 3 5 3 4 4 3 4 5 4 4 5 5 5 5 5 5	F03 Wyoming	Н	L	30-35	F12	Wyoming	Α	L	34-57		Colorado	Α	L	40-60	F13	BYU	Н	W	55-46	D30	Regis	Н	W	66-	-54
14 15 15 15 15 15 15 15	F10 BYU	Н 1	W	44-43	F13	Wyoming	Н	L	40-65		Colorado	Н	L	40-60	F17	Utah State	Н	L	36-49	J03	New Mexico	Н	W	85-	-66
1	F11 Colorado	Α	L	15-64	F19	Fort Warren	Α	L	29-48		Fort Warren	Н	W	82-29	F20	Denver	Н	L	36-41	J09	Montana	Н	W	93-	-86
1872 1972 1973 1974 1975	F18 Utah				F20		Н	L				Н	W		F24	Utah	Α	L		J10	Utah State	Н	W	78-	-76
18																		L		l .					
1943-44 (6-12) 1945-45 (7-11) 1945-46 (19-12) 1945-46 (19-					F27	Northern Colorado	Α	L	37-38											l .					
1939-4 1940-4 5 1940-4	M03 Denver	Н	L	28-34	404	2 44 (No Toom)									M07	Wyoming	Α	L	41-50	l .					
15 Same State 16 18 54-24 1944-45 (7-14) 17 18 54-24 19 19 10 10 10 10 10 10	1020 40 (6 12)				194	3-44 (NU ICAIII)									106	50 51 (12 20)									
10 10 10 10 10 10 10 10	` ,	ш		36-42	104	4-45 (7-11)										` ,	ш	۱۸/	67-38	l .					
19 19 19 19 19 19 19 19						` ,	Δ	1	21-55																
10.25 10.2					1	•														l .					
128 128						•														l .					
100 100					I	-										-				l .					
14 15 15 15 15 15 15 15	D30 Emporia Kansas	Α	L	51-57	J05	Northern Colorado	Α	W	57-23		Utah State	Α	L	33-64	D18	Eastern Washington	Α	W	62-61	F27	Utah	Н	W	67-	-54
14 15 15 15 15 15 15 15	J05 Denver	Α	L	49-51	J06	Northern Colorado	Н	W	62-25		BYU	Α	L	48-79	D19	Idaho	Α	L	44-60	F28	BYU	Н	W	63-	-57
200 200	J12 Wyoming	Н	L	35-39	J12	Colorado	Н	L	35-51		Utah State	Н	W	65-51	D20	Gonzaga	Α	L	57-71	M06	Wyoming	Н	L	53-	-54
12 13 14 15 15 15 15 15 15 15		Η '														•		W		M10	Denver	Α	L	77-	-80
Fig. Power											Denver	Н	L	58-71						405	0.54 (00.7)				
Fig. Brown Fig.						•				404	0.40 (4.4.04)									l .	` ,				
Fig. Denwer H W 3-8-3 Superior H L 32-45 M27 Fort Warren A W 77-52 Jos Lubi State A L 43-57 O7 Colorado A W 54-52 Fort Logan A L 24-30 O8 Paligas H W 77-62 Fort Logan A L 24-30 O8 Paligas H W 77-62 Fort Logan A L 24-30 O8 Paligas H W 65-23 Jos Paligas H W 65-25 Jos Fort Logan A L 25-35 Jos Paligas H W 65-25 Jos Fort Logan A L 25-35 Jos Paligas H W 65-25 Jos Fort Logan A L 25-35 Jos Paligas H W 65-25 Jos Paligas H W 65-25 Jos Fort Logan A L 25-35 Jos Paligas H W 65-25 Jos Fort Logan A L 25-35 Jos Paligas H W 65-25 Jos Fort Logan A L 25-35 Jos Paligas H W 65-25 Jos Jos Paligas H W 10-22 Jos Pa	• •										` ,			05.00						l	-				
Fr Colonado College Fr																				l .	•				
Part March										1															
Mol Delin State					1	-				1	•									l .	-				
Mod						•				1	•														
1940-41 (10-9) 1940-41 (10-9) 1940-41 (10-9) 1940-46 (15-9) 1945					1	-		L												l					
1943 1945 1946					M09	Denver	Н	W	64-34	D16	Wichita State	Н	L	42-50	J26	Wyoming	Α	L	34-54	D19	Iowa State	Α	W	65-	-57
11 Adams State	1940-41 (10-9)									D23	Michigan	Н	L	37-57	J27	Wyoming	Н	W	62-38	D28	Portland	Н	W	102-	-62
0.1										1								L		l .			W		
Decision					1															l .					
D21 Marshall	•									1										l					
Joseph					1	•				1	-									l .					
June					I	•				1	•									l .					
1					1															l .					
1																				l					
1																				l					
1					l .					1										l .					
Deniver Deni					1															l .					
F14 BYU	J31 Denver	Α '	W	41-38	J11	Denver				J22				60-43	M03	B Denver	Α	W	68-65	F13	BYU	Н	W	77-	-76
F15 Colorado A L 2 35-37 J26 BYU A L 41-42 J31 Utah State H W 57-55 N30 Colorado Mines H W 72-40 F20 Regis A W 63-52 R28 Utah State A W 43-36 F28 Wyoming A L 27-44 F08 Utah State H L 34-36 F05 BYU H W 62-54 D07 Colorado A W 65-58 F27 BYU A W 77-66 F28 Wyoming A L 33-60 F09 Colorado A L 35-49 F10 Wyoming A L 34-64 F10 Denver H L 34-65 BYU A L 54-65 D11 Ransas State A L 27-30 M02 BYU H W 49-46 F14 Denver H L 54-65 D15 St. Mary's A L 64-68 D15 S	F07 Wyoming	Н	L	34-40	J19	Colorado	Н	W	50-46	J28	Wyoming	Н	L	39-56	1.					F16	Denver	Н	W	58-	-45
F22 Utah																` '				l					
F28 Wyoming A L 2 7-44 F08 Utah State H L 34-52 M07 Denver A L 33-60 F09 Colorado A L 34-55 M07 Denver BYU A L 33-60 F09 Colorado A L 35-49 F11 Wyoming A L 29-39 D14 Indiana A L 48-80 M12 Santa Clara N-NCA L 50-73 F14 Denver A L 56-69 D15 St. Mary's A L 64-68 M13 Idaho State N-NCA L 50-73 M10 Denver A L 35-69 M10 Denver A										1										l	-				
M01 BYU A L 33-60 F09 Colorado A L 35-49 F11 Wyoming A L 43-56 D08 Colorado H W G2-51 M05 Wyoming A L 44-52 M07 Denver H W G2-51 M05 Wyoming A L 44-52 M16 M12 Santa Clara N-NCAA L 50-73 M18 M19 Moring A L 43-64 F14 Denver H L 56-59 D15 St. Mary's A L 48-80 M12 Santa Clara N-NCAA L 57-62 M18 M19 Moring A L 43-64 F14 Denver H L 56-59 D15 St. Mary's A L 64-68 M13 Idaho State N-NCAA L 57-62 M18 M19 Moring A L 43-64 Moring A L 43-64 M19 Moring A L 43																				1					
Mor Denver H W Signar Fife Wyoming A L 43-64 Fife Hyoming A L 43-64																				l					
1941-42 (3-16) 1941-42 (3-16) 1941-42 (3-16) 1941-42 (3-16) 1941-42 (3-16) 1941-42 (3-16) 1941-42 (3-16) 1954-55 (11-12) 1954-55 (11-1										1										l					
1941-42 (3-16) Wolf Denver A W 50-40 F18 Denver H L 62-66 D18 Drake H W 79-71 D10 Kansas State A L 27-30 M02 BYU H W 47-40 F19 Denver A L 56-60 Withworth A W 79-71 1954-55 (11-12) 1954-55	IVIO7 Delivel	п	VV	30-27																l					
D10 Kansas State A L 27-30 M02 BYU H W 47-40 F19 Denver A L 54-83 D21 Regis H W 85-80 1954-55 (11-12) D11 Kansas State A L 35-37 M09 Wyoming H L 41-55 F21 Denver A L 55-60 D26 Whitworth A W 74-68 D3 Regis H W 77-71 D12 Emporia Kansas A L 25-37 M17 Idaho A W 60-45 F25 BYU A L 45-76 D13 Western State H W 40-27 M18 20th Century Fox A L 45-47 F26 BYU A L 45-76 D19 Western State H L 2 29-30 F28 BYU A L 45-76 D19 Western State H L 2 29-30 F28 BYU A L 45-76 D19 Western State H L 2 29-30 F28 BYU A L 45-76 D19 Western State H L 2 29-30 F28 BYU A L 45-76 D19 Western State H L 2 29-30 F28 BYU A L 45-76 D19 Western State H L 2 29-30 F28 BYU A L 45-76 D19 Western State H L 2 29-30 F28 BYU A L 45-76 D19 Western State H L 2 29-30 F28 BYU A L 45-76 D19 Western State H L 2 29-30 F28 BYU A L 45-76 D19 Western State H L 2 29-30 F28 BYU A L 45-76 D19 Western State H L 2 29-30 F28 BYU A L 45-76 D19 Western State H L 2 29-30 F28 BYU A L 45-76 D19 Western State H L 2 29-30 F28 BYU A L 45-76 D19 Western State H L 2 29-30 F28 BYU A L 45-76 D19 Western State H L 2 29-30 F28 BYU A L 45-76 D19 Western State H L 2 29-30 F28 BYU A L 45-76 D19 Western State H L 2 29-30 F28 BYU A L 45-76 D19 Western State H L 2 29-30 F28 BYU A L 45-76 D19 Western State H L 2 29-79 BY 49-70 F28 D10 Western State H L 2 29-79 D06 Denver Nuggets H L 40-50 D02 Northern Colorado A L 4-49 D10 Denver H W 31-30 D07 Denver Nuggets H L 40-50 D02 Northern Colorado A L 48-66 D10 BYU A L 43-68 D08 Wichita State A L 59-81 D10 Wichita State A L 59-81 D11 Wishorth A L 54-58 D30 Wichita State A L 59-81 D12 Wichita State A L 59-81 D13 Wichita State A L 59-85 D14 Wishorth A L 43-68 D15 Wishorth A L 54-58 D16 Western State H L 41-46 D17 Wishorth A L 49-79 D18 Western State H L 4 49-79 D19 Western State H L 4 49-79 D10 Western State H L 4 49-79 D10 Western State H L 4 49-79 D10 Western State	1941-42 (3-16)									1						•				14110	idano otato i i i	NOAA	_	01	02
D11 Kansas State A L 35-37 M09 Wyoming H L 41-55 F21 Denver A L 55-60 D26 Whitworth A W 74-68 D3 Regis H W 77-71 D12 Emporia Kansas A L 25-37 M17 Idaho A W 60-45 F25 BYU A L 49-79 D27 Whitworth A L 69-71 D04 Northern Colorado A W 58-54 D18 Western State H W 40-27 M18 20th Century Fox A L 45-47 F26 BYU A L 45-67 D19 Western State H L 29-30 D20 Colorado Mines A W 37-48 D11 Colorado A W 58-64 D19 Western Colorado A L 37-44 D12 Colorado Mines A W 31-30 Northern Colorado A W 58-64 D19 Denver H W 31-30 N30 Lowny Field A L 43-56 D19 Denver H W 31-30 N30 Lowny Field A L 40-50 D19 Denver H W 31-30 N30 Lowny Field A L 40-50 D19 Denver H W 31-30 N30 Lowny Field A L 40-50 D19 Denver H W 31-30 N30 Lowny Field A L 40-50 D19 Denver H W 31-30 N30 Lowny Field A L 40-50 D19 Denver H W 31-30 N30 Lowny Field A L 40-50 D19 Denver H W 31-30 N30 Lowny Field A L 40-50 D19 Denver H W 31-30 N30 Lowny Field A L 40-50 D19 Denver H W 31-30 N30 Lowny Field A L 40-50 D19 Denver H W 31-30 N30 Lowny Field A L 40-50 D19 Denver H W 31-30 N30 Lowny Field A L 40-50 D19 Denver H W 31-30 N30 Lowny Field A L 40-50 D19 Denver H W 31-30 N30 Lowny Field A L 40-50 D19 Denver H W 31-30 N30 Lowny Field A L 40-50 D19 Denver H W 31-30 N30 Lowny Field A L 40-50 D19 Denver H W 31-30 N30 Lowny Field A L 40-50 D19 Denver H W 31-30 N30 Lowny Field A L 40-50 D19 Denver H W 46-33 D30 Northern Colorado A L 48-56 J18 Utah A L 54-58 D30 Wichita State A L 59-81 D19 Denver H W 31-30 N30 Lowny Field A L 40-50 D19 Denver H W 31-30 Northern Colorado A L 44-49 J25 Utah H W 55-43 J08 Montana A W 75-71 D10 Northern Colorado A L 44-49 J25 Utah H W 55-43 J08 Montana A W 75-71 D10 Northern Colorado A L 45-69 D10 Northern Colorado A L 44-49 J25 Utah H W 55-43 J08 Montana A W 75-75	` ,	Α	L	27-30																195	4-55 (11-12)				
D12 Emporia Kansas A L 25-37 M17 Idaho A W 60-45 F25 BYU A L 49-79 D27 Whitworth A L 69-71 D04 Northern Colorado A W 58-54 D18 Western State H W 40-27 M18 20th Century Fox A L 45-47 F26 BYU A L 45-67 D19 Western State H L 29-30 F28 D19 Western State H L 29-30 F29 D19 Western State H L 29-30 F28 D19 Western State H L 29-30 F29 D19 Western State H L										1						=				l	, ,	Н	W	77-	-71
D18 Western State H W 40-27 D19 Western State H L 29-30 H 20th Century Fox A L 45-47 F26 BYU A L 46-62 D19 Western State H L 29-30 D19 D19 Western State H L 29-30 D19					1															l .	•				
Display Disp	· ·						Α	L		F26	BYU				D29	Lewis & Clark	Α			D11	Colorado	Α	L	47-	-66
Solution Display Dis	D19 Western State	Н								F28	Utah				D31	Portland	Α	L	66-68	D17	Arizona	Α	W	67-	-62
Denver H W 31-30 N30 Lowny Field A L 43-51 1949-50 (7-23) 17 Colorado H L 28-79 D06 Denver Nuggets H U 46-35 D02 Northern Colorado A L 48-56 Utah 18 YU A L 29-53 D07 Denver Nuggets H W 46-35 D03 Northern Colorado A L 48-66 Utah 19 Northern Colorado H W 48-42 Utah 10 Northern Colorado H W 48-42 Utah 11 Northern Colorado H W 48-42 Utah 12 Northern Colorado H W W 55-68 Utah 13 Northern Colorado H W W 48-42 Utah 14 Northern Colorado H W W 55-85 Utah 15 Northern Colorado H W W 55-85 Utah 16 Northern Colorado H W W 55-85 Utah 17 Northern Colorado H W W 55-85 Utah 18 Northern Co					I	` '				M04	Utah State	Н	W	63-62						l					
J17 Colorado H L 28-79 D06 Denver Nuggets H L 40-50 D02 Northern Colorado A L 48-56 J18 Utah A L 54-58 D30 Wichita State A L 59-81 J23 Utah A L 29-53 D07 Denver Nuggets H W 46-33 D03 Northern Colorado H W 48-42 J19 BYU A L 43-68 J06 Utah State A L 68-85 J24 BYU A L 27-52 D16 Washington State H L 31-57 D08 Wyoming A L 44-49 J25 Utah H W 55-43 J08 Montana A W 75-58					1	•				40-	0.50 (7.55)										-				
J23 Utah A L 29-53 D07 Denver Nuggets H W 46-33 D03 Northern Colorado H W 48-42 J19 BYU A L 43-68 J06 Utah State A L 65-85 J24 BYU A L 27-52 D16 Washington State H L 31-57 D08 Wyoming A L 44-49 J25 Utah H W 55-43 J08 Montana A W 75-58						•					` '														
J24 BYU A L 27-52 D16 Washington State H L 31-57 D08 Wyoming A L 44-49 J25 Utah H W 55-43 J08 Montana A W 75-58																									
The state of the s						-					•														
	oo i olan slate	A	-	J 4-4 1	520	Ivovaua	٨		JZ*4Z	509	riogio	А		04-42	120	iviUlitalia	п	-	J1-04	014	INGAN INIGVICA	П	VV	01-	JJ

													Tidiis busicibuli 2003 10
													Year-by-Year Results
J15 Denver	H	l W	65-57	J17 BYU	Α	L	80-90	F11	Denver	Н	W	52-45	F01 Montana State A W 77-65 F25 Utah State H W 80-75
J21 BYU	H	l L	68-74	J18 Utah State	Α	W	84-62	F17	Utah State	Α	W	64-60	F07 Wyoming A W 66-56 M03 Air Force A W 62-60
J22 Utah	H		69-70	J25 New Mexico			48-41		BYU		W	65-58	F08 Wyoming A W 73-68
J27 Denver		\ L		F01 Wyoming		L	61-67		Wyoming		W	61-38	F15 Utah State H L 84-85 1967-68 (11-13)
J28 Northern Col F05 Wyoming		l W l W		F07 Utah F08 Montana		W	62-44 75-59		Montana Utah		W	67-49 50-49	F22 Air Force A W 69-66 D01 Weber State H L 61-71 F28 Denver H W 57-50 D02 Montana State H W 68-64
F11 Utah State	H		66-72	F15 Denver		W	58-53		Utah	А	L	51-55	F29 Idaho State H W 101-74 D05 Sacramento State H W 82-66
F12 Montana		. L		F21 Utah State		W	74-56		St. Louis	N-NIT		53-59	M06 Regis A W 68-56 D08 Idaho State H L 89-100
F19 New Mexico	A		65-70	F22 BYU	Н		74-49						D09 Loyola Marymount A L 69-93
F25 BYU	P	\ L	75-94	M01 Wyoming	Α	L	62-70	196	1-62 (18-9)				1964-65 (16-8) D15 USC A L 53-70
F26 Utah	F	\ L	51-66	M06 Montana	Α	L	44-51	D01	Wichita State	Α	L	36-64	D04 Air Force N W 68-66 D16 Missouri H W 64-52
M05 Wyoming	F	\ L	46-69	M08 Utah	Α	L	79-105		Tulsa		W	85-78	D05 Denver A W 79-65 D21 San Francisco A L 65-81
1055 56 (12 1	2)			1958-59 (8-14)				D09	Regis		W	78-56	D11 UTEP H L 50-63 D29 Seattle A L 69-75
1955-56 (12-1 D02 Northern Col		\ W	67-50	D05 Idaho	ш	L	58-59	D15 D16	USC UCLA	A	L W	52-67 69-68	D12 Chapman
D03 Northern Col		l W		D06 Idaho		W	74-67	D21	Oklahoma State		L	44-60	D17 Duquesne A L 56-75 J08 West Texas State A W 99-88
D09 Idaho State		\ L		D13 Regis		L	55-58	D23	Oklahoma		W	52-47	D19 St. Bonaventure A W 86-81 J10 Denver H L 59-65
D10 Idaho State	A	\ L	58-59	D17 Air Force	Н	W	67-57	D28	Long Beach State	Α	W	85-82	D22 Detroit
D16 Regis	H	l W	87-72	D19 Iowa State	Α	L	55-79	D29	Chapman	Α	W	62-49	D29 Fresno State H W 84-66 J20 Utah State H W 80-74
D19 Iowa State	H		60-72	D20 Drake		L	66-78		San Diego State		W	71-57	D30 Fresno State H W 76-56 J22 Weber State A L 73-88
D22 Colorado		l W		D30 Regis		L	53-55	J05	New Mexico		W	67-41	J08 Denver H W 74-70 J26 Wyoming H L 68-84
D27 Oregon	F		56-86 57.75	J03 Montana State	Н	L	73-78	J06	Denver Utob State		W	70-52	J15 Idaho State A W 64-57 J30 Denver A W 71-70
D28 Oregon D30 Idaho	F F	\ L	57-75 62-72	J09 Denver J16 BYU	Н	L W	67-88 72-62	J12 J13	Utah State BYU	A	W	59-69 75-69	J16 Utah State A W 89-78 F03 West Texas State H W 90-72 J22 Regis H W 69-44 F10 Wyoming A L 67-74
D30 Idaho		\ W		J17 Utah State	Н		77-88	J20	New Mexico		W	74-58	J23 Wyoming A L 68-77 F17 Utah State A L 75-96
J06 New Mexico		l W		J24 New Mexico	Α		67-56	J26	Wyoming		W	56-50	J30 USC H L 65-80\ F24 Air Force A W 75-64
J07 Denver		l L	57-73	J31 Wyoming		W	78-60	J27	Air Force	Α		57-58	F06 Wyoming H W 82-77 M01 Air Force H W 83-62
J13 BYU	A	\ L	49-61	F05 Utah	Α	L	48-68	F02	Montana	Н	W	58-36	F13 Denver A L 60-65 M02 UTEP A L 67-79
J14 Utah State	P	\ L	58-79	F07 Montana	Α	L	43-49	F03	Utah	Н	W	74-59	F20 Utah State H W 89-74
J28 Wyoming	F			F13 New Mexico		W	74-55	F10	Denver		W	77-67	F26 Air Force H W 72-62 1968-1969 (17-7)
F03 Utah	F			F14 Denver		W	60-52	F16	BYU	Н	W	73-65	F27 Montana State H W 91-71 N30 New Mexico State A L 89-95
F04 Montana	۱			F20 Utah State		L	74-81	F17	Utah State	Н	L	70-77	M05 Regis A W 82-49 D01 Denver N W 71-66
F11 Wyoming F17 BYU	<i>F</i>	\ W I W		F21 BYU F28 Wyoming	A	W	63-88 80-74	F19 F24	Regis Wyoming	A	W	62-58 58-54	M06 Air Force
F18 Utah State	F		80-84	F28 Wyoming M06 Montana	Н	L	66-70		Utah	A	L	68-86	D14 SW Louisiana H W 78-68
F24 New Mexico		. L		M07 Utah		w	61-68		Montana		L	63-71	1965-66 (14-8) D18 Loyola Marymount H W 76-57
F25 Denver		\ L	65-68						Holy Cross	N-NIT		71-72	D03 Denver A W 62-61 D21 Santa Barbara H W 76-55
M01 Utah	F	\ L	60-91	1959-60 (13-10)									D04 Wyoming N W 75-69 D27 Rutgers N W 67-66
M03 Montana	F	\ L	62-63	D04 Colorado	Н	L	55-66		2-63 (18-5)				D10 Long Beach State H W 93-84 D28 Utah A W 70-58
4050 57 (0.40	٠,			D05 Regis		W	86-53		Washington State		W	77-47	D11 Arizona State H W 84-63 J04 Utah State A L 73-83
1956-57 (9-16	,		00.77	D12 Regis	Н	L	56-61		Washington	Α	L	59-64	D18 Montana State A W 82-68 J11 UTEP H W 64-63
N30 Northern Col		∖ W I W		D16 Idaho D17 Idaho		W	62-46		UCLA (OT) Arizona		W	66-65	D20 Seattle A L 78-83 J16 Air Force H W 83-65 D23 Idaho State H W 95-72 J25 Wyoming A W 78-68
D01 Northern Col D08 Colorado		ı vv IL	53-65	D17 Idano D19 Oregon	Α Δ	L L	62-66 66-72		Pepperdine	A	W	75-65 69-67	D23 Idaho State H W 95-72 J25 Wyoming A W 78-68 D27 Boston College N L 64-86 J31 Wyoming H L 74-76
D10 Colorado		\ L		D28 Idaho State		Ĺ	51-58		New Mexico	A	L	46-56	D28 Villanova N L 57-68 F05 Denver A W 84-67
D15 Regis			65-77	D29 Gonzaga		L	55-57		UTEP		W	64-62	J08 Denver A L 65-82 F08 West Texas State H W 55-53
D18 Arizona State	. A	\ L	66-97	J02 Arizona	Н	W	103-64	D26	USC	N	W	72-54	J15 Utah State A W 72-63 F15 Denver H W 79-62
D19 Arizona	P	\ L	63-73	J08 Denver	Н	W	88-70	D27	Northwestern	N	W	75-50	J22 Wyoming A L 55-70 F17 Utah State H W 70-60
D20 UTEP	F			J09 New Mexico	Н		88-67		UCLA	Α		64-68	J24 New Mexico State H W 109-70 F22 Loyola-Chicago A L 64-75
D28 Idaho		W.		J15 BYU			53-51	J04	Wyoming		W	91-70	J28 Montana State H W 91-62 F28 UTEP A L 58-78
D29 Idaho J05 New Mexico		L		J16 Utah State J23 New Mexico		L W	65-73 77-63	J05	Denver		W	76-65	F04 Texas Western
J05 New Mexico J11 BYU		l IL		J23 New Mexico J30 Wyoming		W	69-50	J12 J19	Wyoming Utah State	A	W	75-69 68-75	F05 Denver H W 67-65 M08 Dayton N-NCAA W 52-50 F12 Wyoming H W 75-68 M14 Colorado N-NCAA W 64-56
J12 Utah State		. L		F05 Utah	н	L	76-86	J26	Utah		W	72-54	F19 Seattle H W 93-83 M14 Drake N-NCAA L 77-84
J18 Denver		\ W		F06 Montana		W	78-58	F01	Montana State			100-83	F25 Utah State H W 74-64
J19 Air Force		\ L	62-70	F13 Denver	Α	L	62-66	F08	Air Force		W	59-41	F26 UTEP A L 55-72 1969-70 (14-9)
J26 Wyoming		l W		F19 Utah State		W	68-60	F09	Denver		W	79-57	M05 Air Force A W 79-72 D04 Montana H W 100-77
J31 Utah		\ L	60-86	F20 BYU			65-53	F15	Regis		W	81-56	M07 Houston N-NCAA L 76-82 D05 North Texas State H W 82-60
F02 Montana		L		F27 Wyoming		W	64-63	F16	Regis		W	63-50	D13 Denver H W 68-54
F09 Wyoming		L	56-65 66-81	M03 Montana			71-55		Air Force		W	85-51 67-60	1966-67 (13-10) D17 Missouri
F15 BYU F16 Utah State		\ L	66-81 67-65	M05 Utah	А	L	83-87		Utah State Oklahoma City N		W	67-60 67-70	D01 Montana State H W 90-73 D22 San Jose State H W 91-65 D02 Idaho H W 96-71 D29 Pacific A L 74-84
F22 Denver		l L		1960-61 (17-9)				IVIUS	omanoma oily IV	NOAA	L	01-10	D09 New Mexico State H W 63-55 J03 Air Force A W 71-62
F23 New Mexico		 I W		D02 Idaho State	Н	W	71-63	196	3-64 (16-9)				D10 Tulsa
M01 Utah		l L		D03 Idaho State		W	70-47		New Mexico	Н	L	53-55	D16 DePauw H W 89-60 J10 New Mexico H W 79-62
M02 Montana	H	l W	66-59	D09 Air Force	Н	W	63-46	D07	Arizona	Н	W	57-45	D22 UCLA A L 74-84 J15 Wyoming H L 87-88
/				D10 Regis		L	57-68	D14	Oklahoma State		W	58-49	D23 Loyola Marymount A L 73-82 J17 Wyoming A L 77-79
1957-58 (14-1	,			D16 Regis		W	77-62	D21	Washington State		W	96-60	D29 New York N W 55-53 J22 Utah State H W 80-66
DO2 Colorado		\ W		D19 Oklahoma	A	L	50-56	D23	Washington		W	82-52	D30 New Mexico A L 49-64 J24 Denver A W 82-80
D07 Regis		l W		D21 Kansas State		L W	56-63 71-65	D26 D27	lowa Oragon State		W	61-56 51-53	J07 West Texas State A W 90-72 J29 Arizona A L 69-75 J11 Denver H W 56-52 J31 Arizona State A L 72-74
D13 Air Force D14 Air Force		ł W		D27 Xavier (Ohio) D28 Detroit		VV L	71-65 64-77	D27	Oregon State Oregon	A A	L	51-53 59-65	J11 Denver H W 56-52 J31 Arizona State A L 72-74 J14 Wyoming A L 72-75 F05 BYU H W 94-71
D14 All Force D17 Washington		\ W		D29 Toledo	A		69-86	J03	North Dakota		W	73-44	J20 Idaho State A W 70-58 F07 Utah H W 89-77
D19 Idaho		\ L		J07 Denver		W	72-59	J04	Denver		W	74-55	J21 Utah State A L 70-83 F12 New Mexico A W 64-57
D20 Idaho		\ L		J13 BYU	Н	W	73-49	J10	Arizona	Α		55-57	J27 ir Force H W 81-62 F14 UTEP A L 61-80
D21 Montana Sta		W		J14 Utah State	Н	W	81-44	J11	Arizona State	Α		62-76	J30 Utah H W 82-73 F19 Utah A W 83-69
D27 Oregon		ł L		J21 New Mexico		W	60-53	J17	Regis		W	93-61	F02 Utah A L 68-78 F21 BYU A L 84-96
D28 Regis		\ L		J28 Wyoming		W	73-55		Air Force	Н	L	46-48	F04 Montana State A L 69-70 F26 Arizona State H W 79-72
J04 Montana Sta		L		F02 Utah		L	58-69	J24	Utah State		L	70-85	F11 Wyoming H W 69-57 F28 Arizona H W 94-80
J10 Denver J11 New Mexico		l W	62-56 77-58	F04 Montana F10 New Mexico		L	60-70 90-61	J25	Utah Montana State		L	68-78 59-47	F18 Denver A L 67-74 F20 Seattle H L 64-72
arr new wext(c)			11-30	1 TO INCW INICAICO	11	VV	90°01	JOI	wivinalla state	А	VV	00-41	F20 Seattle H L 64-72

Voor hy	loar Da	culto																	
Year-by-Y	tai nt		ш	L 87-	on 1	E97	Arizona Stata	ш	۱۸/	06.76	LEO2 Whoming	ш	۱۸/	45.40	116	Air Force (OT)	٨	۱۸/	F7 40
1970-71 (15-10)	II W 67.50	M03 Arizona State	Н	L 8/-	-89	F27 F28	Arizona State Arizona	Н	W	96-76 72-78	F02 Wyoming F08 San Diego State	H A	VV L	45-42 83-90	J16 J22	Air Force (OT) Hawaii	H	W	57-49 53-56
D01 Denver	H W 67-59	1973-74 (12-14)				M05			W	85-81	F15 UTEP		W	61-60	J23	San Diego State	Н	L	50-57
D03 Cal State Fullerton	H W 98-74	D01 Denver	н	L 64-	.71	M08			L	77-88	F17 New Mexico		L	69-77	J29	New Mexico		L	58-67
D05 Air Force D10 Rice	A W 79-63	D08 Weber State	Н			IVIOO	Otan	^	_	11-00	F22 Utah		L	63-72	J30	UTEP	A	L	52-56
	H W 73-57	D11 Air Force	Н.			197	6-77 (13-12)				F24 BYU		L	61-66	F05	Utah	A	L	57-67
D12 West Texas State	H W 117-93	D13 Fresno State		L 55-		N27	Denver	٨	W	77-68	M03 Wyoming	A	L	65-70	F06	BYU	A	L	54-60
D18 Oklahoma City	A W 86-64	D15 Stanford	A			N29	Utah State	Α		57-58	M06 UNLV	Α		89-91	F11	UTEP		Ĺ	30-49
D19 Nebraska	A L 65-69	D17 Utah State		L 43		D09	Pacific		W	74-43	I WIOO CIVEV	^	_	03-31	F13	New Mexico	Н	L	62-64
D22 Denver	A W 63-58	D21 Rice	A			D09	Air Force		W	66-63	1979-80 (10-17)				F19	Air Force		L	57-60
D29 North Texas State	A W 74-68	D22 TCU	Α	L 65-		D17	UC San Diego			101-58	N31 Purdue	Н		55-65	F20	Idaho State	Н	W	68-62
D30 West Texas State	A L 63-80	D29 Ball State	Н		- 1	D17	Denver		W	88-71	D02 Indiana State	А		65-72	F27	Wyoming		L	57-63
J02 CS-Los Angeles	H L 75-77	J03 Arizona State		W 74-		D10	Fresno State			51-64	D03 Iowa			66-113					62-68
J07 Arizona	H W 90-65	J05 Arizona		W 85-		D21	Boise State	A		52-60	D05 IOWa D06 Denver	Н		69-61		San Diego State Hawaii	A	L L	58-78
J09 Arizona State	H L 77-80	J09 Utah State		W 63-		D23	Stanford			76-83	D08 Texas Tech	Н		73-66	IVIOO	nawaii	А	L	30-70
J15 BYU	A L 73-75	J15 Denver		W 71-		J08	Portland State	Н	W	87-66	D11 U.S. International	Н		84-77	108	2-83 (11-17)			
J16 Utah	A L 78-80	J19 Wyoming		W 57-		J14	BYU State		W	49-41	D12 Northern Colorado	Н		89-67		Northern Colorado	ш	W	71-49
J23 Wyoming	H W 75-51	J25 UTEP		VV 57-		J14 J15	Utah (OT)	A		64-67	D21 Colorado		L	82-96		Oral Roberts		W	61-46
J29 UTEP	H L 68-69			L 32-		J22	. ,			64-74	D21 Colorado D22 UCLA	A		63-86	D02			L	53-61
J30 New Mexico	H W 79-71						Wyoming (OT)	Н											
F06 Wyoming	A W 88-78	J31 BYU		W 69-		J28	Arizona State		W	79-69	D28 Cal State-Northridge	Н		90-68	D08		Н	L	55-57
F12 Arizona State	A L 85-103	F01 Utah		L 68-		J29	Arizona	Н		72-77	J03 San Diego State	A		71-86	D18			W	67-49
F13 Arizona	A W 74-71	F08 Arizona	A	L 67-		F03	New Mexico	A		64-73	J05 Hawaii (OT)		L	78-80	D20	, ,	Α	L	61-63
F19 Utah	H W 101-86	F09 Arizona State		L 63-		F05	UTEP		W	51-45	J10 UTEP (OT)	Н		66-67	D22			L	65-72
F20 BYU	H L 92-98	F11 Wisconsin-Milwaukee		W 98-		F10	Utah	Н	L	68-69	J12 New Mexico	Н		82-68	D29	Eastern Montana		W	54-52
F25 New Mexico	A W 68-67	F16 Wyoming	Н			F12	BYU		W	78-67	J18 Utah		W	83-79	D30	Northern Arizona		L	57-60
F27 UTEP	A L 74-77	F22 New Mexico	Н	L 65-		F19	Wyoming	Α	L	63-65	J19 BYU	Α		82-104	J03	Wisconsin-Stevens F		L	56-67
		F23 UTEP	Н	L 46-		F21	Utah State	Н	W	75-67	J28 UNLV	Н	L	62-66	J08	Air Force	Н	W	56-52
1971-72 (15-)		F28 Utah	Α	L 82-	-83	F24	Arizona	Α	L	86-91	J31 Hawaii	Н	W	72-64	J10	Wichita State	Α	L	48-72
D01 Denver	H W 86-61	M02 BYU	Α	L 69-	-70	F26	Arizona State	Α	L	68-86	F02 San Diego State	Н	W	68-66	J13	New Mexico	Α	L	58-68
D03 Cal State Fullerton	H W 96-67					M04	UTEP	Н	W	82-57	F07 New Mexico (OT)	Α	L	79-80	J15	UTEP	Α	L	45-61
D11 Air Force	H W 109-75	1974-75 (14-12)				M05	New Mexico	Н	W	78-64	F09 UTEP	Α	L	66-79	J20	BYU	Н	L	63-77
D17 Michigan State	A L 63-67	N29 Indiana-St. Evans	Н	W 98-	-67						F14 UNLV	Α	L	80-81	J24	Utah	Н	L	58-79
D18 Penn State	A W 70-63	N30 Montana	Н	L 48-	-54	197	7-78 (18-9)				F16 Air Force	Н	L	59-67	J27	San Diego State	Α	L	45-59
D21 TCU	H W 109-78	D03 Cal State Northridge	Н	W 93-	-67		Portland State	Α	W	97-93	F21 BYU	Н	L	86-111	J31	Hawaii	Α	L	57-60
D22 Kent State	H W 83-70	D06 Chapman	Н			N28	Utah State	Α		66-83	F23 Utah	Н	Ĺ	84-98	F03	Air Force		W	48-47
D30 Utah State	H W 81-68	D07 Denver	Α			D01	Boise State		w	90-79	M01 Wyoming	Α	-	51-49	F05	Wyoming		W	50-48
		D13 Utah State		L 70-		D10	Air Force		W	72-55	M03 Wyoming (OT)		L	64-67	F10	UTEP	Н	L	45-46
J07 New Mexico	H W 93-65	D16 Weber State		L 58-		D16	Eastern Washington		W	73-61	Wido Wydrinig (O1)	"	_	04 07	F12	New Mexico		W	85-70
JOS UTEP	H W 63-62	D20 SW Texas		W 97-		D17	West Texas State			101-70	1980-81 (3-24)				F17	BYU	Α	L	58-69
J14 Arizona	A L 74-78										` '	۸		E0 70					
J15 Arizona State	A L 71-99	D28 Boise State	Н			D20	Stanford	A		73-86	J29 Purdue	A		59-72	F19	Utah	Α	L	49-57
J18 Denver	A W 47-45	J04 Denver		W 90-		D23	Pacific (OT)	Α		86-90	D01 Northwestern	Α		75-78	F24	Hawaii	Н	W	68-45
J22 Wyoming	A W 68-66	J10 UTEP	Α			D27	Oregon		W	61-50	D05 Oklahoma City	Α		47-45	F28	San Diego State		W	70-55
J27 BYU	H L 68-75	J11 New Mexico	Α	L 70-	-85	D28	Washington State	Α	W	47-46	D06 Wichita State	Α	L	34-53	M03	SIU-Edwardsvile	Н	W	69-55
J29 Utah	H W 91-73						-												
EOE 144 :		J16 Utah State		L 71-		D29	Oregon State (OT)		W	49-44	D08 Oklahoma State	Н		64-79		Wyoming N-1	WAC	L	39-49
F05 Wyoming	H W 80-70	J18 Wyoming	Н	W 78-	-60	J04	Oregon State (OT) DePauw		W W	49-44 90-60	D08 Oklahoma State D10 Idaho State	H A	L L	64-79 73-78	M05		WAC	L	39-49
F10 UTEP			Н		-60		Oregon State (OT)	Н		49-44	D08 Oklahoma State	Н	L L	64-79	M05	Wyoming N-1 3-84 (16-14)	WAC	L	39-49
F10 UTEP	H W 80-70	J18 Wyoming	Н	W 78-	-60 -80	J04 J12 J14	Oregon State (OT) DePauw Utah BYU	H H	W	49-44 90-60	D08 Oklahoma State D10 Idaho State D13 Northern Colorado D20 Colorado	H A	L L W	64-79 73-78	M05			L W	39-49 83-67
F10 UTEP F12 New Mexico	H W 80-70 A L 70-77	J18 Wyoming J24 Arizona State	H H H	W 78- W 91-	-60 -80 -85	J04 J12 J14	Oregon State (OT) DePauw Utah	Н Н Н	W	49-44 90-60 72-64	D08 Oklahoma State D10 Idaho State D13 Northern Colorado	H A H	L L W L	64-79 73-78 68-60	M05 198 N25	3-84 (16-14)	Н		83-67
F10 UTEP F12 New Mexico	H W 80-70 A L 70-77 A L 75-77 H L 80-88	J18 Wyoming J24 Arizona State J25 Arizona	H H H	W 78- W 91- L 82-	-60 -80 -85 -88	J04 J12 J14	Oregon State (OT) DePauw Utah BYU	Н Н Н	W W W	49-44 90-60 72-64 76-66	D08 Oklahoma State D10 Idaho State D13 Northern Colorado D20 Colorado	H A H H	L L W L	64-79 73-78 68-60 69-91	M05 198 N25	33-84 (16-14) Doane Loyola Marymount	Н	W	83-67
F10 UTEP F12 New Mexico F18 Arizona State F19 Arizona	H W 80-70 A L 70-77 A L 75-77 H L 80-88 H W 87-67	J18 Wyoming J24 Arizona State J25 Arizona F07 BYU	H H A A	W 78- W 91- L 82- L 75-	-60 -80 -85 -88 -71	J04 J12 J14 J21	Oregon State (OT) DePauw Utah BYU Wyoming	H H H	W W W W	49-44 90-60 72-64 76-66 79-63	D08 Oklahoma State D10 Idaho State D13 Northern Colorado D20 Colorado D22 Nebraska	H A H H	L W L L	64-79 73-78 68-60 69-91 48-54	M05 198 N25 N26	33-84 (16-14) Doane Loyola Marymount	Н Н	W L	83-67 71-73
F10 UTEP F12 New Mexico F18 Arizona State F19 Arizona F25 Utah	H W 80-70 A L 70-77 A L 75-77 H L 80-88 H W 87-67 A W 68-66	J18 Wyoming J24 Arizona State J25 Arizona F07 BYU F08 Utah	H H A A	W 78- W 91- L 82- L 75- L 63-	-60 -80 -85 -88 -71 -53	J04 J12 J14 J21 J27	Oregon State (OT) DePauw Utah BYU Wyoming Arizona	H H A A	W W W W	49-44 90-60 72-64 76-66 79-63 63-75	D08 Oklahoma State D10 Idaho State D13 Northern Colorado D20 Colorado D22 Nebraska J02 Hawaii	H A H A A	L W L L	64-79 73-78 68-60 69-91 48-54 63-76	M05 198 N25 N26 N29	3-84 (16-14) Doane Loyola Marymount Wichita State	H H H	W L L	83-67 71-73 54-64
F10 UTEP F12 New Mexico F18 Arizona State F19 Arizona F25 Utah F26 BYU	H W 80-70 A L 70-77 A L 75-77 H L 80-88 H W 87-67 A W 68-66 A L 85-105	J18 Wyoming J24 Arizona State J25 Arizona F07 BYU F08 Utah F14 New Mexico	H H A A	W 78- W 91- L 82- L 75- L 63- W 58- L 57-	-60 -80 -85 -88 -71 -53	J04 J12 J14 J21 J27 J28	Oregon State (OT) DePauw Utah BYU Wyoming Arizona Arizona State	H H A A	W W W L L	49-44 90-60 72-64 76-66 79-63 63-75 67-89	D08 Oklahoma State D10 Idaho State D13 Northern Colorado D20 Colorado D22 Nebraska J02 Hawaii J05 San Diego State	H H H A A	L W L L L	64-79 73-78 68-60 69-91 48-54 63-76 66-78	M05 198 N25 N26 N29 D01	i3-84 (16-14) Doane Loyola Marymount Wichita State Northern Colorado Colorado	H H H	W L L	83-67 71-73 54-64 78-62
F10 UTEP F12 New Mexico F18 Arizona State F19 Arizona F25 Utah F26 BYU	H W 80-70 A L 70-77 A L 75-77 H L 80-88 H W 87-67 A W 68-66	J18 Wyoming J24 Arizona State J25 Arizona F07 BYU F08 Utah F14 New Mexico F15 UTEP F17 Air Force (OT)	H H A A H	W 78- W 91- L 82- L 75- L 63- W 58- L 57- W 72-	-60 -80 -85 -88 -71 -53 -60	J04 J12 J14 J21 J27 J28 F02	Oregon State (OT) DePauw Utah BYU Wyoming Arizona Arizona State UTEP	H H A A H	W W W L L	49-44 90-60 72-64 76-66 79-63 63-75 67-89 56-49	D08 Oklahoma State D10 Idaho State D13 Northern Colorado D20 Colorado D22 Nebraska J02 Hawaii J05 San Diego State J09 New Mexico J10 UTEP	H H H A A H H	L W L L L	64-79 73-78 68-60 69-91 48-54 63-76 66-78 75-80 46-75	M05 198 N25 N26 N29 D01 D07	i3-84 (16-14) Doane Loyola Marymount Wichita State Northern Colorado Colorado	H H H A	W L L W L	83-67 71-73 54-64 78-62 58-69
F10 UTEP F12 New Mexico F18 Arizona State F19 Arizona F25 Utah F26 BYU F28 Utah State	H W 80-70 A L 70-77 A L 75-77 H L 80-88 H W 87-67 A W 68-66 A L 85-105	J18 Wyoming J24 Arizona State J25 Arizona F07 BYU F08 Utah F14 New Mexico F15 UTEP F17 Air Force (OT) F22 Wyoming	H H A A H H A	W 78- W 91- L 82- L 75- L 63- W 58- L 57- W 72- L 61-	-60 -80 -85 -88 -71 -53 -60 -71	J04 J12 J14 J21 J27 J28 F02 F04 F10	Oregon State (OT) DePauw Utah BYU Wyoming Arizona Arizona State UTEP New Mexico BYU	H H A A H H	W W W L L L	49-44 90-60 72-64 76-66 79-63 63-75 67-89 56-49 82-91 81-98	D08 Oklahoma State D10 Idaho State D13 Northern Colorado D20 Colorado D22 Nebraska J02 Hawaii J05 San Diego State J09 New Mexico J10 UTEP J12 UNLV	H H H A A H H	L W L L L L	64-79 73-78 68-60 69-91 48-54 63-76 66-78 75-80 46-75 68-76	M05 198 N25 N26 N29 D01 D07 D10 D19	Doane Loyola Marymount Wichita State Northern Colorado Colorado Northern Arizona Eastern Washington	H H H A H	W L W L W	83-67 71-73 54-64 78-62 58-69 51-50 68-57
F10 UTEP F12 New Mexico F18 Arizona State F19 Arizona F25 Utah F26 BYU F28 Utah State 1972-73 (13-15)	H W 80-70 A L 70-77 A L 75-77 H L 80-88 H W 87-67 A W 68-66 A L 85-105 A L 84-93	J18 Wyoming J24 Arizona State J25 Arizona F07 BYU F08 Utah F14 New Mexico F15 UTEP F17 Air Force (OT) F22 Wyoming F28 Arizona	H H A A H H A A	W 78- W 91- L 82- L 75- L 63- W 58- L 57- W 72- L 61- L 97-1	-60 -80 -85 -88 -71 -53 -60 -71 -65 07	J04 J12 J14 J21 J27 J28 F02 F04 F10	Oregon State (OT) DePauw Utah BYU Wyoming Arizona Arizona State UTEP New Mexico BYU Utah	H H A A H H A	W W W L L L L L	49-44 90-60 72-64 76-66 79-63 63-75 67-89 56-49 82-91 81-98 67-76	D08 Oklahoma State D10 Idaho State D13 Northern Colorado D20 Colorado D22 Nebraska J02 Hawaii J05 San Diego State J09 New Mexico J10 UTEP J12 UNLV J17 Wyoming	H H H A A H H H	L W L L L L	64-79 73-78 68-60 69-91 48-54 63-76 66-78 75-80 46-75 68-76 54-85	M05 198 N25 N26 N29 D01 D07 D10 D19 D22	Doane Loyola Marymount Wichita State Northern Colorado Colorado Northern Arizona Eastern Washington lowa State (OT)	H H H A H H	W L W L W U	83-67 71-73 54-64 78-62 58-69 51-50 68-57 58-59
F10 UTEP F12 New Mexico F18 Arizona State F19 Arizona F25 Utah F26 BYU F28 Utah State 1972-73 (13-15) N24 Utah State	H W 80-70 A L 70-77 H L 80-88 H W 87-67 A W 68-66 A L 85-105 A L 84-93	J18 Wyoming J24 Arizona State J25 Arizona F07 BYU F08 Utah F14 New Mexico F15 UTEP F17 Air Force (OT) F22 Wyoming F28 Arizona M01 Arizona Stae	H H A A H H A A A A A	W 78- W 91- L 82- L 75- L 63- W 58- L 57- W 72- L 61- L 97-1 L 80-1	-60 -80 -85 -88 -71 -53 -60 -71 -65 07	J04 J12 J14 J21 J27 J28 F02 F04 F10 F11 F18	Oregon State (OT) DePauw Utah BYU Wyoming Arizona Arizona State UTEP New Mexico BYU Utah Wyoming	H H A A H H A A H	W W W L L L W W	49-44 90-60 72-64 76-66 79-63 63-75 67-89 56-49 82-91 81-98 67-76 82-70	DOB Oklahoma State D10 Idaho State D13 Northern Colorado D20 Colorado D22 Nebraska J02 Hawaii J05 San Diego State J09 New Mexico J10 UTEP J12 UNLV J17 Wyoming J23 BYU	H A H A A A H H H A	L W L L L L L L	64-79 73-78 68-60 69-91 48-54 63-76 66-78 75-80 46-75 68-76 54-85 46-66	M05 198 N25 N26 N29 D01 D07 D10 D19 D22 D30	Doane Loyola Marymount Wichita State Northern Colorado Colorado Northern Arizona Eastern Washington Iowa State (OT) Texas-Arlington	H H H A H H	W L W L W L	83-67 71-73 54-64 78-62 58-69 51-50 68-57 58-59 96-68
F10 UTEP F12 New Mexico F18 Arizona State F19 Arizona F25 Utah F26 BYU F28 Utah State 1972-73 (13-15) N24 Utah State N29 Denver	H W 80-70 A L 70-77 H L 80-88 H W 87-67 A W 68-66 A L 85-105 A L 84-93 A L 54-63 A W 83-67	J18 Wyoming J24 Arizona State J25 Arizona F07 BYU F08 Utah F14 New Mexico F15 UTEP F17 Air Force (OT) F22 Wyoming F28 Arizona M01 Arizona Stae M07 Utah	H H A A H H A A A A A	W 78- W 91- L 82- L 75- L 63- W 58- L 57- W 72- L 61- L 97-1 L 80-1 W 85-	-60 -80 -85 -88 -71 -53 -60 -71 -65 07 04 -64	J04 J12 J14 J21 J27 J28 F02 F04 F10 F11 F18 F20	Oregon State (OT) DePauw Utah BYU Wyoming Arizona Arizona State UTEP New Mexico BYU Utah Wyoming Utah State	H H A A A H H A A H H	W W W L L W L W W	49-44 90-60 72-64 76-66 79-63 63-75 67-89 56-49 82-91 81-98 67-76 82-70 63-62	DOB Oklahoma State D10 Idaho State D13 Northern Colorado D20 Colorado D22 Nebraska J02 Hawaii J05 San Diego State J09 New Mexico J10 UTEP J12 UNLV J17 Wyoming J23 BYU J24 Utah	H A H A A H H H A A	L	64-79 73-78 68-60 69-91 48-54 63-76 66-78 75-80 46-75 68-76 54-85 46-66 56-86	M05 198 N25 N26 N29 D01 D07 D10 D19 D22 D30 J02	Doane Loyola Marymount Wichita State Northern Colorado Colorado Northern Arizona Eastern Washington Iowa State (OT) Texas-Arlington Wisconsin-Green Ba	H H H A H H H	W L W L W L	83-67 71-73 54-64 78-62 58-69 51-50 68-57 58-59 96-68 34-47
F10 UTEP F12 New Mexico F18 Arizona State F19 Arizona F25 Utah F26 BYU F28 Utah State 1972-73 (13-15) N24 Utah State N29 Denver D01 Cal State Fullerton	H W 80-70 A L 70-77 H L 80-88 H W 87-67 A W 68-66 A L 85-105 A L 84-93 A L 54-63 A W 83-67 H W 79-62	J18 Wyoming J24 Arizona State J25 Arizona F07 BYU F08 Utah F14 New Mexico F15 UTEP F17 Air Force (OT) F22 Wyoming F28 Arizona M01 Arizona Stae	H H A A H H A A A H	W 78- W 91- L 82- L 75- L 63- W 58- L 57- W 72- L 61- L 97-1 L 80-1 W 85-	-60 -80 -85 -88 -71 -53 -60 -71 -65 07 04 -64	J04 J12 J14 J21 J27 J28 F02 F04 F10 F11 F18 F20 F24	Oregon State (OT) DePauw Utah BYU Wyoming Arizona Arizona State UTEP New Mexico BYU Utah Wyoming Utah State Arizona Utah State Arizona State	H H A A H H A A H H H	W W W L L L W W W W	49-44 90-60 72-64 76-66 79-63 63-75 67-89 56-49 82-91 81-98 67-76 82-70 63-62 100-91	D08 Oklahoma State D10 Idaho State D13 Northern Colorado D20 Colorado D22 Nebraska J02 Hawaii J05 San Diego State J09 New Mexico J10 UTEP J12 UNLV J17 Wyoming J23 BYU J24 Utah J30 Air Force	H A H A A A H H H A A A H	L L W L L L L L L L W	64-79 73-78 68-60 69-91 48-54 63-76 66-78 75-80 46-75 68-76 54-85 46-66 56-86 53-50	M05 N25 N26 N29 D01 D07 D10 D19 D22 D30 J02 J04	Doane Loyola Marymount Wichita State Northern Colorado Colorado Northern Arizona Eastern Washington Iowa State (OT) Texas-Arlington Wisconsin-Green Ba Nebraska	H H H A H H H A A	W L W L W L	83-67 71-73 54-64 78-62 58-69 51-50 68-57 58-59 96-68 34-47 54-56
F10 UTEP F12 New Mexico F18 Arizona State F19 Arizona F25 Utah F26 BYU F28 Utah State 1972-73 (13-15) N24 Utah State N29 Denver D01 Cal State Fullerton D02 Cal Poly	H W 80-70 A L 70-77 H L 80-88 H W 87-67 A W 68-66 A L 85-105 A L 84-93 A L 54-63 A W 83-67 H W 79-62 H W 87-79	J18 Wyoming J24 Arizona State J25 Arizona F07 BYU F08 Utah F14 New Mexico F15 UTEP F17 Air Force (OT) F22 Wyoming F28 Arizona M01 Arizona Stae M07 Utah M08 BYU	H H A A H H A A A H	W 78- W 91- L 82- L 75- L 63- W 58- L 57- W 72- L 61- L 97-1 L 80-1 W 85-	-60 -80 -85 -88 -71 -53 -60 -71 -65 07 04 -64	J04 J12 J14 J21 J27 J28 F02 F04 F10 F11 F18 F20 F24 F25	Oregon State (OT) DePauw Utah BYU Wyoming Arizona State UTEP New Mexico BYU Utah Wyoming Utah Utah Utah Arizona State UTEP Utah Arizona State Arizona	H H A A A H H H H H	W W W L L L W W W W W	49-44 90-60 72-64 76-66 79-63 63-75 67-89 56-49 82-91 81-98 67-76 82-70 63-62 100-91 95-88	D08 Oklahoma State D10 Idaho State D13 Northern Colorado D20 Colorado D22 Nebraska J02 Hawaii J05 San Diego State J09 New Mexico J10 UTEP J12 UNLV J17 Wyoming J23 BYU J24 Utah J30 Air Force F05 San Diego State	H A H H A A H H H H	L	64-79 73-78 68-60 69-91 48-54 63-76 66-78 75-80 46-75 68-76 54-85 46-66 56-86 53-50 51-53	M05 198 N25 N26 N29 D01 D07 D10 D19 D22 D30 J02 J04 J07	Doane Loyola Marymount Wichita State Northern Colorado Colorado Northern Arizona Eastern Washington lowa State (OT) Texas-Arlington Wisconsin-Green Ba Nebraska Montana State	H H H H H H H H H H H H H H H H H H H	W L W L W L W	83-67 71-73 54-64 78-62 58-69 51-50 68-57 58-59 96-68 34-47 54-56 72-65
F10 UTEP F12 New Mexico F18 Arizona State F19 Arizona F25 Utah F26 BYU F28 Utah State 1972-73 (13-15) N24 Utah State N29 Denver D01 Cal State Fullerton D02 Cal Poly D12 Air Force	H W 80-70 A L 70-77 H L 80-88 H W 87-66 A L 85-105 A L 84-93 A L 54-63 A W 83-67 H W 79-62 H W 87-78	J18 Wyoming J24 Arizona State J25 Arizona F07 BYU F08 Utah F14 New Mexico F15 UTEP F17 Air Force (OT) F22 Wyoming F28 Arizona M01 Arizona Stae M07 Utah M08 BYU	H H A A H H A A A H H	W 78- W 91- L 82- L 75- L 63- W 58- L 57- W 72- L 61- L 97-1 L 80-1 W 85- W 92-	.60 .80 .85 .88 .71 .53 .60 .71 .65 .07 .04 .64 .81	J04 J12 J14 J21 J27 J28 F02 F04 F10 F11 F18 F20 F24 F25 M02	Oregon State (OT) DePauw Utah BYU Wyoming Arizona State UTEP New Mexico BYU Utah Wyoming Utah State Arizona New Mexico	H H A A H H A A H H H H A	W W W L L W W W W L	49-44 90-60 72-64 76-66 79-63 63-75 67-89 56-49 82-91 81-98 67-76 82-70 63-62 100-91 95-88 88-111	D08 Oklahoma State D10 Idaho State D13 Northern Colorado D20 Colorado D22 Nebraska J02 Hawaii J05 San Diego State J09 New Mexico J10 UTEP J12 UNLV J17 Wyoming J23 BYU J24 Utah J30 Air Force F05 San Diego State F07 Hawaii	H A H H A A H H H H H	L	64-79 73-78 68-60 69-91 48-54 63-76 66-78 75-80 46-75 68-76 54-85 46-66 53-50 51-53 64-69	M05 198 N25 N26 N29 D01 D07 D10 D19 D22 D30 J02 J04 J07 J12	Doane Loyola Marymount Wichita State Northern Colorado Colorado Northern Arizona Eastern Washington Iowa State (OT) Texas-Arlington Wisconsin-Green Ba Nebraska Montana State Air Force	H H H A H H H A A H A	W L W W L W L W W	83-67 71-73 54-64 78-62 58-69 51-50 68-57 58-59 96-68 34-47 54-56 72-65 54-46
F10 UTEP F12 New Mexico F18 Arizona State F19 Arizona F25 Utah F26 BYU F28 Utah State 1972-73 (13-15) N24 Utah State N29 Denver D01 Cal State Fullerton D02 Cal Poly D12 Air Force D15 Oregon	H W 80-70 A L 70-77 H L 80-88 H W 87-67 A W 68-66 A L 85-105 A L 84-93 A L 54-63 A W 83-67 H W 79-62 H W 87-79 A L 57-78 A L 68-73	J18 Wyoming J24 Arizona State J25 Arizona F07 BYU F08 Utah F14 New Mexico F15 UTEP F17 Air Force (OT) F22 Wyoming F28 Arizona M01 Arizona Stae M07 Utah M08 BYU 1975-76 (10-16) N29 Portland State	H H H A A A H H H H	W 78- W 91- L 82- L 75- L 63- W 58- L 57- W 72- L 61- L 97-1 L 80-1 W 85- W 92-	60 80 85 88 71 53 60 71 65 07 04 64 81	J04 J12 J14 J21 J27 J28 F02 F04 F10 F11 F18 F20 F24 F25 M02	Oregon State (OT) DePauw Utah BYU Wyoming Arizona State UTEP New Mexico BYU Utah Wyoming Utah Utah Utah Arizona State UTEP Utah Arizona State Arizona	H H A A H H A A H H H H A	W W W L L L W W W W W	49-44 90-60 72-64 76-66 79-63 63-75 67-89 56-49 82-91 81-98 67-76 82-70 63-62 100-91 95-88	DOB Oklahoma State D10 Idaho State D13 Northern Colorado D20 Colorado D22 Nebraska J02 Hawaii J05 San Diego State J09 New Mexico J10 UTEP J12 UNLV J17 Wyoming J23 BYU J24 Utah J30 Air Force F05 San Diego State F07 Hawaii F12 UTEP	H A A A H H H A A H H A A	L	64-79 73-78 68-60 69-91 48-54 63-76 66-78 75-80 46-75 68-76 54-85 46-66 53-50 51-53 64-69 53-63	M05 198 N25 N26 N29 D01 D07 D10 D19 D22 D30 J02 J04 J07 J12 J14	Doane Loyola Marymount Wichita State Northern Colorado Northern Arizona Eastern Washington lowa State (OT) Texas-Arlington Wisconsin-Green Ba Northana State Air Force Wyoming	H H H H H H H H A H H A H H H H H H H H	W L W W L W W L W W L	83-67 71-73 54-64 78-62 58-69 51-50 68-57 58-59 96-68 34-47 54-56 72-65 54-46 63-69
F10 UTEP F12 New Mexico F18 Arizona State F19 Arizona F25 Utah F26 BYU F28 Utah State 1972-73 (13-15) N24 Utah State N29 Denver D01 Cal State Fullerton D02 Cal Poly D12 Air Force D15 Oregon D16 Nebraska	H W 80-70 A L 70-77 H L 80-88 H W 87-67 A W 68-66 A L 85-105 A L 84-93 A L 54-63 A W 83-67 H W 79-62 H W 87-79 A L 57-78 A L 68-73 A W 57-51	J18 Wyoming J24 Arizona State J25 Arizona F07 BYU F08 Utah F14 New Mexico F15 UTEP F17 Air Force (OT) F22 Wyoming F28 Arizona M01 Arizona Stae M07 Utah M08 BYU 1975-76 (10-16) N29 Portland State D02 Cal State Hayward	H H H A A A A H H H H H H H H H H H H H	W 78- W 91- L 82- L 75- L 63- W 58- L 57- W 72- L 61- L 97-1 L 80-1 W 85- W 92- W 98- W 99-	60 80 85 88 71 53 60 71 65 07 04 64 81	J04 J12 J14 J21 J27 J28 F02 F04 F10 F11 F18 F20 F24 F25 M02	Oregon State (OT) DePauw Utah BYU Wyoming Arizona Arizona State UTEP New Mexico BYU Utah Wyoming Utah State Arizona State Arizona State Arizona Council State Arizona New Mexico UTEP	H H A A H H A A H H H H A	W W W L L W W W W L	49-44 90-60 72-64 76-66 79-63 63-75 67-89 56-49 82-91 81-98 67-76 82-70 63-62 100-91 95-88 88-111	DOB Oklahoma State D10 Idaho State D13 Northern Colorado D20 Colorado D22 Nebraska J02 Hawaii J05 San Diego State J09 New Mexico J10 UTEP J12 UNLV J17 Wyoming J23 BYU J24 Utah J30 Air Force F05 San Diego State F07 Hawaii F12 UTEP F14 New Mexico	H A A A H H H A A A H	L L W L L L L L L L L W L L L L	64-79 73-78 68-60 69-91 48-54 63-76 66-78 75-80 46-75 68-76 54-85 46-66 53-50 51-53 64-69 53-63 51-68	M05 198 N25 N26 N29 D01 D07 D10 D19 D22 D30 J02 J04 J07 J12 J14 J19	Doane Loyola Marymount Wichita State Northern Colorado Colorado Northern Arizona Eastern Washington Iowa State (OT) Texas-Arlington Wisconsin-Green Ba Nebraska Montana State Air Force Wyoming UTEP	H H H H H H H H H H H H H H H H H H H	W L W W L W W L W W L W	83-67 71-73 54-64 78-62 58-69 51-50 68-57 58-59 96-68 34-47 54-56 72-65 54-46 63-69 63-51
F10 UTEP F12 New Mexico F18 Arizona State F19 Arizona F25 Utah F26 BYU F28 Utah State 1972-73 (13-15) N24 Utah State N29 Denver D01 Cal State Fullerton D02 Cal Poly D12 Air Force D15 Oregon	H W 80-70 A L 70-77 H L 80-88 H W 87-67 A W 68-66 A L 85-105 A L 84-93 A L 54-63 A W 83-67 H W 79-62 H W 87-79 A L 68-73 A W 57-51 H W 77-72	J18 Wyoming J24 Arizona State J25 Arizona F07 BYU F08 Utah F14 New Mexico F15 UTEP F17 Air Force (OT) F22 Wyoming F28 Arizona M01 Arizona Stae M07 Utah M08 BYU 1975-76 (10-16) N29 Portland State D02 Cal State Hayward D06 Denver	H H H A A A A H H H H H H H H H H	W 78- W 91- L 82- L 75- L 63- W 58- L 57- W 72- L 61- L 97-1 L 80-1 W 85- W 92- W 98- W 99- W 99-	.60 .80 .85 .88 .71 .53 .60 .71 .65 .07 .04 .64 .81	J04 J12 J14 J21 J27 J28 F02 F04 F10 F11 F18 F20 F24 F25 M02 M04	Oregon State (OT) DePauw Utah BYU Wyoming Arizona Arizona State UTEP New Mexico BYU Utah Wyoming Utah State Arizona State Arizona State Arizona New Mexico UTEP 8-79 (11-16)	H	W W W L L W W W L W W W L W	49-44 90-60 72-64 76-66 79-63 63-75 67-89 56-49 82-91 81-98 67-76 82-70 63-62 100-91 95-88 88-111 70-61	DOB Oklahoma State D10 Idaho State D13 Northern Colorado D20 Colorado D22 Nebraska J02 Hawaii J05 San Diego State J10 UTEP J12 UNLV J17 Wyoming J23 BYU J24 Utah J30 Air Force F05 San Diego State F07 Hawaii F12 UTEP F14 New Mexico F21 Wyoming	H A A A H H H A A A A A	L L W L L L L L L L L L W L L L L L	64-79 73-78 68-60 69-91 48-54 63-76 66-78 75-80 46-75 68-76 54-85 46-66 53-50 51-53 64-69 53-63 51-68 40-68	M05 198 N25 N26 N29 D01 D07 D10 D19 D22 D30 J02 J04 J07 J12 J14 J19 J21	Doane Loyola Marymount Wichita State Northern Colorado Colorado Northern Arizona Eastern Washington Iowa State (OT) Texas-Arlington Wisconsin-Green Ba Nebraska Montana State Air Force Wyoming UTEP New Mexico	H H H H H H H A H H H H	W L W W L W W L W L W L	83-67 71-73 54-64 78-62 58-69 51-50 68-57 58-59 96-68 34-47 54-56 72-65 54-46 63-69 63-51 45-55
F10 UTEP F12 New Mexico F18 Arizona State F19 Arizona F25 Utah F26 BYU F28 Utah State 1972-73 (13-15) N24 Utah State N29 Denver D01 Cal State Fullerton D02 Cal Poly D12 Air Force D15 Oregon D16 Nebraska	H W 80-70 A L 70-77 H L 80-88 H W 87-67 A W 68-66 A L 85-105 A L 84-93 A U 54-63 A W 83-67 H W 79-62 H W 87-79 A L 68-73 A W 57-51 H W 77-72 H W 70-63	J18 Wyoming J24 Arizona State J25 Arizona F07 BYU F08 Utah F14 New Mexico F15 UTEP F17 Air Force (OT) F22 Wyoming F28 Arizona M01 Arizona Stae M07 Utah M08 BYU 1975-76 (10-16) N29 Portland State D02 Cal State Hayward D06 Denver D13 Air Force	H H A A A A A A H H H H H H H	W 78- W 91- L 82- L 75- L 63- W 58- L 57- W 72- L 61- L 97-1 L 80-1 W 85- W 92- W 92- L 70-	60 80 85 88 87 71 53 60 67 04 64 81 90 81 81 71	J04 J12 J14 J21 J27 J28 F02 F04 F10 F11 F18 F20 F24 F25 M02 M04	Oregon State (OT) DePauw Utah BYU Wyoming Arizona Arizona State UTEP New Mexico BYU Utah Wyoming Utah State Arizona State Arizona State Arizona New Mexico UTEP 8-79 (11-16) Portland State (OT)	H H H A A A H H H H A A	W W W L L W W W L W W W W W W W W W W W	49-44 90-60 72-64 76-66 79-63 63-75 67-89 56-49 82-91 81-98 67-76 82-70 63-62 100-91 95-88 88-111 70-61	DOB Oklahoma State D10 Idaho State D13 Northern Colorado D20 Colorado D22 Nebraska J02 Hawaii J05 San Diego State J10 UTEP J12 UNLV J17 Wyoming J23 BYU J24 Utah J30 Air Force F05 San Diego State F05 Hawaii F12 UTEP F14 New Mexico F21 Wyoming F26 Utah	H A A A A H H H A A A H	L L W L L L L L L L L L W L L L L L L	64-79 73-78 68-60 69-91 48-54 63-76 66-78 75-80 46-75 68-76 54-85 46-66 53-50 51-53 64-69 53-63 51-68 40-68 50-73	M05 198 N25 N26 N29 D01 D07 D10 D19 D22 D30 J02 J04 J12 J14 J19 J21 J26	Doane Loyola Marymount Wichita State Northern Colorado Colorado Northern Arizona Eastern Washington Iowa State (OT) Texas-Arlington Wisconsin-Green Ba Nebraska Montana State Air Force Wyoming UTEP New Mexico Utah	H H H H H H H H H H H H H H H H H H A H H H H A H H H A	W L W W L W W L W W L W	83-67 71-73 54-64 78-62 58-69 51-50 68-57 58-59 96-68 34-47 54-56 72-65 54-46 63-69 63-51 45-55 56-54
F10 UTEP F12 New Mexico F18 Arizona State F19 Arizona F25 Utah F26 BYU F28 Utah State 1972-73 (13-15) N24 Utah State N29 Denver D01 Cal State Fullerton D02 Cal Poly D12 Air Force D15 Oregon D16 Nebraska D19 Stanford	H W 80-70 A L 70-77 H L 80-88 H W 87-67 A W 68-66 A L 85-105 A L 84-93 A L 54-63 A W 83-67 H W 79-62 H W 87-79 A L 68-73 A W 57-51 H W 77-72	J18 Wyoming J24 Arizona State J25 Arizona F07 BYU F08 Utah F14 New Mexico F15 UTEP F17 Air Force (OT) F22 Wyoming F28 Arizona M01 Arizona Stae M07 Utah M08 BYU 1975-76 (10-16) N29 Portland State D02 Cal State Hayward D06 Denver D13 Air Force D18 Fresno State (OT)	H H A A A A A A H H H H H H H H	W 78- W 91- L 82- L 75- L 63- W 58- K 57- W 72- L 61- L 80-1 W 85- W 92- W 98- W 99- W 99- L 70- W 73-	60 80 85 88 87 71 53 60 67 04 64 81 90 81 81 71 70	J04 J12 J14 J21 J27 J28 F02 F04 F10 F11 F18 F20 F24 F25 M02 M04 197	Oregon State (OT) DePauw Utah BYU Wyoming Arizona State UTEP New Mexico BYU Utah Wyoming Utah Wyoming Utah State Arizona State Arizona New Mexico UTEP 8-79 (11-16) Portland State (OT) Air Force	H	W W W L L W W W W L W W L W	49-44 90-60 72-64 76-66 79-63 63-75 67-89 56-49 82-91 81-98 67-76 82-70 63-62 100-91 95-88 88-111 70-61	D08 Oklahoma State D10 Idaho State D13 Northern Colorado D20 Colorado D22 Nebraska J02 Hawaii J05 San Diego State J09 New Mexico J10 UTEP J12 UNLV J17 Wyoming J23 BYU J24 Utah J30 Air Force F05 San Diego State F07 Hawaii F12 UTEP F14 New Mexico F21 Wyoming F26 Utah F28 BYU	H A A A H H H A A A A A	L L W L L L L L L L L L W L L L L L	64-79 73-78 68-60 69-91 48-54 66-78 75-80 46-75 68-76 54-85 56-86 53-50 51-53 64-69 53-63 51-68 40-68 50-73 69-80	N05 N25 N26 N29 D01 D07 D10 D19 D22 D30 J02 J04 J07 J12 J14 J19 J21 J26 J30	Doane Loyola Marymount Wichita State Northern Colorado Colorado Northern Arizona Eastern Washington Iowa State (OT) Texas-Arlington Wisconsin-Green Ba Nebraska Montana State Air Force Wyoming UTEP New Mexico Utah BYU	H H H H A A H H H A A	W L L W L L W W L W L W L W L	83-67 71-73 54-64 78-62 58-69 51-50 68-57 58-59 96-68 34-47 72-65 54-46 63-69 63-51 45-55 56-54 57-73
F10 UTEP F12 New Mexico F18 Arizona State F19 Arizona F25 Utah F28 Utah State 1972-73 (13-15) N24 Utah State N29 Denver D01 Cal State Fullerton D02 Cal Poly D12 Air Force D15 Oregon D16 Nebraska D19 Stanford D23 Fresno State	H W 80-70 A L 70-77 H L 80-88 H W 87-67 A W 68-66 A L 85-105 A L 84-93 A U 54-63 A W 83-67 H W 79-62 H W 87-79 A L 68-73 A W 57-51 H W 77-72 H W 70-63	J18 Wyoming J24 Arizona State J25 Arizona F07 BYU F08 Utah F14 New Mexico F15 UTEP F17 Air Force (OT) F22 Wyoming F28 Arizona M01 Arizona Stae M07 Utah M08 BYU 1975-76 (10-16) N29 Portland State D02 Cal State Hayward D06 Denver D13 Air Force	H H A A A A A A H H H H H H H H	W 78- W 91- L 82- L 75- L 63- W 58- L 57- W 72- L 61- L 80-1 W 85- W 92- W 98- W 99- W 99- L 70-	60 80 85 88 87 71 53 60 67 04 64 81 90 81 81 71 70	J04 J12 J14 J21 J27 J28 F02 F04 F10 F11 F18 F20 F24 F25 M02 M04	Oregon State (OT) DePauw Utah BYU Wyoming Arizona Arizona State UTEP New Mexico BYU Utah Wyoming Utah State Arizona State Arizona State Arizona New Mexico UTEP 8-79 (11-16) Portland State (OT)	H	W W W L L W W W L W W W W W W W W W W W	49-44 90-60 72-64 76-66 79-63 63-75 67-89 56-49 82-91 81-98 67-76 82-70 63-62 100-91 95-88 88-111 70-61	DOB Oklahoma State D10 Idaho State D13 Northern Colorado D20 Colorado D22 Nebraska J02 Hawaii J05 San Diego State J10 UTEP J12 UNLV J17 Wyoming J23 BYU J24 Utah J30 Air Force F05 San Diego State F05 Hawaii F12 UTEP F14 New Mexico F21 Wyoming F26 Utah	H A A A A H H H A A A H	L L W L L L L L L L L L W L L L L L L	64-79 73-78 68-60 69-91 48-54 63-76 66-78 75-80 46-75 68-76 54-85 46-66 53-50 51-53 64-69 53-63 51-68 40-68 50-73	M05 198 N25 N26 N29 D01 D07 D10 D19 D22 D30 J02 J04 J12 J14 J19 J21 J26	Doane Loyola Marymount Wichita State Northern Colorado Colorado Northern Arizona Eastern Washington Iowa State (OT) Texas-Arlington Wisconsin-Green Ba Nebraska Montana State Air Force Wyoming UTEP New Mexico Utah	H H H H A A H H H A A	W L W W L W W L W W L W	83-67 71-73 54-64 78-62 58-69 51-50 68-57 58-59 96-68 34-47 54-56 72-65 54-46 63-69 63-51 45-55 56-54
F10 UTEP F12 New Mexico F18 Arizona State F19 Arizona F25 Utah F26 BYU F28 Utah State 1972-73 (13-15) N24 Utah State N29 Denver D01 Cal State Fullerton D02 Cal Poly D12 Air Force D15 Oregon D16 Nebraska D19 Stanford D23 Fresno State D27 Hawaii D29 Fordham	H W 80-70 A L 70-77 H L 80-88 H W 87-67 A W 68-66 A L 85-105 A L 84-93 A U 83-67 H W 79-62 H W 87-79 A L 57-78 A L 68-77 A W 57-51 H W 77-63 A U 75-88	J18 Wyoming J24 Arizona State J25 Arizona F07 BYU F08 Utah F14 New Mexico F15 UTEP F17 Air Force (OT) F22 Wyoming F28 Arizona M01 Arizona Stae M07 Utah M08 BYU 1975-76 (10-16) N29 Portland State D02 Cal State Hayward D06 Denver D13 Air Force D18 Fresno State (OT)	H H A A A A A A H H H H H H H H	W 78- W 91- L 82- L 75- L 63- W 58- L 57- L 61- L 97- L 80- L 97- W 98- W 98- W 99- W 99- U 70- W 73- L 81-	60 80 85 88 88 71 53 60 71 65 07 04 64 81 90 81 71 70 87	J04 J12 J14 J21 J27 J28 F02 F04 F10 F11 F18 F20 F24 F25 M02 M04 197 N24 N27	Oregon State (OT) DePauw Utah BYU Wyoming Arizona State UTEP New Mexico BYU Utah Wyoming Utah Wyoming Utah State Arizona State Arizona New Mexico UTEP 8-79 (11-16) Portland State (OT) Air Force	H H H A A A H H H H A A A A H	W W W L L W W W W L W W L W	49-44 90-60 72-64 76-66 79-63 63-75 67-89 56-49 82-91 81-98 67-76 82-70 63-62 100-91 95-88 88-111 70-61	D08 Oklahoma State D10 Idaho State D13 Northern Colorado D20 Colorado D22 Nebraska J02 Hawaii J05 San Diego State J09 New Mexico J10 UTEP J12 UNLV J17 Wyoming J23 BYU J24 Utah J30 Air Force F05 San Diego State F07 Hawaii F12 UTEP F14 New Mexico F21 Wyoming F26 Utah F28 BYU	H A A A A H H H A A A H H	$\begin{smallmatrix} L & L & W & L & L & L & L & L & L & L &$	64-79 73-78 68-60 69-91 48-54 66-78 75-80 46-75 68-76 54-85 56-86 53-50 51-53 64-69 53-63 51-68 40-68 50-73 69-80	N05 N25 N26 N29 D01 D07 D10 D19 D22 D30 J02 J04 J07 J12 J14 J19 J21 J26 J30	Doane Loyola Marymount Wichita State Northern Colorado Colorado Northern Arizona Eastern Washington Iowa State (OT) Texas-Arlington Wisconsin-Green Ba Nebraska Montana State Air Force Wyoming UTEP New Mexico Utah BYU	H H H H A A H H A A A H	W L L W L L W W L W L W L W L	83-67 71-73 54-64 78-62 58-69 51-50 68-57 58-59 96-68 34-47 72-65 54-46 63-69 63-51 45-55 56-54 57-73
F10 UTEP F12 New Mexico F18 Arizona State F19 Arizona F25 Utah F26 BYU F28 Utah State 1972-73 (13-15) N24 Utah State N29 Denver D01 Cal State Fullerton D02 Cal Poly D12 Air Force D15 Oregon D16 Nebraska D19 Stanford D23 Fresno State D27 Hawaii D29 Fordham D30 Utah	A L 54-63 A L 57-78 A L 85-105 A L 84-93 A L 54-63 A W 83-67 H W 79-62 H W 87-79 A L 68-73 A W 57-51 H W 70-63 A L 75-88 A L 69-85	J18 Wyoming J24 Arizona State J25 Arizona F07 BYU F08 Utah F14 New Mexico F15 UTEP F17 Air Force (OT) F22 Wyoming F28 Arizona M01 Arizona Stae M07 Utah M08 BYU 1975-76 (10-16) N29 Portland State D02 Cal State Hayward D06 Denver D13 Air Force D18 Fresno State (OT) D20 Utah State	H H H A A A A A H H H H H H A A	W 78- W 91- L 82- L 75- L 63- W 58- L 57- L 61- L 97- L 80- L 97- W 98- W 98- W 99- W 99- U 70- W 73- L 81-	60 80 85 88 87 71 53 60 71 65 07 04 64 81 90 81 71 70 87 59	J04 J12 J14 J21 J27 J28 F02 F04 F10 F11 F18 F20 F24 F25 M02 M04 V27 D02	Oregon State (OT) DePauw Utah BYU Wyoming Arizona State UTEP New Mexico BYU Utah Wyoming Utah State Arizona State Arizona State OTEP Wyoming Utah State Arizona New Mexico UTEP 8-79 (11-16) Poritland State (OT) Air Force Iowa	H	W W W U L U W W W W U W W U W	49-44 90-60 72-64 76-66 79-63 63-75 67-89 56-49 82-91 81-98 67-76 82-70 63-62 100-91 95-88 88-111 70-61 82-81 62-63 72-69	D08 Oklahoma State D10 Idaho State D13 Northern Colorado D20 Colorado D22 Nebraska J02 Hawaii J05 San Diego State J09 New Mexico J10 UTEP J12 UNLV J17 Wyoming J23 BYU J24 Utah J30 Air Force F05 San Diego State F07 Hawaii F12 UTEP F14 New Mexico F21 Wyoming F26 Utah F28 BYU M06 UNLV	H A H H H A A A H H A A A H H A	$\begin{smallmatrix} L & L & W & L & L & L & L & L & L & L &$	64-79 73-78 68-60 69-91 48-54 66-78 75-80 46-75 68-76 54-85 46-66 53-50 51-53 64-69 53-63 51-68 40-68 50-73 69-80 69-85	N05 N25 N26 N29 D01 D07 D10 D19 D22 D30 J02 J04 J07 J12 J14 J19 J21 J26 J30 F04	Dane Loyola Marymount Wichita State Northern Colorado Colorado Northern Arizona Eastern Washington Iowa State (OT) Texas-Arlington Wisconsin-Green Ba Nebraska Montana State Air Force Wyoming UTEP New Mexico Utah BYU San Diego State	H H H H A A H H A A A H	W L L W L L W W L W L W L W L W	83-67 71-73 54-64 78-62 58-69 96-68 34-47 54-56 54-46 63-69 45-55 56-54 57-73 68-63
F10 UTEP F12 New Mexico F18 Arizona State F19 Utah F26 BYU F28 Utah State 1972-73 (13-15) N24 Utah State N29 Denver D10 Cal State Fullerton D02 Cal Poly D12 Air Force D15 Oregon D16 Nebraska D19 Stanford D23 Fresno State D24 Fordham D30 Utah D30 Utah D30 Utah	A L 54-63 A L 57-70 A L 85-105 A L 84-93 A L 54-63 A W 83-67 H W 79-62 H W 87-79 A L 68-73 A U 57-78 A L 68-73 A U 57-51 H W 70-63 A U 68-73	J18 Wyoming J24 Arizona State J25 Arizona F07 BYU F08 Utah F14 New Mexico F15 UTEP F17 Air Force (OT) F22 Wyoming F28 Arizona M01 Arizona Stae M07 Utah M08 BYU 1975-76 (10-16) N29 Portland State D02 Cal State Hayward D06 Denver D13 Air Force D18 Fresno State (OT) D20 Utah State D27 Texas Tech	H H H A A A A A H H H H H H A A A	W 78- W 91- L 82- L 75- L 63- W 58- L 57- W 72- L 80-1 L 97-1 L 80-1 W 98- W 98- W 99- W 98- W 97- L 81- L 81- L 55-	60 80 85 88 71 53 66 67 71 65 07 04 64 81 90 81 71 70 87 59 70	J04 J12 J14 J27 J28 F02 F04 F10 F11 F18 F20 F24 F25 M02 M04 197 N24 N27 D02	Oregon State (OT) DePauw Utah BYU Wyoming Arizona State UTEP New Mexico BYU Utah Wyoming Utah State Arizona State Arizona State Arizona State Arizona New Mexico UTEP 8-79 (11-16) Pof 11-16 In Force Iowa Texas Tech	H	W W W L L W L L L L W W W L W L W L W L	49-44 90-60 72-64 76-66 79-63 63-75 67-89 82-91 81-98 67-76 82-70 95-88 88-111 70-61 82-81 62-63 72-69 67-79	D08 Oklahoma State D10 Idaho State D13 Northern Colorado D20 Colorado D22 Nebraska J02 Hawaii J05 San Diego State J09 New Mexico J10 UTEP J12 UNLV J17 Wyoming J23 BYU J24 Utah J30 Air Force F05 San Diego State F07 Hawaii F12 UTEP F14 New Mexico F21 Wyoming F26 Utah F28 BYU M06 UNLV	H A H H H A A A H H A A A H H A	$\begin{smallmatrix} L & L & W & L & L & L & L & L & L & L &$	64-79 73-78 68-60 69-91 48-54 66-78 75-80 46-75 68-76 54-85 46-66 53-50 51-53 64-69 53-63 51-68 40-68 50-73 69-80 69-85	N05 N25 N26 N29 D01 D07 D10 D19 D22 D30 J02 J04 J07 J12 J14 J19 J21 J26 J30 F04 F06	Doane Loyola Marymount Wichita State Northern Colorado Colorado Northern Arizona Eastern Washington Iowa State (OT) Texas-Arlington Wisconsin-Green Ba Nebraska Montana State Air Force Wyoming UTEP New Mexico Utah BYU San Diego State Hawaii	H H H H H H A A H H H A A H H A	W L L W W L W W L W L W W W	83-67 71-73 54-64 75-8-69 51-50 68-57 58-59 96-68 34-47 63-69 63-51 45-55 55-46 63-69 63-51 45-55 56-73 68-63 70-67
F10 UTEP F12 New Mexico F18 Arizona State F19 Arizona F25 Utah F26 BYU F28 Utah State N24 Utah State N29 Denver D01 Cal State Fullerton D02 Cal Poly D15 Oregon D16 Nebraska D19 Stanford D23 Fresno State D24 Hawaii D25 Fordham D30 Utah J05 BYU J06 Utah	H W 80-70 A L 70-77 H L 80-88 H W 87-67 A U 84-93 A L 84-93 A L 54-63 A W 83-67 H W 87-79 A L 57-78 A L 68-73 A W 57-51 H W 70-63 A U 70-63 A L 59-85 A L 63-67 A W 93-86 A U 60-63	J18 Wyoming J24 Arizona State J25 Arizona F07 BYU F08 Utah F14 New Mexico F15 UTEP F17 Air Force (OT) F22 Wyoming F28 Arizona M01 Arizona Stae M07 Utah M08 BYU 1975-76 (10-16) N29 Portland State D02 Cal State Hayward D06 Denver D13 Air Force D18 Fresno State (OT) D20 Utah State D27 Texas Tech D29 Oregon	H H H A A A A A H H H H H H A A A A	W 78-8 W 91-1 L 82-2 L 75- L 63-8 W 72- L 61- L 97-1 L 80-1 W 99- W 99- W 99- L 70- L 66-	60 80 85 88 71 53 66 67 71 65 07 04 64 81 -71 -70 -87 -59 -70 84	J04 J12 J14 J27 J28 F02 F04 F10 F11 F18 F20 M04 197 N24 N27 D02 D07	Oregon State (OT) DePauw Utah BYU Wyoming Arizona State UTEP New Mexico BYU Utah Wyoming Utah State Arizona State Arizona State OTEP Service State Arizona New Mexico UTEP 8-79 (11-16) Portland State (OT) Air Force Iowa Texas Tech West Texas Stae	H H H A A A H H H H H A A A A A A A A A	W W W L L W L L L W W W L W W L W W W W	49-44 90-60 72-64 76-66 79-63 63-75 67-89 82-91 81-98 67-76 82-70 63-62 100-91 95-88 88-111 70-61 82-81 62-63 72-69 67-79 69-65	DOB Oklahoma State D10 Idaho State D13 Northern Colorado D20 Colorado D22 Nebraska J02 Hawaii J05 San Diego State J09 New Mexico J10 UTEP J12 UNLV J17 Wyoming J23 BYU J24 Utah J30 Air Force F05 San Diego State F07 Hawaii F12 UTEP F14 New Mexico F21 Wyoming F26 Utah F28 BYU M06 UNLV M08 Air Force	H A H H H A A A H H A A A H H A	L L W L L L L L L L L	64-79 73-78 68-60 69-91 48-54 66-78 75-80 46-75 68-76 54-85 46-66 53-50 51-53 64-69 53-63 51-68 40-68 50-73 69-80 69-85	N05 N25 N26 N29 D01 D07 D10 D19 D22 D30 J02 J04 J07 J12 J14 J19 J21 J26 J30 F04 F06 F09	Doane Loyola Marymount Wichita State Northern Colorado Northern Acionado Northern Arizona Eastern Washington Iowa State (OT) Texas-Arlington Wisconsin-Green Ba Northana State Air Force Wyoming UTEP New Mexico Utah BYU San Diego State Hawaii Wyoming	H H H H H H A A H H H A A H H A	W L L W W L W W L W W L W W L	83-67 71-73 54-64 75-8-69 51-50 68-57 58-59 96-68 34-47 57-65 54-46 63-69 63-51 45-55 56-54 56-54 57-65 56-64 57-65 56-64 57-67
F10 UTEP F12 New Mexico F18 Arizona State F19 Arizona F25 Utah F26 BYU F28 Utah State N24 Utah State N29 Denver D01 Cal State Fullerton D02 Cal Poly D12 Air Force D15 Oregon D16 Nebraska D19 Stanford D23 Fresno State D44 Hawaii D29 Fordham D30 Utah J05 BYU J06 Utah J12 Denver	H W 80-70 A L 70-77 H L 80-88 H W 87-67 A W 68-66 A L 85-105 A L 84-93 A L 54-63 A W 83-67 H W 79-62 H W 87-79 A L 68-73 A U 68-73 A U 75-88 A L 68-63 A U 68-63 A U 68-63 A U 68-63 A U 68-65 A L 63-67 A W 93-86 A L 60-63 H W 81-86	J18 Wyoming J24 Arizona State J25 Arizona F07 BYU F08 Utah F14 New Mexico F15 UTEP F17 Air Force (OT) F22 Wyoming F28 Arizona M01 Arizona Stae M07 Utah M08 BYU 1975-76 (10-16) N29 Portland State D02 Cal State Hayward D06 Denver D13 Air Force D18 Fresno State (OT) D20 Utah State D27 Texas Tech D29 Oregon D30 Florida State	H H H A A A A A H H H H H H A A A A	W 78- W 91- L 82- C 75- C 63- W 58- W 72- L 61- L 80-1- L 80-1- U 92- W 98- W 99- W 92- L 70- W 73- L 81- L 56- L 54- L 54-	60 80 85 88 87 1-53 60 60 71 65 07 04 64 81 81 -71 -70 -87 -59 -70 -87 -59 -70 -88 -70 -88 -70 -88 -70 -70 -70 -70 -70 -70 -70 -70	J04 J12 J14 J27 J28 F02 F04 F10 F11 F18 F20 M02 M04 197 N24 N27 D02 D07	Oregon State (OT) DePauw Utah BYU Wyoming Arizona Arizona State UTEP New Mexico BYU Utah Wyoming Utah State Arizona State Arizona State OTEP 8-79 (11-16) Portland State (OT) Air Force Iowa Texas Tech West Texas Stae Eastern Washington	H	W W W L L W L L L W W W L W W L W W W W	49-44 90-60 72-64 76-66 79-63 63-75 67-89 56-49 82-91 81-98 67-76 82-70 63-62 100-91 95-88 88-111 70-61 82-81 62-63 72-69 67-79 69-65 81-65	DOB Oklahoma State D10 Idaho State D13 Northern Colorado D20 Colorado D22 Nebraska J02 Hawaii J05 San Diego State J09 New Mexico J10 UTEP J12 UNLV J17 Wyoming J23 BYU J24 Utah J30 Air Force F05 San Diego State F07 Hawaii F12 UTEP F14 New Mexico F21 Wyoming F26 Utah F28 BYU M06 UNLV M08 Air Force	H A H H H A A H H H A A A H H A A	$ \begin{array}{cccccccccccccccccccccccccccccccccccc$	64-79 73-78 68-60 69-91 48-54 63-76 66-78 75-80 46-75 68-76 54-85 46-66 53-50 51-53 64-69 53-63 51-68 40-68 50-73 69-85 43-70	M05 N25 N26 N29 D01 D07 D10 D19 D22 D30 J02 J04 J17 J12 J14 J26 J30 F04 F06 F09 F11	Doane Loyola Marymount Wichita State Northern Colorado Colorado Northern Arizona Eastern Washington Iowa State (OT) Texas-Arlington Wisconsin-Green Ba Nebraska Montana State Air Force Wyoming UTEP New Mexico Utah BYU San Diego State Hawaii Wyoming Air Force	H H H H A A H H H A A H H A A H	W L L W W L W W L W W L W W L W	83-67 71-73 54-64 78-62 58-69 96-68 34-47 54-26 54-26 54-26 53-51 45-55 56-54 45-55 56-54 70-67 51-67 60-41
F10 UTEP F12 New Mexico F18 Arizona State F19 Arizona F25 Utah F26 BYU F28 Utah State N24 Utah State N29 Denver D01 Cal State Fullerton D02 Cal Poly D12 Air Force D15 Oregon D16 Nebraska D19 Stanford D23 Fresno State D27 Hawaii D29 Fordham J30 Utah J05 BYU J06 Utah J12 Denver J13 Utah State	H W 80-70 A L 70-77 H L 80-88 H W 87-67 A W 68-66 A L 85-105 A L 84-93 A L 54-63 A W 83-67 H W 79-62 H W 87-79 A L 68-73 A U 57-51 H W 70-63 A L 75-88 A L 69-85 A L 69-85 A L 69-85 A L 69-86 H W 87-70	J18 Wyoming J24 Arizona State J25 Arizona F07 BYU F08 Utah F14 New Mexico F15 UTEP F17 Air Force (OT) F22 Wyoming F28 Arizona M01 Arizona Stae M07 Utah M08 BYU 1975-76 (10-16) N29 Portland State D02 Cal State Hayward D06 Denver D13 Air Force D18 Fresno State (OT) D20 Utah State D27 Texas Tech D29 Oregon D30 Florida State J09 New Mexico J10 UTEP	H H H A A A A A H H H H H H A A A A H	W 78- W 91- L 82- C 75- C 63- W 58- W 72- L 61- L 80-1- L 80-1- C 70- W 92- W 98- W 99- W 92- L 70- W 73- L 81- L 55- L 55- L 54- L 54-	60 80 85 88 87 153 60 60 71 65 07 04 64 81 81 -71 -70 -87 -59 -70 -84 -80 -65 -70 -65 -71 -65 -71 -65 -71 -71 -71 -71 -71 -71 -71 -71	J04 J12 J14 J21 J27 J28 F02 F04 F10 F24 F25 M02 M04 197 N24 N27 D02 D07 D09 D15 D16	Oregon State (OT) DePauw Utah BYU Wyoming Arizona Arizona State UTEP New Mexico BYU Utah Wyoming Utah State Arizona State Trizona State (OT) Air Force Iowa Texas Tech West Texas Stae Eastern Washington Drexel	Н Н Н А А А Н Н Н Н А А А А А А Н Н Н	W W W L L W L L L W W W L W L W L W W L W L W L W W L W L W W L W L W L W M M M L W M M M M	49-44 90-60 72-64 76-66 79-63 63-75 67-89 56-49 82-91 81-98 67-76 63-62 100-91 95-88 88-111 70-61 82-81 62-63 72-69 67-79 69-65 73-75 87-74	DOB Oklahoma State D10 Idaho State D10 Idaho State D13 Northern Colorado D20 Nebraska J02 Hawaii J05 San Diego State J09 New Mexico J10 UTEP J12 UNLV J17 Wyoming J23 BYU J24 Utah J30 Air Force F05 San Diego State F07 Hawaii F12 UTEP F14 New Mexico F21 Wyoming F26 Utah F28 BYU M06 UNLV M08 Air Force	H A A A A H H H A A A A H H A A A A A H H A A A A H H A A A A H H A A A A A H H A A A A A H H A A A A A H H A A A A A H H A A A A A H H A A A A A H H A A A A A H H A A A A A H H A A A A A H H A A A A A H H A A A A A H H A A A A A A H A	$ \begin{array}{cccccccccccccccccccccccccccccccccccc$	64-79 73-78 68-60 69-91 48-54 66-78 75-80 46-75 68-76 68-76 54-85 46-66 53-50 51-53 64-69 53-63 51-68 40-68 50-73 69-85 43-70	M05 N25 N26 N29 D01 D07 D10 D19 D22 D30 J02 J04 J07 J12 J14 J19 J21 J26 F04 F06 F09 F11 F18 F20	Doane Loyola Marymount Wichita State Northern Colorado Colorado Northern Arizona Eastern Washington Iowa State (OT) Texas-Arlington Wisconsin-Green Ba Nebraska Montana State Air Force Wyoming UTEP New Mexico Utah BYU San Diego State Hawaii Wyoming Air Force New Mexico	H H H H H A A H H H A A H H A A H A	W L L W L W L L W W L W L W L W L W L	83-67 71-73 54-64 78-62 51-50 68-57 58-59 96-68 34-47 54-56 54-46 63-51 45-55 56-54 45-55 56-54 57-73 68-63 751-67 60-41 50-61
F10 UTEP F12 New Mexico F18 Arizona State F19 Arizona F25 Utah F26 BYU F28 Utah State 1972-73 (13-15) N24 Utah State N29 Denver D01 Cal Poly Cal Poly D12 Air Force D15 Oregon D16 Nebraska D19 Stanford D23 Fresno State D27 Hawaii D29 Fordham D30 Utah J30 BYU J30 Utah State J20 Wyoming	A L 54-63 A W 87-70 A L 85-105 A L 84-93 A L 54-63 A W 83-67 H W 79-62 H W 87-79 A L 68-73 A W 57-51 H W 70-63 A L 69-85 A L 63-67 A W 93-86 A L 63-67 A W 83-67 A W 83-67 A W 75-88 A L 69-85 A W 93-86 A L 69-85 A W 81-86 H W 81-86 H W 81-86 H W 81-70 H W 61-59	J18 Wyoming J24 Arizona State J25 Arizona F07 BYU F08 Utah F14 New Mexico F15 UTEP F17 Air Force (OT) F22 Wyoming F28 Arizona M01 Arizona Stae M07 Utah M08 BYU 1975-76 (10-16) N29 Portland State D02 Cal State Hayward D06 Denver D13 Air Force D18 Fresno State (OT) D20 Utah State D27 Texas Tech D29 Oregon D30 Florida State J99 New Mexico J10 UTEP J14 Utah State	H H H A A A A A H H H H H H A A A A H H H	W 78-84 W 91-1-1 E 82-2 E 76-2 W 72-2 E 61-1 E 80-1 E 90-1	60 80 85 88 71 53 60 71 65 70 04 64 81 770 87 65 97 70 84 80 662 72	J04 J12 J14 J21 J28 F02 F04 F10 F11 F18 F20 F24 F25 M02 M04 197 N24 N27 D02 D07 D09 D15 D16 D27 D29	Oregon State (OT) DePauw Utah BYU Wyoming Arizona State UTEP New Mexico BYU Utah Wyoming Utah State Arizona New Mexico UTEP 8-79 (11-16) Portland State (OT) Air Force Iowa Texas Tech West Texas Stae Eastern Washington Drexel Idaho State Mesa State	H	W W W L L W L L L W W W L W W L W W L W W W W L W W W L W W W L W W W L W W W W M W M	49-44 90-60 72-64 76-66 79-63 63-75 67-89 56-49 82-91 81-98 67-76 63-62 100-91 95-88 88-111 70-61 82-81 62-63 72-69 67-79 69-65 81-65 73-75 87-74 82-57	D08 Oklahoma State D10 Idaho State D13 Northern Colorado D20 Colorado D22 Nebraska J02 Hawaii J05 San Diego State J09 New Mexico J10 UTEP J12 UNLV J17 Wyoming J23 BYU J24 Utah J30 Air Force F05 San Diego State F07 Hawaii F12 UTEP J4 New Mexico F21 Wyoming F26 Utah F28 BYU M06 UNLV M08 Air Force 1981-82 (8-19) N28 Southern Colorado D01 Northern Colorado D04 Oral Roberts	H A H H H A A A H H A A A H H A A	$ \begin{array}{cccccccccccccccccccccccccccccccccccc$	64-79 73-78 68-60 69-91 48-54 66-78 75-80 46-75 68-76 54-85 46-66 53-50 51-53 64-69 53-63 51-68 50-73 69-80 69-85 43-70	M05 N25 N26 N29 D01 D07 D10 D19 D22 D30 J02 J04 J07 J12 J14 J19 J21 J26 J30 F04 F06 F06 F11 F18 F20 F23	Doane Loyola Marymount Wichita State Northern Colorado Colorado Northern Arizona Eastern Washington Iowa State (OT) Texas-Arlington Wisconsin-Green Ba Nebraska Montana State Air Force Wyoming UTEP New Mexico Utah BYU San Diego State Hawaii Wyoming Air Force New Mexico UTEP BYU	H H H H A A H H A A H H A A H	W L L W L W L L W W L W L W L W L W L L W	83-67 71-73 54-64 58-69 51-50 68-57 58-59 96-68 54-46 63-69 63-51 55-54 56-54 57-73 68-63 70-67 51-67 60-41 55-62 70-65
F10 UTEP F12 New Mexico F18 Arizona State F19 Arizona F25 Utah F26 BYU F28 Utah State 1972-73 (13-15) N24 Utah State N29 Denver D01 Cal State Fullerton D02 Cal Poly D12 Air Force D15 Oregon D16 Nebraska D19 Stanford D23 Fresno State D27 Hawaii D29 Fordham D30 Utah J35 BYU J36 Utah J37 Utah J38 Utah J39 Utah J31 Utah J31 Utah J31 Utah J32 Wyoming J26 UTEP	A L 54-63 A L 85-105 A L 85-105 A L 84-93 A L 84-93 A L 84-93 A L 84-93 A L 87-79 A L 87-78 A L 68-73 A U 77-72 H W 77-62 H W 77-63 A L 75-88 A L 63-67 A U 93-86 A L 63-67 A W 87-79 H W 87-89 H W 79-62 H W 70-63 H W 70-63 H W 87-70 H W 81-59	J18 Wyoming J24 Arizona State J25 Arizona F07 BYU F08 Utah F14 New Mexico F15 UTEP F17 Air Force (OT) F22 Wyoming F28 Arizona M01 Arizona Stae M07 Utah M08 BYU 1975-76 (10-16) N29 Portland State D02 Cal State Hayward D06 Denver D13 Air Force D18 Fresno State (OT) D20 Utah State D27 Texas Tech D29 Oregon D30 Florida State J09 New Mexico J10 UTEP J14 Utah State J16 Denver	НННААННААААНН ННННААААНННА	W 78- W 91- L 82- L 75- L 63- W 72- L 61- L 97- L 80-1 L 92- W 98- W 92- W 92- L 66- L 54- L 55- L 66- L 54- L 71-	60 80 85 88 71 53 60 71 65 70 04 64 81 770 87 65 97 70 84 80 662 77 71 86 77 70 87 77 77 88 77 87 87 87 87 87 87 87 87	J04 J12 J14 J21 J28 F02 F04 F10 F11 F18 F20 M02 M04 197 D02 D07 D09 D15 D16 D27 D29 D30	Oregon State (OT) DePauw Utah BYU Wyoming Arizona State UTEP New Mexico BYU Utah Wyoming Utah State Arizona New Mexico UTEP 8-79 (11-16) Poritand State (OT) Air Force Iowa Texas Tech West Texas Stae Eastern Washington Drexel Idaho State Mesa State Lamar	Н Н Н А А А Н Н Н Н Н Н А А Н А А Н Н Н Н Н	\(\text{W} \text{ W} \text{ W} \text{ L} \text{ L} \text{ W} \text{ W} \text{ L} \text{ W} \text{ L} \text{ W} \text{ L} \text{ W} \text{ L} \text{ W} \text{ W} \text{ W} \text{ L} \text{ W} \text{ L} \text{ W} \text{ W} \text{ M} \text{ L} \text{ M} \tex	49-44 90-60 72-64 76-66 79-63 63-75 67-89 56-49 82-91 81-98 67-76 82-70 63-62 100-91 95-88 88-111 70-61 82-81 62-63 72-69 67-79 69-65 81-65 81-65 87-74 82-57 72-62	DOMB Oklahoma State	H A H H H A A A H H A A A H H A A A	LLW LLLLLLLLLW LLLLLLLLL WW LL	64-79 73-78 68-60 69-91 48-54 66-78 75-80 46-75 68-76 54-85 46-66 53-50 51-53 64-69 53-63 51-68 40-68 40-68 50-73 69-80 69-85 43-70	M05 N25 N26 N29 D01 D19 D22 D30 J02 J04 J07 J14 J19 J21 J26 J30 F04 F06 F09 F11 F18 F20 F23 F27	Doane Loyola Marymount Wichita State Northern Colorado Colorado Northern Arizona Eastern Washington Iowa State (OT) Texas-Arlington Wisconsin-Green Ba Nebraska Montana State Air Force Wyoming UTEP New Mexico Utah BYU San Diego State Hawaii Wyoming Air Force New Mexico UTEP BYU Utah	H H H H A A H H H A A H H A A H H	W L L W W L W L W L W L W L W L W W L W W L W	83-67 71-73 54-64 75-66 58-69 96-68 72-65 54-46 63-69 63-51 45-55 67-67 68-63 70-67 51-67 60-41 55-62 70-65 66-59
F10 UTEP F12 New Mexico F18 Arizona State F19 Vitah F26 BYU F28 Utah State F1972-73 (13-15)	H W 80-70 A L 70-77 H L 80-88 H W 87-67 A W 68-66 A L 85-105 A L 84-93 A L 54-63 A W 83-67 H W 79-62 H W 87-79 A L 68-73 A L 68-73 A U 57-51 H W 70-62 H W 70-63 A L 69-85 A L 63-67 A W 93-86 A L 60-63 H W 81-86 H W 81-86 H W 81-86 H W 81-57 H U 76-67	J18 Wyoming J24 Arizona State J25 Arizona F07 BYU F08 Utah F14 New Mexico F15 UTEP F17 Air Force (OT) F22 Wyoming F28 Arizona M01 Arizona Stae M07 Utah M08 BYU 1975-76 (10-16) N29 Portland State D02 Cal State Hayward D06 Denver D13 Air Force D18 Fresno State (OT) D20 Utah State D27 Texas Tech D29 Oregon D30 Florida State J09 New Mexico J10 UTEP J14 Utah State J16 Denver J17 Montana	H H H A A A A A H H H H H H A A A A H H H A A	W 78-8 W 91-1 L 82-2 L 75- L 63-8 U 72-2 L 61-1 L 97-1 L 80-1 L 80-1 L 70-1 L 80-1 L 70-1 L 81-1 L 55-1 L 66-2 L 71-1 U 66-2 L 70-1 U 57-7 U 75-7-1	60 80 85 88 71 53 60 71 65 60 70 44 664 881 90 881 881 871 770 887 559 570 884 880 662 772 771 441	J04 J12 J14 J21 J28 F02 F04 F10 F11 F18 F20 M04 197 N24 D02 D07 D09 D15 D16 D27 D29 D30 J04	Oregon State (OT) DePauw Utah BYU Wyoming Arizona State UTEP New Mexico BYU Utah Wyoming Utah State Arizona State Idea State I	НННАААННННАА ААНААННННН	\(\text{W} \text{ W} \text{ W} \text{ L} \text{ L} \text{ W} \text{ W} \text{ L} \text{ W} \text{ L} \text{ W} \text{ L} \text{ W} \text{ L} \text{ W} \text{ W} \text{ L} \text{ W} \tex	49-44 90-60 72-64 76-66 79-63 63-75 67-89 56-49 82-91 81-98 67-76 82-70 95-88 88-111 70-61 82-81 62-63 72-69 67-79 69-65 81-65 81-65 73-75 82-57 72-62 87-70	DOB8 Oklahoma State	H A H H H H A A A H H A A A H H A A A	$ \begin{array}{cccccccccccccccccccccccccccccccccccc$	64-79 73-78 68-60 69-91 48-54 63-76 66-78 75-80 46-75 68-76 54-85 46-65 53-50 51-53 64-69 53-63 51-68 40-68 40-68 40-68 40-68 40-73 69-85 43-70	M05 198 N25 N26 N29 D01 D07 D10 D19 D22 J04 J07 J12 J14 J19 J21 J30 F04 F06 F09 F11 F18 F18 F23 F27 F29	Doane Loyola Marymount Wichita State Northern Colorado Northern Colorado Northern Arizona Eastern Washington Iowa State (OT) Texas-Arlington Wisconsin-Green Ba Nebraska Montana State Air Force Wyoming UTEP New Mexico Utah ByU San Diego State Hawaii Wyoming Air Force New Mexico UTEP New Mexico UTEP Syoming New Mexico Utah ByU San Diego State Hawaii Wyoming Air Force New Mexico UTEP ByU Utah San Diego State	H H H H H A A H H H A A H H A A H H A	W L L W W L W L W L W L W W L W L L W W W	83-67 71-73 54-64 75-8-69 51-50 68-57 58-59 96-68 34-47 54-46 63-69 63-51 45-55 56-54 57-73 68-63 70-67 51-67 60-41 50-61 50-61 50-65 66-59 61-59
F10 UTEP F12 New Mexico F18 Arizona State F19 Arizona F25 Utah F26 BYU F28 Utah State 1972-73 (13-15) N24 Utah State N29 Denver D01 Cal State Fullerton D02 Cal Poly D12 Air Force D15 Oregon D16 Nebraska D19 Stanford D23 Fresno State D24 Fresno State D25 Hawaii D29 Fordiham D30 Utah D30 Utah D412 Denver D413 Utah State D42 Utah State D43 Utah D44 Utah D45 BYU D46 Utah D47 Utah D48 Utah D49 Utah D40 Utah D412 Denver D413 Utah State D40 Utah D40 Utah D412 Denver D414 Utah State D40 Utah D40 Utah D40 Utah D412 Denver D415 Utah D416 Utah D417 Utah D417 Utah D418 Utah D419 U	H W 80-70 A L 70-77 H L 80-88 H W 87-67 A W 68-66 A L 85-105 A L 84-93 A L 54-63 A W 83-67 H W 87-79 A L 57-78 A L 68-73 A U 57-51 H W 70-63 A L 69-85 A L 69-85 A L 69-85 A L 69-85 A L 69-86 H W 87-70 H W 81-86 H W 87-70 H W 61-57 H W 76-67 H W 76-67 H W 76-67 H W 76-67	J18 Wyoming J24 Arizona State J25 Arizona F07 BYU F08 Utah F14 New Mexico F15 UTEP F17 Air Force (OT) F22 Wyoming F28 Arizona M01 Arizona Stae M07 Utah M08 BYU 1975-76 (10-16) N29 Portland State D02 Cal State Hayward D06 Denver D13 Air Force D18 Fresno State (OT) D20 Utah State D27 Texas Tech D29 Oregon D30 Florida State J09 New Mexico J10 UTEP J14 Utah State J16 Denver J17 Montana J24 Wyoming	H H H A A A A A A H H H A A A A H H H A A A	W 78-8 W 91-1 L 82-2 L 75-5 L 63-8 W 72-2 L 61-1 L 80-1 L 80-1 L 80-1 L 80-1 L 80-1 L 81-1 L 55-1 L 66-6 L 54-1 L 71-1 W 63-1 L 67-1 W 57-7 W 51-7	60 80 85 88 71 53 60 71 65 07 04 664 81 90 81 81 81 77 70 87 70 87 88 80 662 77 2 71 41 41	J04 J12 J14 J21 J28 F02 F04 F10 F11 F18 F20 M04 197 N24 N27 N24 N27 D02 D07 D09 D15 D16 D27 D29 D30 J04 J06	Oregon State (OT) DePauw Utah BYU Wyoming Arizona State UTEP New Mexico BYU Utah Wyoming Utah State Arizona State Arizona State Arizona State Arizona State Arizona New Mexico UTEP 8-79 (11-16) Portional State (OT) Air Force lowa Texas Tech West Texas Stae Eastern Washington Drexel Idaho State Mesa State Lamar Wisconsin-LaCrosse Denver	НННАААННАННАА ААНААНННННН	$ \begin{smallmatrix} W & W & W & W & L & L & L & W & W & L & W & L & W & L & W & W$	49-44 90-60 72-64 76-66 79-63 63-75 67-89 56-49 82-91 81-98 67-76 82-70 100-91 95-88 88-111 70-61 82-81 62-63 72-69 67-79 69-65 81-65 73-75 87-74 82-57 72-62 87-70 64-68	D08 Oklahoma State D10 Idaho State D13 Northern Colorado D20 Colorado D22 Nebraska J02 Hawaii J05 San Diego State J09 New Mexico J10 UTEP J12 UNLV J23 BYU J24 Utah J30 Air Force F05 San Diego State F07 Hawaii F12 UTEP F14 New Mexico F21 Wyoming F26 Utah F27 Wyoming F28 BYU M06 UNLV M08 Air Force 1981-82 (8-19) N28 Southern Colorado D01 Northern Colorado D04 Oral Roberts D05 Oklahoma State (OT) D11 Indiana D12 SMU	H A H H H H A A A H H A A A A A A A A A	$ \begin{array}{cccccccccccccccccccccccccccccccccccc$	64-79 73-78 68-60 69-91 48-54 63-76 66-78 75-80 46-75 68-76 54-85 46-66 53-50 51-53 64-69 53-63 51-68 40-68 50-73 69-80 69-85 43-70	M05 198 N25 N26 N29 D01 D07 D10 D19 D22 D30 J04 J07 J12 J14 J19 J26 F08 F09 F11 F18 F20 F22 F23 F27 F29 M02	Doane Loyola Marymount Wichita State Northern Colorado Northern Acionado Northern Arizona Eastern Washington Iowa State (OT) Texas-Arlington Wisconsin-Green Ba Nebraska Montana State Air Force Wyoming UTEP New Mexico Utah ByU San Diego State Hawaii Wyoming Air Force New Mexico UTEP New Mexico UTEP San Diego State Hawaii Wyoming Air Force New Mexico UTEP ByU Utah San Diego State Hawaii	H H H H A A H A A H H A A H H A A H H A A	W L L W L W L L L W W L W L W L W W L L W W L L W W L W L W L W W L W L L W W W L	83-67 71-73 54-64 758-69 51-50 68-57 58-59 96-68 34-47 57-65 54-66 63-69 63-51 45-55 56-54 56-64 50-61 50-61 55-62 70-67 60-41 50-61 55-62 66-59 61-59 63-69
F10 UTEP F12 New Mexico F18 Arizona State F19 Arizona F25 Utah F26 BYU F28 Utah State 1972-73 (13-15) N24 Utah State N29 Denver D10 Cal State Fullerton D02 Cal Poly D11 Air Force D15 Oregon D16 Nebraska D19 Stanford D23 Fresno State D24 Hawaii D25 Fordham D30 Utah J05 BYU J06 Utah J12 Denver J13 Utah State J20 Wyoming J26 UTEP J27 New Mexico F01 Arizona State	H W 80-70 A L 70-77 H L 80-88 H W 87-67 A U 88-93 A L 85-105 A L 84-93 A L 54-63 A W 83-67 H W 87-79 A L 57-78 A L 68-73 A W 57-51 H W 70-63 A L 75-88 A L 69-85 A L 63-67 A W 93-86 A L 69-63 H W 87-70 H W 87-70 H W 76-67 H W 76-67 A L 50-77 A L 50-77 A L 50-77 A L 50-77	J18 Wyoming J24 Arizona State J25 Arizona F07 BYU F08 Utah F14 New Mexico F15 UTEP F17 Air Force (OT) F22 Wyoming F28 Arizona M01 Arizona Stae M07 Utah M08 BYU 1975-76 (10-16) N29 Portland State D02 Cal State Hayward D06 Denver D13 Air Force D18 Fresno State (OT) D20 Utah State D27 Texas Tech D29 Oregon D30 Florida State J09 New Mexico J10 UTEP J14 Utah State J16 Denver J17 Montana J24 Wyoming J30 Arizona	H H H A A A A A A H H H A A A A H H H A A A A	W 78-8 W 91-1 L 82-2 L 75-5 L 63-8 W 72-2 L 61-1 L 97-1 L 80-1 L 97-1 L 80-1 L 55-5 L 66-6 L 54-6 L 54-6 L 71-1 W 63-6 L 62-2 L 76-6 U 75-7 W 57-7 W 57-7 W 57-7 W 57-7 U 76-7	60 80 85 88 71 53 660 77 04 664 81 90 81 87 77 87 87 79 84 80 862 77 2 77 1 41 94	J04 J12 J14 J21 J28 F02 F04 F10 F11 F18 F20 M04 197 N24 N27 D02 D07 D09 D15 D16 D27 D29 D30 J04 J06 J08	Oregon State (OT) DePauw Utah BYU Wyoming Arizona Arizona State UTEP New Mexico BYU Utah Wyoming Utah State Arizona State Arizona State Arizona State OTEP 8-79 (11-16) Portland State (OT) Air Force Iowa Texas Tech West Texas Stae Eastern Washington Drexel Idaho State Mesa State Lamar Wisconsin-LaCrosse Denver Idaho State	нннаааннааннннаа аанаанннннна	WWWWLLWLLWWWWLW WLWWLWWWWLL	49-44 90-60 72-64 76-66 79-63 63-75 67-89 56-49 82-91 81-98 67-76 82-70 63-62 100-91 95-88 88-111 70-61 82-81 62-63 72-69 67-79 69-65 81-65 73-75 87-74 82-57 72-62 87-70 64-68 77-78	DOB8 Oklahoma State	H A H H H A A A H H H A A A A A A A A A	$ \begin{array}{cccccccccccccccccccccccccccccccccccc$	64-79 73-78 68-60 69-91 48-54 66-78 75-80 46-75 68-76 54-85 46-66 55-50 51-53 64-69 53-50 51-68 40-68 50-73 69-80 69-85 43-70 73-62 68-88 68-81 71-73 41-82 74-56 53-54	M05 198 N25 N26 N29 D01 D07 D10 D19 D22 D30 J02 J14 J19 J21 J26 F04 F06 F09 F11 F18 F20 F23 M02 M05	Doane Loyola Marymount Wichita State Northern Colorado Colorado Northern Arizona Eastern Washington Iowa State (OT) Texas-Arlington Wisconsin-Green Ba Nebraska Montana State Air Force Wyoming UTEP New Mexico Utah BYU San Diego State Hawaii Wyoming Air Force New Mexico UTEP BYU Utah San Diego State Hawaii Air Force N-1	H H H H A A H A A H H A A A H H A A A C	W L L W W L W L W L W L W L W L W W W L W W W L W W W L W W W L W W W L W W W L W	83-67 71-73 54-64 75-662 51-50 68-57 58-59 96-68 34-47 57-26 54-46 63-69 63-51 45-55 56-54 57-73 60-41 50-61 55-62 70-65 61-59 61-59
F10 UTEP F12 New Mexico F18 Arizona State F19 Arizona F25 Utah F26 BYU F28 Utah State N24 Utah State N29 Denver Cal State Fullerton Cal State Fullerton D02 Cal Poly D12 Air Force D15 Oregon D16 Nebraska D19 Stanford D27 Hawaii D28 Fordham D30 Utah J05 BYU J06 Utah J12 Denver J13 Utah State Wyoming UTEP J27 New Mexico F01 Arizona State F02 Arizona	H W 80-70 A L 70-77 H L 80-88 H W 87-67 A U 88-105 A L 85-105 A L 84-93 A L 54-63 A W 87-67 H W 87-79 A L 57-78 A L 68-73 A U 57-51 H W 70-63 A L 63-67 A U 93-86 A L 63-67 A W 93-86 A L 60-63 H W 87-70 H W 87-70 H W 61-59 H U 49-57 H W 76-67 A L 50-77 A L 50-77 A L 57-78	J18 Wyoming J24 Arizona State J25 Arizona F07 BYU F08 Utah F14 New Mexico F15 UTEP F17 Air Force (OT) F22 Wyoming F28 Arizona M01 Arizona Stae M07 Utah M08 BYU 1975-76 (10-16) N29 Portland State D02 Cal State Hayward D06 Denver D13 Air Force D18 Fresno State (OT) D20 Utah State D27 Texas Tech D29 Oregon D30 Florida State J09 New Mexico J10 UTEP J14 Utah State J16 Denver J17 Montana J24 Wyoming J30 Arizona J31 Arizona State	H	W 78- W 91- L 82- L 75- L 63- W 72- L 61- L 97- U 98- W 98- W 99- W 99- L 70- W 73- L 81- L 56- L 54- L 56- L 54- L 71- W 63- L 70- W 73- L 71- U 75-	60 80 885 888 771 655 07 04 664 881 990 881 887 770 884 880 662 772 771 694 998	J04 J12 J14 J21 J28 F02 F04 F10 F11 F18 F20 M04 197 N24 N27 D02 D07 D09 D15 D16 D27 D29 D30 J04 J06 J08 J12	Oregon State (OT) DePauw Utah BYU Wyoming Arizona State UTEP New Mexico BYU Utah Wyoming Utah State Arizona State Arizona State Arizona State Arizona State Arizona New Mexico UTEP 8-79 (11-16) Portland State (OT) Air Force Iowa Texas Tech West Texas Stae Eastern Washington Drexel Idaho State Mesa State Lamar Wisconsin-LaCrosse Denver Idaho State UNLV	нннаааннааннннаа аанааннннннан	$\begin{matrix} & & & & \\ & & & & \\ & & & & \\ & & & & $	49-44 90-60 72-64 76-66 79-63 63-75 67-89 56-49 82-91 81-98 67-76 63-62 100-91 95-88 88-111 70-61 82-81 62-63 72-69 67-79 69-65 81-65 73-75 87-74 82-57 72-62 87-70 64-68 77-78 85-90	DOMB	H A H H A A A H H H A A A A H H A A A A	$ \begin{array}{cccccccccccccccccccccccccccccccccccc$	64-79 73-78 68-60 69-91 48-54 66-78 75-80 46-75 68-76 54-85 54-85 51-53 64-69 53-50 51-53 64-69 53-63 51-68 40-68 50-73 69-85 43-70 73-62 68-58 68-81 71-73 41-82 74-56 53-54 58-51	M05 198 N25 N26 N29 D01 D07 D10 D19 D22 D30 J02 J14 J19 J21 J26 F04 F06 F09 F11 F18 F20 F23 M02 M05	Doane Loyola Marymount Wichita State Northern Colorado Colorado Northern Arizona Eastern Washington Iowa State (OT) Texas-Arlington Wisconsin-Green Ba Nebraska Montana State Air Force Wyoming UTEP New Mexico Utah BYU San Diego State Hawaii Wyoming Air Force New Mexico UTEP BYU Utah San Diego State Hawaii Air Force N-1	H H H H A A H A A H H A A A H H A A A C	W L L W L W L L L W W L W L W L W W L L W W L L W W L W L W L W W L W L L W W W L	83-67 71-73 54-64 75-8-69 96-68 34-47 55-65 54-46 63-69 63-51 45-55 56-73 68-63 70-67 51-67 60-41 50-61 55-62 76-65 66-59 61-59 63-69
F10 UTEP F12 New Mexico F18 Arizona State F19 Arizona F25 Utah F26 BYU F28 Utah State 1972-73 (13-15) N24 Utah State N29 Denver D01 Cal Poly Cal Poly D12 Air Force D15 Oregon D16 Nebraska D19 Stanford D23 Fresno State D27 Hawaii D29 Fordham J30 Utah J12 Denver J13 Utah State J20 Wyoming J21 New Mexico F01 Arizona State F03 Arizona F10 BYU	H W 80-70 A L 70-77 H L 80-88 H W 87-66 A L 85-105 A L 84-93 A L 54-63 A W 83-67 H W 79-62 H W 87-79 A L 68-73 A U 57-51 H W 70-63 A L 69-85 H W 81-86 H W 87-70 H W 61-59 H L 49-57 H W 76-67 A L 50-77 A L 87-94 H L 65-69 H L 65-69 H L 74-78	J18 Wyoming J24 Arizona State J25 Arizona F07 BYU F08 Utah F14 New Mexico F15 UTEP F17 Air Force (OT) F22 Wyoming F28 Arizona M01 Arizona State M07 Utah M08 BYU 1975-76 (10-16) N29 Portland State D02 Cal State Hayward D06 Denver D13 Air Force D18 Fresno State (OT) D20 Utah State D27 Texas Tech D29 Oregon J30 Florida State J10 UTEP J14 Utah State J16 Denver J17 Montana J24 Wyoming J30 Arizona J31 Arizona State F06 Utah	H	W 78- W 91- L 82- L 75- W 72- L 61- L 89- W 92- W 92- W 92- L 70- W 73- L 81- L 55- L 66- L 71- W 63- L 70- W 63- L 70- W 73- L 81- L 70- W 73- L 81- L 70- W 73- L 70- W 75- L 70-	60 80 85 88 71 553 660 771 665 07 04 64 81 81 770 887 662 772 771 698 882 882	J04 J12 J14 J21 J28 F02 F04 F10 F11 F18 F20 F24 F25 M02 M04 197 D09 D15 D16 D27 D29 D30 J04 J06 J12 J13	Oregon State (OT) DePauw Utah BYU Wyoming Arizona State UTEP New Mexico BYU Utah Wyoming Utah State Arizona New Mexico UTEP 8-79 (11-16) Portland State (OT) Air Force Iowa Texas Tech West Texas Stae Eastern Washington Drexel Idaho State Lamar Wisconsin-LaCrosse Denver Idaho State UNILV San Diego State	НННАААННАА ААНААНННННАН	**************************************	49-44 90-60 72-64 76-66 79-63 63-75 67-89 56-49 82-91 81-98 67-76 63-62 100-91 95-88 88-111 70-61 82-81 62-63 72-69 67-79 69-65 81-65 73-75 87-74 82-57 72-62 87-70 64-68 77-78 85-90 82-76	D08 Oklahoma State D10 Idaho State D10 Idaho State D20 Colorado D22 Nebraska J02 Hawaii J05 San Diego State J09 New Mexico J10 UTEP J12 UNLV J33 BYU J24 Utah J30 Air Force F05 San Diego State F07 Hawaii F12 UTEP F14 New Mexico F21 Wyoming F26 Utah F28 BYU M06 UNLV M08 Air Force 1981-82 (8-19) No N28 Southern Colorado D01 Northern Colorado D04 Oral Roberts D05 Oklahoma State (OT) D11 Indiana Indiana State	H A H H H A A H H H A A A H H A A A A A	$ \begin{array}{cccccccccccccccccccccccccccccccccccc$	64-79 73-78 68-60 69-91 48-54 66-78 75-80 46-75 68-76 54-85 46-66 53-50 51-53 64-69 53-63 51-68 40-68 50-73 69-80 69-85 43-70 73-62 68-58 68-81 71-73 41-82 65-35-4 53-54 53-54	M05 198 N25 N26 N29 D01 D07 D10 D19 D22 J04 J07 J12 J14 J19 J26 J30 F04 F06 F09 F11 F20 F23 F27 F29 M02 M05 M07	Doane Loyola Marymount Wichita State Northern Colorado Colorado Northern Arizona Eastern Washington Iowa State (OT) Texas-Arlington Wisconsin-Green Ba Nebraska Montana State Air Force Wyoming UTEP New Mexico Utah BYU San Diego State Hawaii Wyoming Air Force New Mexico UTEP BYU Utah San Diego State Hawaii Air Force New Mexico UTEP BYU Utah San Diego State Hawaii Air Force New Mexico UTEP BYU Utah San Diego State Hawaii Air Force N-New Mexico UTEP BYU Utah San Diego State Hawaii Air Force N-New Mexico UTEP BYU Utah San Diego State Hawaii Air Force N-New Mexico UTEP	H H H H A A H A A H H A A A H H A A A C	W L L W W L W L W L W L W L W L W W W L W W W L W W W L W W W L W W W L W W W L W	83-67 71-73 54-64 75-869 51-50 68-57 58-59 96-68 34-47 57-65 54-46 63-69 63-51 45-55 56-54 57-73 60-41 50-61 55-62 70-65 60-56 61-59 61-59
F10 UTEP F12 New Mexico F18 Arizona F25 Utah F26 BYU F28 Utah State 1972-73 (13-15) N24 Utah State N29 Denver D01 Cal State Fullerton D02 Cal Poly D12 Air Force D15 Oregon D16 Nebraska D19 Stanford D23 Fresno State D27 Hawaii D29 Fordham J30 Utah J05 BYU J06 Utah J12 Denver J13 Utah State J20 Wyoming J26 UTEP J27 New Mexico F01 Arizona State F02 Utah F10 BYU	H W 80-70 A L 70-77 H L 80-88 H W 87-67 A U 88-105 A L 85-105 A L 84-93 A L 54-63 A W 87-67 H W 87-79 A L 57-78 A L 68-73 A U 57-51 H W 70-63 A L 63-67 A U 93-86 A L 63-67 A W 93-86 A L 60-63 H W 87-70 H W 87-70 H W 61-59 H U 49-57 H W 76-67 A L 50-77 A L 50-77 A L 57-78	J18 Wyoming J24 Arizona State J25 Arizona F07 BYU F08 Utah F14 New Mexico F15 UTEP F17 Air Force (OT) F22 Wyoming F28 Arizona M01 Arizona Stae M07 Utah M08 BYU 1975-76 (10-16) N29 Portland State D02 Cal State Hayward D06 Denver D13 Air Force D18 Fresno State (OT) D20 Utah State D27 Texas Tech D29 Oregon D30 Florida State J09 New Mexico J10 UTEP J14 Utah State J16 Denver J17 Montana J24 Wyoming J30 Arizona J31 Arizona State F06 Utah F07 BYU	НННААННААААНН НННННААААНННААААНН	W 78- W 91- L 82- L 75- L 63- W 72- L 61- L 97- L 80- W 98- W 98- W 99- L 70- W 73- L 81- L 55- L 66- L 54- L W 63- W 73- L 81- L 55- L 66- L 54- L 76- W 57- W 57- W 57- W 51- L 76- W 93-	60 80 85 88 88 88 88 87 71 65 60 771 65 60 771 65 77 1 65 77 1 65 77 1 77 1 77 1 7	J04 J12 J14 J21 J28 F02 F04 F10 F11 F18 F20 F24 F25 M02 M04 N27 D02 D07 D09 D15 D16 D27 D29 D30 J04 J08 J08 J08 J08 J09 J09 J09 J09 J10 J09 J10 J10 J10 J10 J10 J10 J10 J10	Oregon State (OT) DePauw Utah BYU Wyoming Arizona State UTEP New Mexico BYU Utah Wyoming Utah State Arizona New Mexico UTEP 8-79 (11-16) Portland State (OT) Air Force Iowa Texas Tech West Texas Stae Eastern Washington Drexel Idaho State Lamar Wisconsin-LaCrosse Denver Idaho State UNLLY San Diego State New Mexico	НННАААННААНННАА ААНААННННННАННА	$ \begin{smallmatrix} W & W & W & W & L & L & L & W & W & W &$	49-44 90-60 72-64 76-66 79-63 63-75 67-89 56-49 82-91 81-98 67-76 63-62 100-91 95-88 88-111 70-61 82-81 62-63 72-69 67-79 69-65 81-65 81-65 81-65 81-74 82-57 72-62 87-70 64-68 77-78 85-90 82-76 76-94	D08 Oklahoma State D10 Idaho State D10 Idaho State D20 Colorado D22 Nebraska J02 Hawaii J05 San Diego State J09 New Mexico J10 UTEP J12 UNLV J17 Wyoming J23 BYU J24 Utah J30 Air Force F05 San Diego State F07 Hawaii F12 UTEP J14 New Mexico F21 Wyoming F26 Utah F28 BYU M06 UNLV M08 Air Force 1981-82 (8-19) N28 Southern Colorado D01 Northern Colorado D02 Oral Roberts D05 Oklahoma State (0T) D13 Indiana State J02 Wyoming	H A H H A A A H H H A A A A H H A A A A	$ \begin{array}{cccccccccccccccccccccccccccccccccccc$	64-79 73-78 68-60 69-91 48-54 63-76 66-78 75-80 46-75 68-76 54-85 46-66 53-50 51-53 64-69 53-63 51-68 40-68 50-73 69-80 69-85 43-70 73-62 68-58 68-81 71-73 41-82 74-56 53-54 53-54 53-54 53-54 53-54	M05 198 N25 N26 N29 D01 D07 D10 D19 D22 J04 J07 J12 J14 J19 J21 J21 J30 F04 F06 F09 F11 F20 M05 M07 M07	i3-84 (16-14) Doane Loyola Marymount Wichita State Northern Colorado Colorado Northern Arizona Eastern Washington Iowa State (OT) Texas-Arlington Wisconsin-Green Ba Nebraska Montana State Air Force Wyoming UTEP New Mexico Utah BYU San Diego State Hawaii Wyoming Air Force New Mexico UTEP BYU Utah San Diego State Hawaii Air Force N-1 Wyoming N-1 Wyoming N-1 Wash Colorate N-1 Wa	H H H H A A H A A H H A A A H H A A CC	W L L W L W L L W W L W L W L W L L W W W L W L	83-67 71-73 54-64 758-69 96-68 35-55 54-46 63-69 63-51 45-55 56-62 70-65 60-41 55-62 70-65 66-59 61-56 36-40
F10 UTEP F12 New Mexico F18 Arizona State F19 Arizona F25 Utah F26 BYU F28 Utah State 1972-73 (13-15) N24 Utah State N29 Denver D01 Cal State Fullerton D02 Cal Poly D12 Air Force D13 Oregon D14 Nebraska D19 Stanford D23 Fresno State D27 Hawaii D29 Fordham J30 Utah J05 BYU J06 Utah J12 Denver J13 Utah J20 Wyoming J26 UTEP J27 New Mexico F01 Arizona State F02 Utah	H W 80-70 A L 70-77 H L 80-88 H W 87-66 A L 85-105 A L 84-93 A L 54-63 A W 83-67 H W 79-62 H W 87-79 A L 68-73 A U 57-51 H W 70-63 A L 69-85 H W 81-86 H W 87-70 H W 61-59 H L 49-57 H W 76-67 A L 50-77 A L 87-94 H L 65-69 H L 65-69 H L 74-78	J18 Wyoming J24 Arizona State J25 Arizona F07 BYU F08 Utah F14 New Mexico F15 UTEP F17 Air Force (OT) F22 Wyoming F28 Arizona M01 Arizona Stae M07 Utah M08 BYU 1975-76 (10-16) N29 Portland State D02 Cal State Hayward D06 Denver D13 Air Force D18 Fresno State (OT) D20 Utah State D27 Texas Tech D29 Oregon D30 Florida State J09 New Mexico J10 UTEP J14 Utah State J16 Denver J17 Montana J24 Wyoming J30 Arizona J31 Arizona State F06 Utah F07 BYU F13 UTEP	НННААННААААНН НННННААААНННААААННА	W 78-8 W 91-1 L 82-2 L 75- L 63-8 W 72-2 L 61-1 L 97-1 L 80-1 L 80-2 U 73-3 L 81-1 L 55-6 L 66-6 L 54-1 L 71-1 U 73-7 U 73-7 U 73-7 U 74-7 U 75-7 U 93-7 U 93-7 U 93-7 U 93-7 U 94-7 U 75-7 U 95-7 U 9	60 80 885 88 88 88 88 88 86 60 67 66 60 64 88 60 64 88 60 60 88 60 60 60 60 60 60 60 60 60 60 60 60 60	J04 J12 J14 J21 J28 F02 F04 F10 F11 F18 F22 M02 M04 197 D02 D07 D09 D15 D16 D27 D29 D30 J04 J06 J08 J12 J13 J18 J20	Oregon State (OT) DePauw Utah BYU Wyoming Arizona State UTEP New Mexico BYU Utah Wyoming Utah State Arizona New Mexico UTEP 8-79 (11-16) Portland State (OT) Air Force lowa Texas Tech West Texas Stae Eastern Washington Drexel Idaho State Mesa State Lamar Wisconsin-LaCrosse Denver Idaho State UNLV San Diego State New Mexico UTEP	НННАААННААНННАА ААНААННННННАННАА	$ \begin{smallmatrix} W & W & W & L & L & L & W & W & L & W & L & W & W & L & L & W & L & W & L & L & W & L & L & W & L & L & W & L & L & W & L & L & W & L & L & W & L & L & W & L & L & W & L & L & W & L & L & W & L & L & W & L & L & W & L & L & W & L & L & W & L & L & W & L$	49-44 90-60 72-64 76-66 79-63 63-75 67-89 56-49 82-91 81-98 67-76 82-70 95-88 88-111 70-61 82-81 62-63 72-69 67-79 69-65 81-65 81-65 81-65 81-65 81-65 81-65 81-65 81-65 81-65 81-65 81-65 81-70 64-68 77-78 82-70 64-68 77-70 64-68 77-70 64-68 77-70 64-69 47-78	D08 Oklahoma State D10 Idaho State D10 Idaho State D20 Colorado D22 Nebraska J02 Hawaii J05 San Diego State J09 New Mexico J10 UTEP J12 UNLV J17 Wyoming J23 BYU J24 Utah J30 Air Force F05 San Diego State F07 Hawaii F12 UTEP F14 New Mexico F21 Wyoming F26 Utah F28 BYU M06 UNLV M07 Air Force 1981-82 (8-19) N28 Southern Colorado D01 Northern Colorado D02 Oral Roberts D05 Oklahoma State (0T) D11 Indiana D12 SMU D19 Colorad	H A H H A A A H H H A A A H H A A A A A	$ \begin{array}{cccccccccccccccccccccccccccccccccccc$	64-79 73-78 68-60 69-91 48-54 66-78 75-80 46-75 68-76 54-85 46-66 53-50 51-53 64-69 53-63 51-68 40-68 50-73 69-80 69-85 43-70 73-62 68-58 68-81 71-73 41-82 74-56 53-54 58-51 55-59 31-51 50-40	M05 198 N25 N26 N29 D01 D07 D10 D19 D22 J04 J07 J12 J14 J19 J21 J26 F09 F11 F18 F20 F23 F27 F29 M02 M05 M07	Dane Loyola Marymount Wichita State Northern Colorado Colorado Northern Arizona Eastern Washington Iowa State (OT) Texas-Arlington Wisconsin-Green Ba Nebraska Montana State Air Force Wyoming UTEP New Mexico Utah BYU San Diego State Hawaii Wyoming Air Force New Mexico UTEP BYU Utah San Diego State Hawaii Air Force New Mexico UTEP BYU Utah San Diego State Hawaii Air Force N-Wyoming N-I Wyoming N-I	H H H H H A A H H H A A H H A A C C WAC H	W L L W W L W L W L W L W L W L W W L W L W L W L W L W L W L W W L W L W L W W L W L W L W L W W L W L W L W L W W L W L W L W W L W L W L W W L W	83-67 71-73 54-64 75-8-69 96-68 34-47 54-65 54-46 63-69 63-51 45-55 55-73 68-63 70-67 51-67 60-41 55-62 70-65 66-59 61-56 36-40 88-70
F10 UTEP F12 New Mexico F18 Arizona F19 Arizona F25 Utah F26 BYU F28 Utah State 1972-73 (13-15) N24 Utah State N29 Denver D01 Cal State Fullerton D02 Cal Poly D12 Air Force D15 Oregon D16 Nebraska D19 Stanford D23 Fresno State D27 Hawaii D28 Fordham J05 BYU J06 Utah J07 Benver J13 Utah J20 Wyoming J22 Wyoming J27 New Mexico F01 Arizona F09 Utah F10 Wyoming F17 Wyoming	H W 80-70 A L 70-77 H L 80-88 H W 87-66 A L 85-105 A L 84-93 A L 54-63 A W 83-67 H W 79-62 H W 87-79 A L 68-73 A U 57-51 H W 70-63 A L 69-85 A L 63-67 A W 93-86 A L 69-85 A L 69-85 H W 81-86 H U 81-86	J18 Wyoming J24 Arizona State J25 Arizona F07 BYU F08 Utah F14 New Mexico F15 UTEP F17 Air Force (OT) F22 Wyoming F28 Arizona M01 Arizona Stae M07 Utah M08 BYU 1975-76 (10-16) N29 Portland State D02 Cal State Hayward D06 Denver D13 Air Force D18 Fresno State (OT) D20 Utah State D27 Texas Tech D29 Oregon D30 Florida State J09 New Mexico J10 UTEP J14 Utah State J16 Denver J17 Montana J24 Wyoming J30 Arizona J31 Arizona State F06 Utah F07 BYU F13 UTEP F14 New Mexico	НННААННААААНН НННННААААНННААААННАА	W 78-8 W 91-1 L 82-2 L 75- L 63-8 U 72-2 L 61-1 L 97-1 L 80-1 L 80-1 L 70-0 W 99-2 L 70-0 L 70-0 U 7	60 80 885 88 88 88 88 88 88 88 88 88 88 88 88	J04 J12 J14 J21 J28 F02 F04 F10 F11 F18 F20 M04 197 N24 N27 N24 N27 D02 D07 D09 D15 D16 D27 D29 D30 J04 J06 J08 J12 J13 J18 J120 J25	Oregon State (OT) DePauw Utah BYU Wyoming Arizona State UTEP New Mexico BYU Utah Wyoming Utah State Arizona State In Force Iowa Texas Tech West Texas Stae Eastern Washington Drexel Idaho State Mesa State Lamar Wisconsin-LaCrosse Denver Idaho State UNLV San Diego State New Mexico UTEP BYU	НННАААННААНННАА ААНААННННННАННААН	$ \begin{smallmatrix} W & W & W & U & U & U & W & W & W & U & W & U & W & W$	49-44 90-60 72-64 76-66 79-63 63-75 67-89 82-91 81-98 67-76 82-76 63-62 100-91 95-88 88-111 70-61 82-81 62-63 72-69 67-79 69-65 81-65 87-74 82-57 72-62 87-70 64-68 77-78 85-90 82-76 76-94 74-78 83-98	D08 Oklahoma State D10 Idaho State D10 Idaho State D12 Northern Colorado D22 Nebraska J02 Hawaii J05 San Diego State J09 New Mexico J10 UTEP J12 UNLV J23 BYU J24 Utah J30 Air Force F05 San Diego State F07 Hawaii F12 UTEP F14 New Mexico F21 Wyoming F26 Utah F27 Hyu M06 UNLV M07 Air Force 1981-82 (8-19) N28 Southern Colorado D01 Northern Colorado D04 Oral Roberts D05 Oklahoma State (0T) D11 Indiana D12 SMU D19 Colorado (0T) D23	H A H H H A A H H H A A A A A A A H H A H H	$ \begin{array}{cccccccccccccccccccccccccccccccccccc$	64-79 73-78 68-60 69-91 48-54 63-76 66-78 75-80 46-75 68-76 54-85 46-69 53-63 51-68 40-68 50-73 69-85 43-70 73-62 68-58 68-81 71-73 41-82 74-56 53-54 58-51 51-59 31-51 50-40 55-64	198 N25 N26 N29 D01 D07 D10 D19 D22 D30 J04 J07 J12 J14 J19 J21 G20 F04 F06 F09 F11 F18 F27 F29 M02 M05 M07 198 N24 N29	Doane Loyola Marymount Wichita State Loyola Marymount Wichita State Northern Colorado Colorado Northern Arizona Eastern Washington lowa State (OT) Texas-Arlington Wisconsin-Green Ba Nebraska Montana State Air Force Wyoming UTEP New Mexico Utah BYU San Diego State Hawaii Wyoming Air Force New Mexico UTEP BYU Utah San Diego State Hawaii Air Force New Mexico UTEP BYU Utah San Diego State Hawaii Air Force New Mexico UTEP BYU Utah San Diego State Hawaii Air Force New Mexico UTEP Southern Colorado U. S. International	H H H H A A H H A A A H H A A A C C WAA H H	W L L W W L W W L W L W W L W L L W W W L W L W W W W W L W	83-67 71-73 54-64 78-69 96-68 34-47 55-65 54-46 63-69 63-51 45-55 56-72 68-63 70-67 51-67 60-41 50-61 50-61 50-62 70-65 66-59 61-56 63-69 61-56 63-69 61-56 63-69 61-56 86-70 88-70 88-70 88-70 88-70
F10 UTEP F12 New Mexico F18 Arizona F19 Arizona F25 Utah F26 BYU F28 Utah State 1972-73 (13-15) N24 Utah State N29 Dewer D01 Cal State Fullerton D02 Cal Poly D12 Air Force D15 Oregon D16 Nebraska D19 Stanford D23 Fresno State D27 Hawaii D28 Fordham D30 Utah J05 BYU J06 Utah J12 Denver J13 Utah State J20 Wyoming J26 UTEP J27 New Mexico F01 Arizona State F02 Utah F1 Wyoming F2 New Mexico	H W 80-70 A L 70-77 H L 80-88 H W 87-66 A L 85-105 A L 84-93 A L 54-63 A W 83-67 H W 79-62 H W 87-79 A L 68-73 A U 57-51 H W 70-62 H W 70-62 H W 70-62 H W 70-63 A L 63-67 A L 63-67 A U 87-94 H U 76-67 A L 50-77 A L 87-94 H U 76-67 A L 72-93	J18 Wyoming J24 Arizona State J25 Arizona F07 BYU F08 Utah F14 New Mexico F15 UTEP F17 Air Force (OT) F22 Wyoming F28 Arizona M01 Arizona Stae M07 Utah M08 BYU 1975-76 (10-16) N29 Portland State D02 Cal State Hayward D06 Denver D13 Air Force D18 Fresno State (OT) D20 Utah State D27 Texas Tech D29 Oregon D30 Florida State J09 New Mexico J10 UTEP J14 Utah State J16 Denver J17 Montana J24 Wyoming J30 Arizona J31 Arizona State F06 Utah F07 BYU F13 UTEP	НННААННААААНН НННННААААНННААААННАА	W 78-8 W 91-1 L 82-2 L 75- L 63-8 W 72-2 L 61-1 L 97-1 L 80-1 L 80-2 U 73-3 L 81-1 L 55-6 L 66-6 L 54-1 L 71-1 U 73-7 U 73-7 U 73-7 U 74-7 U 75-7 U 93-7 U 93-7 U 93-7 U 93-7 U 94-7 U 75-7 U 95-7 U 9	60 80 885 88 88 88 88 88 88 88 88 88 88 88 88	J04 J12 J14 J21 J28 F02 F04 F10 F11 F18 F20 M04 197 N24 N27 N24 N27 D02 D07 D09 D15 D16 D27 D29 D30 J04 J06 J08 J12 J13 J18 J120 J25	Oregon State (OT) DePauw Utah BYU Wyoming Arizona State UTEP New Mexico BYU Utah Wyoming Utah State Arizona New Mexico UTEP 8-79 (11-16) Portland State (OT) Air Force lowa Texas Tech West Texas Stae Eastern Washington Drexel Idaho State Mesa State Lamar Wisconsin-LaCrosse Denver Idaho State UNLV San Diego State New Mexico UTEP	НННАААННААНННАА ААНААННННННАННААН	$ \begin{smallmatrix} W & W & W & U & U & U & W & W & W & U & W & U & W & W$	49-44 90-60 72-64 76-66 79-63 63-75 67-89 56-49 82-91 81-98 67-76 82-70 95-88 88-111 70-61 82-81 62-63 72-69 67-79 69-65 81-65 81-65 81-65 81-65 81-65 81-65 81-65 81-65 81-65 81-65 81-65 81-70 64-68 77-78 82-70 64-68 77-70 64-68 77-70 64-68 77-70 64-69 47-78	D08 Oklahoma State D10 Idaho State D10 Idaho State D20 Colorado D22 Nebraska J02 Hawaii J05 San Diego State J09 New Mexico J10 UTEP J12 UNLV J17 Wyoming J23 BYU J24 Utah J30 Air Force F05 San Diego State F07 Hawaii F12 UTEP F14 New Mexico F21 Wyoming F26 Utah F28 BYU M06 UNLV M07 Air Force 1981-82 (8-19) N28 Southern Colorado D01 Northern Colorado D02 Oral Roberts D05 Oklahoma State (0T) D11 Indiana D12 SMU D19 Colorad	H A H H A A A H H H A A A H H A A A A A	$ \begin{array}{cccccccccccccccccccccccccccccccccccc$	64-79 73-78 68-60 69-91 48-54 66-78 75-80 46-75 68-76 54-85 46-66 53-50 51-53 64-69 53-63 51-68 40-68 50-73 69-80 69-85 43-70 73-62 68-58 68-81 71-73 41-82 74-56 53-54 58-51 55-59 31-51 50-40	198 N25 N26 N29 D01 D07 D10 D19 D22 D30 J04 J07 J12 J14 J19 J21 G20 F04 F06 F09 F11 F18 F27 F29 M02 M05 M07 198 N24 N29	Dane Loyola Marymount Wichita State Northern Colorado Colorado Northern Arizona Eastern Washington Iowa State (OT) Texas-Arlington Wisconsin-Green Ba Nebraska Montana State Air Force Wyoming UTEP New Mexico Utah BYU San Diego State Hawaii Wyoming Air Force New Mexico UTEP BYU Utah San Diego State Hawaii Air Force New Mexico UTEP BYU Utah San Diego State Hawaii Air Force N-Wyoming N-I Wyoming N-I	H H H H A A H H A A A H H A A A C C WAA H H	W L L W W L W W L W L W W L W L L W W W L W L W W W W W L W	83-67 71-73 54-64 75-8-69 96-68 34-47 54-65 54-46 63-69 63-51 45-55 55-73 68-63 70-67 51-67 60-41 55-62 70-65 66-59 61-56 36-40 88-70

												Year-by-Year Results
D05	Colorado	Η۷	V 70-64	F05 San Diego State	A V	V 64-62	ı					J18 Utah
D08		H V		F07 Hawaii	A I		198	9-90 (21-9)				J25 BYU (OT) H L 74-79 D05 Metro State H W 88-84
D17	U. S. International	A V	V 72-41	F13 Air Force	H V			Texas-Pan Am	Н	W	77-53	J28 Wyoming H W 68-67 D10 Toledo H L 64-79
D19	Texas-Arlington	A V	V 89-77	F14 Wyoming	Αl	78-81	N28	Northern Colorado	Н	W	88-51	J30 San Diego State H W 76-63 D17 Mesa State H W 71-50
D22	Iowa State	Αl		F19 Hawaii	H V		D01	Eastern Kentucky		W	75-66	F06 UTEP A L 50-78 D20 SE Missouri State A W 90-70
D28		Αl		F21 New Mexico	Η L		D02			L	58-65	F08 New Mexico A L 47-61 D22 Arkansas State A W 86-64
D29	,	A V		F25 Eastern Illinois	A I		D07	Northwestern State		W	94-61	F13 Hawaii H W 69-59 D29 Western Michigan H W 79-75
J03	Hawaii	H V		M03 New Mexico N-W	AC I	77-92	D09	Idaho State		W	62-47	F15 Utah H W 81-72 J02 Hawaii H W 96-74
J04 J06	Air Force Montana State	H V		1987-88 (22-13)			D16 D18		A	L W	47-50 84-55	F20 Hawaii A L 65-79 J04 San Diego State H W 80-64 F22 San Diego State A W 74-66 J07 Wyoming H L 69-70
J12	Nebraska	HL		N28 Northern Colorado	Η۷	V 61-49	D20			W	74-55	F27 New Mexico H L 56-60 J12 New Mexico A L 68-71
J17	Utah	H V		D01 Denver	H V		D23	., .		W	93-70	F29 UTEP H L 68-86 J14 UTEP A L 72-85
J19	BYU	H L		D03 Baylor	Α Ι		D29	North Carolina		W	78-67	M05 Air Force H W 72-54 J19 BYU H W 80-72
J24	UTEP	A L		D05 Minnesota	H V		D30			W	77-51	M07 Wyoming A L 65-83 J21 Utah H L 79-91
J28	New Mexico	A L	42-44	D08 Southern Colorado	H V	V 79-59	J04	UTEP	Α	W	62-50	M12 UTEP N-WAC L 65-66 J26 Air Force A W 77-70
J31	Wyoming	ΑL	53-54	D12 North Texas	H V	V 65-56	J06	New Mexico	Α	L	61-63	J28 Fresno State A L 52-71
F02	New Mexico	H V		D19 Toledo	A V	V 57-50	J13	Hawaii	Н	W	66-64	1992-93 (17-12) F02 Air Force H W 79-65
F07	San Diego State	ΑL		D28 Pepperdine	ΑI	62-66	J15	Wyoming	Α	W	65-57	N19 Simon Fraser H W 96-79 F04 Fresno State H W 78-60
F09	Hawaii	A L		D29 Army	A V		J20	Utah		W	57-51	D01 Colorado A L 63-72 F09 BYU A L 68-76
F14	BYU	A L		J04 USC	A V		J22	Air Force	Н	W	60-47	D03 Eastern Montana H W 87-75 F11 Utah A L 57-92
F16	Utah Wvoming	A V		J09 Wisconsin-Green Bay			J27	BYU	A	L	52-67	D07 Creighton H W 77-59 F16 New Mexico H L 74-91 D10 Drake H W 96-86 F18 UTEP H W 83-74
F22 F23	San Diego State	H V		J11 Colorado J14 Utah	A I	_ 44-60 _ 40-42	J29 F01	Utah Air Force	A	L W	37-44 84-74	D10 Drake
F26	Air Force	A V		J22 San Diego State	H V		F03	Wyoming	Н	L	67-71	D19 Idaho State A W 68-62 M02 Hawaii A L 62-78
	UTEP	H V		J23 Wyoming	H V		F08	New Mexico		W	75-71	D22 East Carolina H W 78-66 M04 San Diego State A L 58-75
	Hawaii H-W			J28 UTEP	A I		F10	UTEP	Н	W	86-68	D28 Fort Lewis H W 119-79 M08 Air Force N-WAC W 84-75
M06	New Mexico H-W	AC L	56-62	F01 New Mexico	A I	_ 53-60	F15	Hawaii	Α	L	60-72	D30 Rice H W 79-75 M09 BYU N-WAC W 75-73
				F05 Air Force (30T)	A I	67-71	F18	San Diego State	Α	W	64-57	J02 Air Force A L 58-69 M10 Hawaii N-WAC L 64-66
198	35-86 (11-18)			F06 UTEP	H V	V 77-63	M01	BYU	Н	W	59-57	J04 Fresno State A L 55-62
N23	•		W 47-46	F11 Utah	Αl			San Diego State		W	62-45	J07 Hawaii H W 82-66 1995-96 (18-12)
N25	,		W 76-66	F13 BYU	Η L				NAC	L	51-58	J09 San Diego State H W 82-67 N25 Montana Tech H W 89-55
N30		A I		F18 New Mexico	H V		M16	Alabama N-N	CAA	L	54-71	J16 Wyoming H W 92-77 N28 Arkansas State H W 91-67
D02 D04	Northern Colorado	H V		F20 Wyoming	Αl		100	0-91 (15-14)				J21 New Mexico (OT)
D04	Eastern Illinois USC	п v Н L		F23 BYU F26 Air Force	A L			Cal State-Northridge	н	W	104-79	J23 UTEP A L 61-63 D02 Weber State H L 58-66 J28 BYU H L 63-70 D06 Colorado H W 91-71
D11		A L		F27 Hawaii	H V		N26	•		W	79-49	J30 Utah H W 78-69 D16 Nevada A L 75-76
D14		A L		M03 San Diego State	H V		N30	Cleveland State		W	91-88	F04 BYU A L 57-81 D20 East Carolina (OT) A L 72-80
D21	Northern Arizona	ΑL		M05 Hawaii	A V		D01	Jacksonville		W	59-56	F06 Utah A L 71-84 D22 Western Michigan A W 78-77
D27	TennChattanooga	Α	L 55-58	M10 Utah N-W	AC V		D08	USC	Н	L	67-74	F11 New Mexico H W 67-50 D30 West Texas A&M H W 94-64
D28	William & Mary	A L	39-61	M11 Wyoming N-W	AC I	58-60	D15	Texas-Pan Am	Α	W	53-41	F13 UTEP H W 82-77 J02 San Diego State A L 67-87
J02	Hawaii	A V	V 72-61	M18 New Orleans H-N	V TIV	V 63-54	D17	Northwestern State	Α	W	60-44	F20 Wyoming A L 66-77 J04 Hawaii A W 74-69
J04	San Diego State	ΑL	56-72	M22 Houston H-N	V TIV	V 71-61	D19	Texas Tech	Α	W	60-56	F25 Hawaii A L 72-86 J10 Wyoming A W 68-63
J09	Air Force	A V		M25 Arkansas State H-N			D22	Ohio University		L	51-62	F27 San Diego State A W 79-78 J13 UTEP H W 66-62
J11	New Mexico	H V		M29 Ohio State N-N			D29			L	60-62	M04 Air Force H W 72-55 J15 New Mexico H L 65-67
J16	Utah	H L		M30 Boston College N-N	VIT V	V 58-57	J03	New Mexico		L	46-52	M06 Fresno State H L 78-83 J18 Utah (20T) A L 82-86
J17	BYU	H L		1000 00 (22 10)			J05	UTEP	Α	L	53-63	M11 UTEP N-WAC L 65-70 J20 BYU A W 78-76
J23	UTEP New Mexico	A L		1988-89 (23-10) N26 Northern Colorado	Η۷	V 70-50	J08	Wyoming San Diego State		L W	63-75 61-51	J25 Fresno State H W 91-83 1993-94 (15-13) J27 Air Force H W 94-71
J30	San Diego State	H V		N30 Colorado	H V		J17	BYU	Н		55-72	N27 West Texas A&M H W 102-62 F01 Fresno State A L 72-86
F01	Wyoming	v		D02 Pacific	Α ۷		J21	Eastern Kentucky		w	72-68	D03 Utah State H W 78-65 J27 Air Force (20T) A W 91-89
F04	Southern Colorado	H V		D03 Stanford	A I		J24	Utah		L	51-55	D06 Colorado H W 97-85 F08 BYU H W 81-76
F13	Hawaii	H V		D06 North Texas	ΑI		J28	Oklahoma City		W	98-76	D09 North Carolina A L 66-89 F10 Utah H L 73-78
F14	Air Force	H V	V 66-58	D10 Idaho State	H V	V 71-50	J31	BYU	Α	L	52-69	D11 Toledo A W 75-58 F17 UTEP A W 77-76
F20	UTEP	H L	61-64	D17 Oral Roberts	H V	V 102-89	F02	Air Force	Н	L	49-54	D18 Rice A L 63-64 F19 New Mexico A L 66-78
F22	Wyoming	ΑL	70-77	D20 Baylor	A V	V 62-53	F07	New Mexico	Н	W	66-61	D21 SE Missouri State H W 104-72 F24 Wyoming H W 80-66
F28	BYU	ΑL		D27 Wisconsin-Green Bay			F09	UTEP		W	51-48	D23 Cal State Fullerton H W 87-70 F29 San Diego State H W 87-74
	Utah	A L		D29 Texas Tech	H I		F14	San Diego State		W	67-50	D30 Fort Lewis H W 106-65 M02 Hawaii H L 65-75
M06	UTEP N-W	AC L	50-58	D30 Montana (OT)	A V		F16	Hawaii	A	L	46-54	J03 Fresno State H L 73-79 M07 BYU N-WAC W 100-84
109	36-87 (13-16)			J05 San Diego State J07 Hawaii	A I		F21 F23	Utah Hawaii	Н	L W	56-67 71-62	J05 Air Force
N29	` '	H V	V 64-59	J12 New Mexico	H V			Wyoming		W	71-62	J10 Hawaii
D02		v		J16 Air Force	A V			Air Force		L	46-56	J15 Wyoming A L 58-73 1996-97 (20-9)
D04		H V		J19 Utah	H V				NAC	L	56-69	J20 New Mexico H W 72-70 N15 Simon Fraser H W 83-55
D06	TCU	ΗЦ		J21 BYU	ΗΙ							J20 UTEP H W 74-64 N22 Adams State H W 81-61
D08	Baylor	H V	V 69-64	J24 UTEP	A I	53-69	199	1-92 (14-17)				J27 Utah A W 71-70 N26 Texas A&M H L 58-59
D11	Colorado	H V	V 67-64	J26 New Mexico (OT)	Αl	62-65	N20	Boise State	Α	W	80-67	J29 BYU A L 66-79 N30 Bucknell H W 83-70
D13	North Texas State	Αl	69-85	F02 San Diego State	H V			Georgia Tech		L	67-84	F03 Utah H W 74-69 D03 Nevada H W 86-64
D20	Oklahoma	Αl	62-108	F04 Wyoming	H V	V 58-48	N30	Northern Colorado	Н	W	85-48	F05 BYU (OT) H L 70-72 D06 Sacramento State H W 89-44
D27	Toledo	H V		F11 Oral Roberts	A V			Creighton		L	56-62	F10 UTEP A L 78-81 D07 Gonzaga H W 72-61
D29	Drexel	A V		F17 Hawaii	H V			Metro State		W	72-63	F12 New Mexico A L 59-82 D12 Colorado A L 69-76
D30		A L		F20 Air Force	H V		D07	Texas Tech	Н	L	56-62	F19 Wyoming H L 72-74 D14 Utah State A W 62-59
J02	BYU (OT)	ΑL		F23 UTEP	H V		D14	•		L	66-80	F24 San Diego State H W 98-83 D21 Chicago State H W 89-66
J03 J06	Utah Wyoming	A L		F25 Wyoming M02 Utah	A V			Ohio Fort Lewis		L	54-70 113-80	F26 Hawaii
J06 J10	San Diego State	A V		M04 BYU	A V		D20			L	57-75	M05 Air Force
J14	Air Force	A V		M09 Utah N-W			D30			W	81-77	M10 Hawaii N-WAC L 61-65 J11 Wyoming H W 78-71
J16	UTEP	HL		M10 Hawaii N-W			J02	Drake		L	40-58	J16 Hawaii A L 65-85
J22	UTEP	Α Ι		M11 UTEP N-W			J06	Texas-Pan Am		W	71-56	1994-95 (17-14) J18 San Diego State (OT) A W 93-90
J24	New Mexico	A L			AA V		J09	Air Force		W	66-64	N26 Simon Fraser (20T) H W 94-90 J23 Fresno State H W 80-79
J29	Utah	H V	V 59-58	M19 Syracuse N-NC	AA I	50-65	J11	BYU	Α	L	51-72	N29 Colorado A L 57-78 J25 San Jose State H W 80-76
J31	BYU	H L	49-51				J15	Colorado	Α	L	59-76	D03 American H W 75-67 J30 UNLV A W 76-68
							1					

Year-by-Year Res	sults				
F01 Air Force A W 71-61	D18 Denver A W		F23 New Mexico A L 60-72	D11 Purdue A L 68-69	F21 BYU A L 67-76
F06 Wyoming (OT) A L 65-67	D21 Florida A&M N W		F25 Air Force A W 59-51	D18 Colorado A L 83-89	F24 Wyoming H W 86-68
F08 Utah H L 67-82	D22 UCLA N W		F28 Utah H L 62-72	D21 Texas State H W 83-65	M03 UNLV A L 47-65
-13 San Diego State H W 87-74	D23 San Jose State N W		M02 BYU (OT) H W 79-75	D28 Stetson H W 93-57	M08 San Diego State N-MWC W 69-64
-15 Hawaii H L 79-83	D27 Sacramento State A W		F07 Utah N-MWC L 66-69	D30 Denver H W 81-69	M09 UNLV N-MWC L 72-88
F20 San Jose State A W 66-64	D30 Washington State H W		2002-03	J03 Pepperdine A L 63-78	2007 00 (0 25)
22 Fresno State A L 72-84	J01 Michigan A L	- 1	(Won 19, Lost 14)	J08 Air Force A L 53-58	2007-08 (8-25)
F27 Air Force H W 68-62	J06 Texas-Pan Am H W		, ,	J15 BYU H W 74-67	NO9 Montana A L 39-75
M01 UNLV H W 59-58	J10 New Mexico H L	- 1		J17 Utah H L 52-75	N15 Oregon State N W 69-56 N17 Tennessee State N W 87-68
MO4 SMU N-WAC L 89-93	J15 Wyoming A W		N18 Florida Atlantic H W 81-56	J22 UNLV A L 77-86	
1997-98 (20-9)	J22 BYU A L J25 Utah A L		N19 Cleveland State H W 77-63 N25 Texas A&M-Kingsville H W 91-66	J24 San Diego State A L 77-84	N18 Portland State N W 64-63 N24 Standford A L 53-73
` '		- 1	=	J29 Wyoming	N24 Standford A L 53-73 N28 Arkansas-Pine Bluff H W 73-48
N15 Simon Fraser H W 85-61 N20 Northern Colorado H W 108-47	J27 San Diego State H W J29 UNLV H L		N27 Southern Illinois A L 71-83 N30 Arkansas-Little Rock A L 75-84	F05 New Mexico H L 47-55 F07 Air Force H L 47-59	D01 Northern Colorado A L 59-72
N25 Nebraska A L 57-64	F03 Air Force H W	- 1	D03 West Alabama H W 82-50	F12 Utah A L 50-64	D05 Denver H W 44-40
N29 Nevada A W 63-60	F07 Creighton H L		D07 Gardner-Webb H W 90-63	F14 BYU A L 49-50	D08 Minnesota A L 74-91
002 Colorado H W 91-68	F10 UNLV A L		D11 Denver University H W 96-80	F19 San Diego State (OT) H W 93-88	D15 North Dakota State A L 69-83
005 Troy State H W 71-47	F12 San Diego State A W	- 1	D14 Washington State H W 90-79	F21 UNLV H L 79-81	D19 Nevada A L 66-74
006 Eastern Washington H W 74-65	F20 Air Force A W		D22 South Carolina H W 81-67	F26 Wyoming (OT) H W 96-94	D22 Colorado H L 70-73
010 Texas A&M (OT) A W 86-82	F24 BYU H W		D27 Prairie View A&M H W 85-73	M05 New Mexico A L 61-72	D29 Western State H W 87-47
D13 Cleveland State H W 69-62	F26 Utah H W	- 1	D30 Purdue A L 56-84	M10 Utah N-MWC L 49-62	J05 UNLV H L 62-65
022 San Jose State A W 58-41	M02 New Mexico A L		J03 South Florida H W 82-70		J08 Ok. Panhandle St. (OT) H L 91-97
030 McNeese State A W 71-55	M04 Wyoming H W	- 1	J07 Colorado A L 72-93	2005-06 (16-15)	J12 BYU A L 73-92
03 Utah State H W 68-59	M09 Wyoming N-MWC L	68-74	J13 New Mexico H W 74-58	N18 Northern Colorado A W 70-57	J19 TCU H L 58-70
I10 UTEP H W 80-67			J18 Air Force H W 51-49	N21 Colorado H W 83-82	J22 Air Force A L 59-75
12 New Mexico H L 64-78	2000-01 (15-13)		J25 Wyoming H L 77-79	N23 North Dakota State H W 79-62	J26 Wyoming A L 58-73
I15 Utah A L 51-65	N18 Southern Oregon H W	V 101-58	F01 San Diego State A W 72-69	N26 Denver A W 64-58	J29 San Diego State H L 82-83
I17 BYU A W 55-44	N18 Washington State A W	V 78-64	F03 UNLV A L 57-90	N28 Auburn H W 77-67	F02 Utah H L 52-67
J21 San Jose State H W 81-52	N28 Sacramento State H W	V 73-46	F08 Utah H L 66-71	D03 IUPUI H W 77-65	F05 New Mexico A L 51-91
J24 Wyoming A W 53-46	N30 Yale N W	V 83-47	F10 BYU H L 68-77	D07 Kansas State A L 67-71	F09 UNLV H L 51-68
J29 UNLV H W 60-57	D01 Central Connecticut N W	V 86-76	F15 Air Force A L 75-80	D10 Pepperdine H W 71-56	F13 BYU H L 65-79
J31 Air Force H W 79-59	D06 Creighton A L	_ 51-74	F17 New Mexico A L 72-82	D20 Western Michigan N W 87-69	F20 TCU A L 64-66
05 UTEP A W 64-58	D18 Denver H W	V 80-53	F22 Wyoming A L 60-62	D22 Hawai'i N W 67-61	F23 Air Force H L 59-61
707 New Mexico A L 62-77	N18 Austin Peay State H L	72-74	M01 UNLV H L 67-73	D23 Iowa State N L 80-87	F27 Wyoming H L 67-77
12 BYU H W 83-74	D23 Colorado A L	- 1	M03 San Diego State H W 102-89	D28 UC-Colo.Springs H W 106-80	M01 San Diego State A L 62-86
14 Utah H L 48-60	D28 Vallparaisao N L	47-61	M06 Utah A W 66-65	D30 Arkansas Tech H W 83-56	M04 Utah A L 61-82
F21 Wyoming (OT) H L 64-69	D29 Northeastern N W		M08 BYU A L 55-67	J04 San Diego State A L 75-83	M08 New Mexico H L 52-71
F26 Air Force A W 64-54	J02 Alabama-Huntsville H W		M13 Wyoming N-MWC W 74-71	J07 New Mexico A L 75-83	M12 Wyoming N-MWC W 68-63
-28 UNLV A L 66-78	J06 Texas-Pan American H W	- 1	M14 BYU N-MWC W 86-80	J14 Utah H W 84-78	M13 BYU N-MWC L 62-89
M03 SMU N-WAC L 71-76	J13 Wyoming (OT) H L		M15 UNLV A-MWC W 62-61	J18 UNLV A L 57-68	0000 00 (0 00)
M11 Minnesota A-NIT L 65-77	J20 BYU H W	- 1	M20 Duke N-NCAA L 57-67	J21 TCU A L 72-85	2008-09 (9-22)
1000 00 (10 11)	J22 Utah H W	- 1	2002 04 (12 16)	J25 Wyoming H L 67-72	N14 Montana H W 85-55 N18 Northern Colorado H W 85-74
1998-99 (19-11) V14 McNeese State H W 78-60	J27 New Mexico (OT) A L	71-72	2003-04 (13-16)		
	100 Ain Fanna A I	- 1	NOO DVILLIAMAN II W OA CO	J28 BYU H L 84-86	
	J29 Air Force A L	45-46	N22 BYU-Hawaii H W 84-53	F01 Air Force A L 56-71	N22 Minnesota H L 71-72
N17 Colorado A L 67-75	F03 UNLV H W	45-46 V 80-55	N26 Oklahoma State A L 49-82	F01 Air Force A L 56-71 F04 San Diego State H L 81-85	N22 Minnesota H L 71-72 N24 Saint Martin's H L 76-83
N17 Colorado A L 67-75 N21 Montana Tech H W 69-55	F03 UNLV H W F03 San Diego State H W	45-46 V 80-55 V 77-56	N26 Oklahoma State A L 49-82 N29 Drake A W 76-69	F01 Air Force A L 56-71 F04 San Diego State H L 81-85 F08 New Mexico H L 78-80	N22 Minnesota H L 71-72 N24 Saint Martin's H L 76-83 N26 New Orleans H W 78-60
V17 Colorado A L 67-75 V21 Montana Tech H W 69-55 V25 Texas-Pan Am A W 73-62	F03 UNLV H W F03 San Diego State H W F10 Wyoming A L	45-46 V 80-55 V 77-56 70-72	N26 Oklahoma State A L 49-82 N29 Drake A W 76-69 D01 Auburn A L 54-84	F01 Air Force A L 56-71 F04 San Diego State H L 81-85 F08 New Mexico H L 78-80 F15 Utah (OT) A W 69-61	N22 Minnesota H L 71-72 N24 Saint Martin's H L 76-83 N26 New Orleans H W 78-60 N29 San Francisco A L 63-65
N17 Colorado A L 67-75 N21 Montana Tech H W 69-55 N25 Texas-Pan Am A W 73-62 N28 Eastern Michigan (OT) H W 78-73	F03 UNLV H W F03 San Diego State H W F10 Wyoming A L F17 BYU A L	45-46 V 80-55 V 77-56 - 70-72 - 51-68	N26 Oklahoma State A L 49-82 N29 Drake A W 76-69 D01 Auburn A L 54-84 D04 Texas Southern H W 91-66	F01 Air Force A L 56-71 F04 San Diego State H L 81-85 F08 New Mexico H L 78-80 F15 Utah (OT) A W 69-61 F18 UNLV H L 72-80	N22 Minnesota H L 71-72 N24 Saint Martin's H L 76-83 N26 New Orleans H W 78-60 N29 San Francisco A L 63-65 D02 Nevada H L 76-82
N17 Colorado A L 67-75 N21 Montana Tech H W 69-55 N25 Texas-Pan Am A W 73-62 N28 Eastern Michigan (OT) H W 78-73 N20 Oregon State A W 64-50	F03 UNLV H W F03 San Diego State H W F10 Wyoming A L F17 BYU A L F19 Utah A L	45-46 V 80-55 V 77-56 - 70-72 - 51-68 - 45-67	N26 Oklahoma State A L 49-82 N29 Drake A W 76-69 D01 Auburn A L 54-84 D04 Texas Southern H W 91-66 D06 Gardner Webb H W 89-59	F01 Air Force A L 56-71 F04 San Diego State H L 81-85 F08 New Mexico H L 78-80 F15 Utah (OT) A W 69-61 F18 UNLV H L 72-80 F22 TCU H W 89-74	N22 Minnesota H L 71-72 N24 Saint Martin's H L 76-83 N26 New Orleans H W 78-60 N29 San Francisco A L 63-65 D02 Nevada H L 76-82 D06 Boise State A L 76-85
N17 Colorado A L 67-75 N21 Montana Tech H W 69-55 N25 Texas-Pan Am A W 73-62 N28 Eastern Michigan (OT) H W 78-73 N20 Oregon State A W 64-50	F03 UNLV H W F03 San Diego State H W F10 Wyoming A L F17 BYU A L F19 Utah A L	45-46 V 80-55 V 77-56 - 70-72 - 51-68 - 45-67 - 51-54	N26 Oklahoma State A L 49-82 N29 Drake A W 76-69 D01 Auburn A L 54-84 D04 Texas Southern H W 91-66 D06 Gardner Webb H W 89-59	F01 Air Force A L 56-71 F04 San Diego State H L 81-85 F08 New Mexico H L 78-80 F15 Utah (OT) A W 69-61 F18 UNLV H L 72-80 F22 TCU H W 89-74	N22 Minnesota H L 71-72 N24 Saint Martin's H L 76-83 N26 New Orleans H W 78-60 N29 San Francisco A L 63-65 D02 Nevada H L 76-82 D06 Boise State A L 76-85
N17 Colorado A L 67-75 N21 Montana Tech H W 69-55 N25 Texas-Pan Am A W 73-62 N28 Eastern Michigan (OT) H W 78-73 N20 Oregon State A W 64-50 N20 Utah State A W 64-61 N20 South Alabama A L 40-43	FO3 UNLV H W FO3 San Diego State H W F10 Wyoming A L F17 BYU A L F19 Utah A L F24 New Mexico H L	45-46 V 80-55 V 77-56 - 70-72 - 51-68 - 45-67 - 51-54 V 63-55	N26 Oklahoma State A L 49-82 N29 Drake A W 76-69 D01 Auburn A L 54-84 D04 Texas Southern H W 91-66 D06 Gardner Webb H W 89-59 D10 Colorado H L 78-84	F01 Air Force A L 56-71 F04 San Diego State H L 81-85 F08 New Mexico H L 78-80 F15 Utah (OT) A W 69-61 F18 UNLV H L 72-80 F22 TCU H W 89-74 F25 Wyoming A W 80-78	N22 Minnesota H L 71-72 N24 Saint Martin's H L 76-83 N26 New Orleans H W 78-60 N29 San Francisco A L 63-65 D02 Nevada H L 76-82 D06 Boise State A L 76-85 D10 Colorado A L 56-75
N17 Colorado A L 67-75 N21 Montana Tech H W 69-55 N25 Texas-Pan Am A W 73-62 N28 Eastern Michigan (OT) H W 78-73 N20 Oregon State A W 64-50 N20 Utah State A W 64-61 N20 South Alabarna A L 40-43 N20 Nebraska H W 75-49	FO3 UNLV H W FO3 San Diego State H W F10 Wyoming A L F17 BYU A L F19 Utah A L F24 New Mexico H L F26 Air Force H W	45-46 V 80-55 V 77-56 - 70-72 - 51-68 - 45-67 - 51-54 V 63-55 V 68-62	N26 Oklahoma State A L 49-82 N29 Drake A W 76-69 D01 Auburn A L 54-84 D04 Texas Southern H W 91-66 D06 Gardner Webb H W 89-59 D10 Colorado H L 78-84 D13 Denver A L 67-84	F01 Air Force A L 56-71 F04 San Diego State H L 81-85 F08 New Mexico H L 78-80 F15 Utah (OT) A W 69-61 F18 UNLV H L 72-80 F22 TCU H W 89-74 F25 Wyoming A W 80-78 M01 BYU A L 69-77	N22 Minnesota H L 71-72 N24 Saint Martin's H L 76-83 N26 New Orleans H W 78-60 N29 San Francisco A L 63-65 D02 Nevada H L 76-82 D06 Boise State A L 76-85 D10 Colorado A L 56-75 D14 Stanford H L 63-74
N17 Colorado A L 67-75 N21 Montana Tech H W 69-55 N25 Texas-Pan Am A W 73-62 U28 Eastern Michigan (OT) H W 78-73 Oregon State A W 64-61 D05 Utah State A W 64-61 D09 South Alabama A L 40-43 D12 Nebraska H W 75-49 D20 Denver H W 94-78	F03 UNLV H W F03 San Diego State H W F10 Wyoming A L F17 BYU A L F19 Utah A L F24 New Mexico H L F26 Air Force H W M01 UNLV A W	45-46 V 80-55 V 77-56 - 70-72 - 51-68 - 45-67 - 51-54 V 63-55 V 68-62 - 73-78	N26 Oklahoma State A L 49-82 N29 Drake A W 76-69 D01 Auburn A L 54-84 D04 Texas Southern H W 91-66 D06 Gardner Webb H W 78-84 D10 Colorado H L 67-84 D20 Stetson A W 79-70	F01 Air Force A L 56-71 F04 San Diego State H L 81-85 F08 New Mexico H L 78-80 F15 Utah (OT) A W 69-61 F18 UNLV H L 72-80 F22 TCU H W 89-74 F25 Wyoming A W 80-78 M01 BYU A L 69-77 M04 Air Force H L 59-63	N22 Minnesota H L 71-72 N24 Saint Martin's H L 76-83 N26 New Orleans H W 78-60 N29 San Francisco A L 63-65 D02 Nevada H L 76-85 D06 Boise State A L 56-75 D10 Colorado A L 56-75 D14 Stanford H L 63-74 D20 Denver A L 55-66
N17 Colorado A L 67-75 N21 Montana Tech H W 69-55 N25 Texas-Pan Am A W 73-62 N28 Eastern Michigan (OT) H W 78-73 N01 Oregon State A W 64-61 N05 Utah State A W 64-61 N09 South Alabama A L 40-43 N10 Nebraska H W 75-49 N20 Denver H W 79-43 N30 South Alabama H W 79-43	F03 UNLV H W F03 San Diego State H W F10 Wyoming A L F17 BYU A L F19 Utah A L F24 New Mexico H L F26 Air Force H W M01 UNLV A W M03 San Diego State A L	45-46 V 80-55 V 77-56 - 70-72 - 51-68 - 45-67 - 51-54 V 63-55 V 68-62 - 73-78	N26 Oklahoma State A L 49-82 N29 Drake A W 76-69 D01 Auburn A L 54-84 D04 Texas Southern H W 99-56 D06 Gardner Webb H L 78-84 D10 Colorado H L 67-84 D13 Deriver A L 67-84 D20 Stetson A W 79-70 D22 South Florida A W 66-65	F01 Air Force A L 56-71 F04 San Diego State H L 81-85 F08 New Mexico H L 78-80 F15 Utah (OT) A W 69-61 F18 UNLV H L 72-80 F22 TCU H W 89-74 F25 Wyoming A W 80-78 M01 BYU A L 69-77 M04 Air Force H L 59-63 M07 TCU N-MWC W 64-60	N22 Minnesota H L 71-72 N24 Saint Martin's H L 76-83 N26 New Orleans H W 78-60 N29 San Francisco A L 63-65 D02 Nevada H L 76-82 D06 Boise State A L 56-75 D10 Colorado A L 56-75 D14 Stanford H L 63-74 D20 Denver A L 55-66 D27 Hawaii A W 74-58
N17 Colorado A L 67-75 N21 Montana Tech H W 69-55 N25 Texas-Pan Am A W 73-62 N28 Eastern Michigan (OT) H W 78-73 N01 Oregon State A W 64-50 N02 South Alabama A L 40-43 N09 South Alabama A L 40-43 N01 Nebraska H W 75-49 N02 Denver H W 79-43 N03 South Alabama H W 66-49 N04 Nevada H W 66-49 N07 Tulsa A L 62-74	F03 UNLV H W F03 San Diego State H W F10 Wyoming A L F17 BYU A L F19 Utah A L F24 New Mexico H L F26 Air Force H W M01 UNLV A W M03 San Diego State A L M07 New Mexico N-MWC L 2001-02 (12-18)	45-46 V 80-55 V 77-56 - 70-72 - 51-68 - 45-67 - 51-54 V 63-55 V 63-55 V 63-62 - 73-78 - 65-76	N26 Oklahoma State A L 49-82 N29 Drake A W 76-69 D01 Auburn A L 54-84 D04 Texas Southern H W 91-66 D06 Gardner Webb H L 78-84 D10 Colorado H L 67-84 D13 Denver A L 67-84 D20 Stetson A W 66-65 D30 Purdue H W 71-69 J03 Pepperdine N W 91-65 J05 Montana State A L 75-82	F01 Air Force A L 56-71 F04 San Diego State H L 81-85 F08 New Mexico H L 78-80 F15 Utah (OT) A W 69-61 F18 UNLV H L 72-80 F22 TCU H W 89-74 F25 Wyoming A W 80-78 M01 BYU A L 69-77 M04 Air Force H L 59-63 M07 TCU N-MWC W 64-60 M09 San Diego State N-MWC L 52-64	N22 Minnesota H L 71-72 N24 Saint Martin's H L 76-83 N26 New Orleans H W 78-60 N29 San Francisco A L 63-65 D02 Nevada H L 76-82 D06 Boise State A L 56-75 D10 Colorado A L 56-75 D14 Stanford H L 56-74 D20 Denver A L 55-66 D27 Hawaii A W 74-58 D29 Vermont N W 82-76 D30 Buffalo N L 53-67 J03 TCU A L 67-81
N17 Colorado A L 67-75 N21 Montana Tech H W 69-55 N25 Texas-Pan Am A W 73-62 N28 Eastern Michigan (OT) H W 78-73 N201 Oregon State A W 64-60 N205 Utah State A W 64-61 N205 South Alabama A L 40-43 N207 Derver H W 75-49 N208 South Alabama H W 79-43 N209 Nevada H W 66-69 N209 Rice A L 60-68	F03	45-46 V 80-55 V 77-56 70-72 51-68 45-67 545-68 63-55 V 63-55 F 65-76 V 80-50 V 80-50	N26 Oklahoma State A L 49-82 N29 Drake A W 76-69 D01 Auburn A L 54-84 D04 Texas Southern H W 91-66 D06 Gardner Webb H L 78-84 D10 Colorado H L 67-84 D20 Stetson A W 76-76 D22 South Florida A W 67-76 D30 Purdue H W 71-69 J03 Pepperdine N W 91-65 J05 Montana State A L 75-82 J12 Air Force H L 57-65	F01 Air Force A L 56-71 F04 San Diego State H L 81-85 F08 New Mexico H L 78-80 F15 Utah (OT) A W 69-61 F18 UNLV H L 72-80 F22 TCU H W 89-74 F25 Wyoming A W 80-78 M01 BYU A L 59-77 M04 Air Force H L 59-63 M07 TCU N-MWC W 64-60 M09 San Diego State N-MWC L 52-64 2006-07 (17-13) N10 CSU-Pueblo H W 76-67	N22 Minnesota H L 71-72 N24 Saint Martin's H L 76-83 N26 New Orleans H W 78-60 N29 San Francisco A L 63-65 D02 Nevada H L 76-82 D06 Boise State A L 56-75 D14 Stanford H L 63-74 D20 Denver A L 56-76 D20 Denver A L 57-45 D29 Vermont N W 82-76 D30 Buffalo N L 53-67 J03 TCU A L 67-81 J10 BYU H L 60-86
N17 Colorado A L 67-75 N21 Montana Tech H W 69-55 N25 Texas-Pan Am A W 73-62 N28 Eastern Michigan (OT) H W 78-73 N201 Oregon State A W 64-50 N205 Utan State A W 64-61 N205 South Alabama A L 40-43 N201 Nebraska H W 75-49 N200 Denver H W 94-78 N30 South Alabama H W 79-43 N20 Nevada H W 66-49 N20 Tulsa A L 62-74 N20 Rice A L 60-63 N40 Rice A L 60-63 N40 Rice A L 60-63	F03 UNLV H W F03 San Diego State H W F10 Wyoming A L F17 BYU A L F19 Utah A L F24 New Mexico H L F26 Air Force H W M01 UNLV A W M03 San Diego State A L M07 New Mexico N-MWC L 2001-02 (12-18) N17 Montana Tech H W N20 Washington State A W	- 45-46 V 80-55 V 77-56 - 70-72 - 51-64 V 63-55 V 68-62 - 73-78 - 65-76 V 80-50 V 79-75	N26 Oklahoma State A L 49-82 N29 Drake A W 76-69 D01 Auburn A L 54-84 D04 Texas Southern H W 89-59 D10 Colorado H L 78-84 D13 Denver A L 67-84 D20 Stetson A W 79-70 D22 South Florida A W 76-69 D30 Purdue H W 71-69 J03 Pepperdine N W 91-65 J05 Montana State A L 75-82 J12 Air Force H L 57-65 J07 BYU A L 53-82	F01 Air Force A L 56-71 F04 San Diego State H L 81-85 F08 New Mexico H L 78-80 F15 Utah (OT) A W 69-61 F18 UNLV H L 72-80 F22 TCU H W 89-74 F25 Wyoming A W 80-78 M01 BYU A L 69-77 M04 Air Force H L 59-63 M07 TCU N-MWC W 64-60 M09 San Diego State N-MWC L 52-64 2006-07 (17-13) N L 82-87 N10 CSU-Pueblo H W 76-67 N14 Baylor (OT) N L 82-87	N22 Minnesota H L 71-72 N24 Saint Martin's H L 76-83 N26 New Orleans H W 78-60 N29 San Francisco A L 63-65 D02 Nevada H L 76-82 D06 Boise State A L 56-75 D10 Colorado A L 56-75 D14 Stanford H L 63-74 D20 Denver A L 55-66 D27 Hawaii A W 74-58 D29 Vermont N W 82-76 D30 Buffalo N L 53-67 D30 TCU A L 67-81 J10 BYU H L 60-86 J14 UNLV H W 71-69
N17 Colorado A L 67-75 N21 Montana Tech H W 69-55 N25 Texas-Pan Am A W 73-62 N28 Eastern Michigan (OT) H W 78-73 Oregon State A W 64-61 OD5 Utah State A W 64-61 OD9 South Alabama A L 40-43 O12 Nebraska H W 75-49 O20 Denver H W 66-49 O30 South Alabama H W 66-74 Nevada H W 66-74 O9 Rice A L 60-63 OH SWIU H W 73-62 OH SWIU H W 73-62 OH SWIU SWIU SWIU SWIU SWIU	F03	- 45-46 V 80-55 V 77-56 - 70-72 - 51-67 - 45-67 - 51-54 V 63-55 V 68-62 - 73-78 - 65-76 V 80-50 V 79-75 V 66-48	N26 Oklahoma State A L 49-82 N29 Drake A W 76-69 D01 Auburn A L 54-84 D04 Texas Southern H W 91-66 D06 Gardner Webb H W 89-59 D10 Colorado H L 67-84 D13 Derwer A W 79-70 D20 Stetson A W 66-65 D30 Purdue H W 71-69 J03 Pepperdine N W 91-65 J05 Montana State A L 57-82 J12 Air Force H L 57-85 J07 BYU A L 53-82 J19 Utah L 49-67	F01 Air Force A L 56-71 F04 San Diego State H L 81-85 F08 New Mexico H L 78-80 F15 Utah (OT) A W 69-61 F18 UNLV H L 72-80 F22 TCU H W 89-74 F25 Wyoming A L 69-77 M01 BYU A L 69-77 M04 Air Force H L 59-63 M07 TCU N-MWC W 64-60 M09 San Diego State N-MWC L 52-64 2006-07 (17-13) N L 82-87 N15 Rice N L 61-70	N22 Minnesota H L 71-72 N24 Saint Martin's H L 76-83 N26 New Orleans H W 78-60 N29 San Francisco A L 63-65 D02 Nevada H L 76-82 D06 Boise State A L 56-75 D10 Colorado A L 56-75 D14 Stanford H L 63-74 D20 Denver A L 55-66 D27 Hawaii A W 74-58 D29 Vermont N W 82-76 D30 Buffalo N L 53-67 D30 TCU A L 67-81 J10 BYU H L 60-86 J14 UNLV H W 71-69 J17 Utah L 66-82
N17 Colorado A L 67-75 N21 Montana Tech H W 69-55 N25 Texas-Pan Am A W 73-62 N28 Eastern Michigan (OT) H W 78-73 Oregon State A W 64-61 OD5 Utah State A W 64-61 OD9 South Alabama A L 40-43 OD2 Denver H W 75-49 OD2 Denver H W 79-43 OD2 Nevada H W 66-49 OD2 Tulsa A L 60-63 H SMU H W 73-62 MU TUL 89-92 H W 91-83 Myoming H W 91-83 H W 91-83	F03 UNLV H W F03 San Diego State H W F10 Wyoming A L F17 BYU A L F19 Utah A L F24 New Mexico H L F26 Air Force H W M01 UNLV A W M03 San Diego State A L M07 New Mexico N-MWC L 2001-02 (12-18) N17 Montana Tech H W N20 Washington State A W N20 Washington State A W N23 South Carolina State N W	- 45-46 V 80-55 V 77-56 - 70-72 - 51-68 - 45-67 V 63-55 V 68-62 - 73-78 - 65-76 V 80-50 V 79-75 V 66-48 V 61-59	N26 Oklahoma State A L 49-82 N29 Drake A W 76-69 D01 Auburn A L 54-84 D04 Texas Southern H W 91-65 D06 Gardner Webb H W 89-59 D10 Colorado H L 67-84 D13 Dernver A L 67-84 D20 Stetson A W 79-70 D22 South Florida A W 66-65 D30 Purdue H W 71-69 J03 Pepperdine N W 91-65 J05 Montana State A L 75-82 J07 BYU A L 53-82 J19 Utah A L 49-67 J24 San Diego State (20T) H W 92-82	F01 Air Force A L 56-71 F04 San Diego State H L 81-85 F08 New Mexico H L 78-80 F15 Utah (OT) A W 69-61 F18 UNLV H L 72-80 F22 TCU H W 89-74 F25 Wyoming A W 80-78 M01 BYU A L 69-77 M04 Air Force H L 59-63 M07 TCU N-MWC W 64-60 M09 San Diego State N-MWC L 52-64 2006-07 (17-13) N10 CSU-Pueblo H W 76-67 N14 Baylor (OT) N L 82-87 N15 Rice N L 61-70 N18 Montana State H W 74-56	N22 Minnesota H L 71-72 N24 Saint Martin's H L 76-83 N26 New Orleans H W 78-60 N29 San Francisco A L 63-65 D02 Nevada H L 76-82 D10 Colorado A L 56-75 D14 Stanford H L 63-74 D20 Denver A L 55-66 D27 Hawaii A W 74-58 D29 Vermont N W 82-76 D30 Buffalo N L 53-67 J03 TCU A L 67-81 J10 BYU H L 60-86 J14 UNLV H W 71-69 J17 Utah A L 66-82 J20 Air Force H W 67-56
N17 Colorado A L 67-75 N21 Montana Tech H W 69-55 N25 Texas-Pan Am A W 73-62 N28 Eastern Michigan (OT) H W 78-73 Negoria A W 64-61 Noor Orogon State A W 64-61 Noor South Alabama A L 40-43 Noor Denver H W 79-43 Noor Nevada H W 79-43 Noor Nevada H W 66-49 Noor Noor A L 60-63 Noor Rice A L 60-63 Noor Noor H W 73-62 Noor Noor H W 79-43 Noor Noor H W 79-43 Noor Noor H W 66-49 Noor <	F03	45-46 V 80-55 V 77-56 70-72 51-68 45-67 V 63-55 V 68-62 73-78 65-76 V 80-50 V 79-75 V 66-48 V 61-59 69-72	N26 Oklahoma State A L 49-82 N29 Drake A W 76-69 D01 Auburn A L 54-84 D04 Texas Southern H W 91-66 D06 Gardner Webb H W 89-59-8 D10 Colorado H L 67-84 D13 Derwer A L 67-84 D20 Stetson A W 79-70 D22 South Florida A W 6-65 D30 Purdue H W 71-69 J03 Pepperdine N W 91-65 J05 Montana State A L 75-82 J12 Air Force H L 57-62 J19 Utah A L 49-67 J24 San Diego State (2011) H W 92-82 J25 UNLV (077) H W 9	F01	N22 Minnesota H L 71-72 N24 Saint Martin's H L 76-83 N26 New Orleans H W 78-60 N29 San Francisco A L 63-65 D02 Nevada H L 76-82 D06 Boise State A L 56-75 D10 Colorado A L 56-75 D14 Stanford H L 63-74 D20 Denver A L 55-66 D27 Hawaii A W 74-58 D29 Vermont N W 82-76 D30 Buffalo N L 53-67 J10 BYU H L 67-81 J11 UNLV H W 71-69 J17 Utah A L 66-82 J20 Air Force H W 67-56
N17 Colorado A L 67-75 N21 Montana Tech H W 69-55 N25 Texas-Pan Am A W 73-62 N28 Eastern Michigan (OT) H W 78-73 N20 Oregon State A W 64-61 N20 South Alabarna A L 40-43 N20 Denver H W 75-49 N20 Denver H W 79-43 N20 Nevada H W 76-49 N20 Nevada H W 73-62 N20 Nevada H W 73-62 N20 Nevada H L 68-74 N20 H W 73-62 N20	F03 UNLV H W F03 San Diego State H W F10 Wyoming A L F17 BYU A L F19 Utah A L F24 New Mexico H L F26 Air Force H W M01 UNLV A L M03 San Diego State A L M07 New Mexico N-WUC L 2001-02 (12-18) N17 Montana Tech H W N20 Washington State A W N20 Washington State A W N23 South Carolina State N W N24 Hawaii N L N25 Weber State N L N29 Gardner Webb A L	45-46 V 80-55 V 77-56 70-72 51-68 45-67 V 63-55 V 68-62 73-78 65-76 V 80-50 V 79-75 V 66-48 V 61-59 69-72 54-56	N2 Oklahoma State A L 49-82 N29 Drake A W 76-69 D01 Auburn A L 54-84 D04 Texas Southern H W 91-66 D06 Gardner Weeb H W 89-59 D10 Colorado H W 78-84 D20 Denver A W 79-70 D22 South Florida A W 79-70 D23 Purdue H W 71-69 J03 Pepperdine N W 91-65 J03 Pepperdine N W 91-65 J04 Air Force H W 75-82 J12 Air Force H L 57-62 J07 BYU A L 49-67 J12 San Diego State (20T) H W 92-82 J24 UNLV (0T) H W 75-74 </td <td>F01 Air Force A L 56-71 F04 San Diego State H L 81-85 F08 New Mexico H L 78-80 F15 Utah (OT) A W 69-61 F18 UNLV H L 72-80 F22 TCU H W 89-74 F25 Wyoming A W 80-78 M01 BYU A L 69-77 M04 Air Force H L 59-63 M07 TCU N-MWC W 64-60 M09 San Diego State N-MWC L 52-64 2006-07 (17-13) N L 82-87 N14 Baylor (OT) N L 82-87 N15 Rice N L 61-70 N18 Montana State H W 74-56 N20 Boise State H W 81-73</td> <td>N22 Minnesota H L 71-72 N24 Saint Martin's H L 76-83 N26 New Orleans H W 78-60 N29 San Francisco A L 63-65 D02 Nevada H L 76-82 D06 Boise State A L 76-85 D10 Colorado A L 63-74 D20 Denver A L 55-66 D27 Hawaii A W 74-58 D29 Vermont N W 82-76 D30 Buffalo N L 53-67 J03 TCU A L 67-81 J10 BYU H L 60-81 J14 UNLV H W 71-69 J17 Utah A L 66-82 J20 Air Force H W 67-56 <t< td=""></t<></td>	F01 Air Force A L 56-71 F04 San Diego State H L 81-85 F08 New Mexico H L 78-80 F15 Utah (OT) A W 69-61 F18 UNLV H L 72-80 F22 TCU H W 89-74 F25 Wyoming A W 80-78 M01 BYU A L 69-77 M04 Air Force H L 59-63 M07 TCU N-MWC W 64-60 M09 San Diego State N-MWC L 52-64 2006-07 (17-13) N L 82-87 N14 Baylor (OT) N L 82-87 N15 Rice N L 61-70 N18 Montana State H W 74-56 N20 Boise State H W 81-73	N22 Minnesota H L 71-72 N24 Saint Martin's H L 76-83 N26 New Orleans H W 78-60 N29 San Francisco A L 63-65 D02 Nevada H L 76-82 D06 Boise State A L 76-85 D10 Colorado A L 63-74 D20 Denver A L 55-66 D27 Hawaii A W 74-58 D29 Vermont N W 82-76 D30 Buffalo N L 53-67 J03 TCU A L 67-81 J10 BYU H L 60-81 J14 UNLV H W 71-69 J17 Utah A L 66-82 J20 Air Force H W 67-56 <t< td=""></t<>
N17 Colorado A L 67-75 N21 Montana Tech H W 69-55 N25 Texas-Pan Am A W 73-62 N28 Eastern Michigan (OT) H W 78-73 N01 Oregon State A W 64-61 N09 South Alabarna A L 40-43 N012 Nebraska H W 75-49 N02 Denver H W 79-43 N02 Nevada H W 76-49 N07 Tulsa A L 62-74 N8 Rice A L 60-63 NMU H W 73-62 NW Myoming H W 99-83 NW Neveral H W 99-76 NW Neveral H W 99-76 Neveral H W 99-76 Neveral H <t< td=""><td> F03 UNLV</td><td>- 45-46 V 80-55 V 77-56 - 70-72 - 51-68 V 63-55 V 68-62 - 73-78 - 65-76 V 80-50 V 79-75 V 66-48 V 61-59 - 69-72 - 54-56 - 58-66</td><td>N2 Oklahoma State A L 49-82 N29 Drake A W 76-69 D01 Auburn A L 54-84 D04 Texas Southern H W 91-66 D06 Gardner Webb H W 89-59 D10 Colorado H W 78-84 D13 Denver A W 79-70 D22 South Florida A W 79-70 D22 South Florida A W 79-70 D30 Perperdine H W 71-69 J03 Pepperdine N W 71-69 J04 Air Force H W 75-82 J07 BYU A L 53-82 J19 Utah A L 49-62 J24 San Diego State (20T) H W 98-83 J25 UNLV (07T) H W 75-7</td><td> F01</td><td>N22 Minnesota H L 71-72 N24 Saint Martin's H L 76-83 N26 New Orleans H W 78-60 N29 San Francisco A L 63-65 D02 Nevada H L 76-82 D06 Boise State A L 76-85 D10 Colorado A L 63-74 D14 Stanford H L 63-74 D20 Denver A L 55-66 D27 Hawaii A W 74-58 D29 Vermont N W 82-76 D30 Buffalo N L 53-67 J03 TCU A L 67-81 J10 BYU H L 60-86 J14 UNLV H W 71-58 J20 Air Force H W 67-56</td></t<>	F03 UNLV	- 45-46 V 80-55 V 77-56 - 70-72 - 51-68 V 63-55 V 68-62 - 73-78 - 65-76 V 80-50 V 79-75 V 66-48 V 61-59 - 69-72 - 54-56 - 58-66	N2 Oklahoma State A L 49-82 N29 Drake A W 76-69 D01 Auburn A L 54-84 D04 Texas Southern H W 91-66 D06 Gardner Webb H W 89-59 D10 Colorado H W 78-84 D13 Denver A W 79-70 D22 South Florida A W 79-70 D22 South Florida A W 79-70 D30 Perperdine H W 71-69 J03 Pepperdine N W 71-69 J04 Air Force H W 75-82 J07 BYU A L 53-82 J19 Utah A L 49-62 J24 San Diego State (20T) H W 98-83 J25 UNLV (07T) H W 75-7	F01	N22 Minnesota H L 71-72 N24 Saint Martin's H L 76-83 N26 New Orleans H W 78-60 N29 San Francisco A L 63-65 D02 Nevada H L 76-82 D06 Boise State A L 76-85 D10 Colorado A L 63-74 D14 Stanford H L 63-74 D20 Denver A L 55-66 D27 Hawaii A W 74-58 D29 Vermont N W 82-76 D30 Buffalo N L 53-67 J03 TCU A L 67-81 J10 BYU H L 60-86 J14 UNLV H W 71-58 J20 Air Force H W 67-56
N17 Colorado A L 67-75 N21 Montana Tech H W 69-55 N25 Texas-Pan Am A W 73-62 N28 Eastern Michigan (OT) H W 78-73 N01 Oregon State A W 64-50 N05 South Alabama A L 40-43 N012 Nebraska H W 75-49 N02 Denver H W 94-78 N03 South Alabama H W 79-43 N04 Nevada H W 79-43 N05 Nevada H W 66-49 N07 Tulsa A L 60-63 N14 SMU H W 73-62 N09 Rice A L 60-63 N14 SMU H W 73-62 N14 SMU H W 73-62 N14 SMU H W 73-62 N15 NMU H W 73-62 N16 TCU (OT) H L 89-92 N17 Tulsa A L 60-63 N18 NMU H W 73-62 N19 NMU H W 73-62 NMU H W 91-83 NMU H W 91-83 NMU H W 91-83 NMU H W 93-76 NMU H W 64-55 NMU H W 71-64	F03	- 45-46 V 80-55 V 77-56 - 70-72 - 51-68 V 63-55 V 68-62 - 73-78 - 65-76 V 80-50 V 79-75 V 66-48 V 61-59 - 69-72 - 54-56 - 58-66 - 70-75	N2 Oklahoma State A L 49-82 N29 Drake A W 76-69 D01 Auburn A L 54-84 D04 Texas Southern H W 91-66 D06 Gardner Webb H W 89-59 D10 Colorado H L 78-84 D13 Denver A U 79-80 D20 Stetson A W 66-65 D30 Purdue H W 71-69 J03 Pepperdine N W 91-65 J03 Pepperdine N W 91-65 J04 Air Force H L 57-65 J07 BYU A L 57-82 J19 Utah A L 49-67 J24 San Diego State (20T) H W 89-83 J31 Wyoming (0T) H W 89-83	F01 Air Force A L 56-71 F04 San Diego State H L 78-80 F08 New Mexico H L 78-80 F15 Utah (OT) A W 69-61 F18 UNLV H L 72-80 F22 TCU H W 89-74 F25 Wyoming A L 69-77 M01 BYU A L 69-77 M04 Air Force H L 59-63 M07 TCU N-MWC W 64-60 M09 San Diego State N-MWC L 52-64 2006-07 (17-13) N10 CSU-Pueblo H W 76-67 N14 Baylor (OT) N L 82-87 N15 Rice N L 61-70 N18 Montana State H W 76-50 N29 Denver A	N22 Minnesota H L 71-72 N24 Saint Martin's H L 76-83 N26 New Orleans H W 78-60 N29 San Francisco A L 63-65 D02 Nevada H L 76-82 D06 Boise State A L 56-75 D10 Colorado A L 56-75 D14 Stanford H L 63-74 D20 Denver A L 55-66 D27 Hawaii A W 74-58 D29 Vermont N W 82-76 D30 Buffalo N L 53-67 J03 TCU A L 67-81 J10 BYU H L 60-86 J14 UNLV H W 71-69 J17 Utah A L 66-82 <td< td=""></td<>
N17 Colorado A L 67-75 N21 Montana Tech H W 69-55 N25 Texas-Pan Am A W 73-62 N28 Eastern Michigan (OT) H W 78-73 N28 Eastern Michigan (OT) H W 64-50 N010 Oregon State A W 64-61 N010 South Alabama A L 40-43 N012 Nebraska H W 75-49 N020 Denver H W 66-49 Nevada H W 66-49 Nevada H W 66-74 N09 Rice A L 60-63 NU TULS H W 73-62 NU Myoming H W 93-76 NU Myoming H W 94-83 NU Myoming H W 93-76 NU	F03	- 45-46 V 80-55 V 77-56 - 70-72 - 51-64 V 63-55 V 68-62 - 73-78 - 65-76 V 80-50 V 79-75 V 66-48 V 61-59 - 69-72 - 54-56 - 70-75 - 79-88	N26 Oklahoma State A L 49-82 N29 Drake A W 76-69 D01 Auburn A L 54-84 D04 Texas Southern H W 91-65 D06 Gardner Webb H W 89-59 D10 Colorado H W 78-84 D13 Denver A W 79-70 D22 Stetson A W 66-65 D30 Purdue H W 71-69 J03 Pepperdine H W 91-65 J04 Pepperdine H W 91-65 J05 Montana State H L 57-68 J07 BYU A L 57-82 J19 Utah A L 49-67 J24 San Diego State (2011) H W 92-82 J25 UNLV (017) H W 92-82	F01 Air Force A L 56-71 F04 San Diego State H L 81-85 F08 New Mexico H L 78-80 F15 Utah (OT) A W 69-61 F18 UNLV H L 72-80 F22 TCU H W 89-74 F25 Wyoming A W 80-78 M01 BYU A L 69-77 M04 Air Force H L 59-63 M07 TCU N-MWC W 64-60 M09 San Diego State N-MWC L 52-64 2006-07 (17-13) N10 CSU-Pueblo H W 76-67 N14 Baylor (OT) N L 82-87 N15 Rice N L 61-70 N18 Montana State H W 74-56 N20 Boise State H	N22 Minnesota H L 71-72 N24 Saint Martin's H L 76-83 N26 New Orleans H W 78-60 N29 San Francisco A L 63-65 D02 Nevada H L 76-85 D06 Boise State A L 56-75 D10 Colorado A L 56-75 D14 Stanford H L 63-74 D20 Denver A L 55-66 D27 Hawaii A W 74-58 D29 Vermont N W 82-76 D30 Buffalo N L 53-67 D30 Buffalo N L 57-67 J303 TCU A L 67-81 J10 BYU H W 71-69 J17 Utah A L 66-82
N17 Colorado A L 67-75 N21 Montana Tech H W 69-55 N25 Texas-Pan Am A W 73-62 N28 Eastern Michigan (OT) H W 78-73 Oregon State A W 64-61 N00 Utah State A W 64-61 N00 South Alabama A L 40-43 N02 Denver H W 75-49 Nevada H W 66-49 Nevada H W 66-74 N09 Rice A L 60-63 NU SMU H W 73-62 NU TOU (OT) H L 89-92 NU Numing H W 93-76 NU Numing H W 93-76 Numing H W 64-55 Numing H W 77-64	F03	- 45-46 V 80-55 V 77-56 - 70-72 - 51-67 - 51-54 V 63-55 V 68-62 - 73-78 - 65-76 V 80-50 V 79-75 V 66-48 V 61-59 - 69-72 - 54-56 - 58-66 - 70-75 - 79-88 V 74-61	N26 Oklahoma State A L 49-82 N29 Drake A W 76-69 D01 Auburn A L 54-84 D04 Texas Southern H W 91-66 D06 Gardner Webb H W 89-59 D10 Colorado H L 67-84 D13 Derwer A W 79-70 D22 Stetson A W 66-65 D30 Purdue H W 71-69 J03 Pepperdine N W 91-65 J05 Montana State A L 57-65 J07 BYU A L 57-82 J12 Air Force H W 92-82 J24 San Diego State (20T) H W 92-82 J25 UNLV (0T) H W 75-74 J26 UNLV (0T) H W 75-74 <td>F01 Air Force A L 56-71 F04 San Diego State H L 81-85 F08 New Mexico H L 78-80 F15 Utah (OT) A W 69-61 F18 UNLV H L 72-80 F22 TCU H W 89-74 F25 Wyoming A W 80-78 M01 BYU A L 69-77 M04 Air Force H L 59-63 M07 TCU N-MWC W 64-60 M09 San Diego State N-MWC L 52-64 2006-07 (17-13) N10 CSU-Pueblo H W 76-67 N14 Baylor (OT) N L 82-87 N15 Rice N L 61-70 N18 Montana State H W 74-56 N20 Boise State H</td> <td>N22 Minnesota H L 71-72 N24 Saint Martin's H L 76-83 N26 New Orleans H W 78-60 N29 San Francisco A L 63-65 D02 Nevada H L 76-85 D06 Boise State A L 56-75 D10 Colorado A L 56-75 D14 Stanford H L 63-74 D20 Denver A L 55-66 D27 Hawaii A W 74-58 D29 Vermont N W 82-76 D30 Buffalo N L 53-67 J03 TCU A L 67-81 J10 BYU H L 60-86 J14 UNLV H W 71-69 J17 Utah A L 66-82 <td< td=""></td<></td>	F01 Air Force A L 56-71 F04 San Diego State H L 81-85 F08 New Mexico H L 78-80 F15 Utah (OT) A W 69-61 F18 UNLV H L 72-80 F22 TCU H W 89-74 F25 Wyoming A W 80-78 M01 BYU A L 69-77 M04 Air Force H L 59-63 M07 TCU N-MWC W 64-60 M09 San Diego State N-MWC L 52-64 2006-07 (17-13) N10 CSU-Pueblo H W 76-67 N14 Baylor (OT) N L 82-87 N15 Rice N L 61-70 N18 Montana State H W 74-56 N20 Boise State H	N22 Minnesota H L 71-72 N24 Saint Martin's H L 76-83 N26 New Orleans H W 78-60 N29 San Francisco A L 63-65 D02 Nevada H L 76-85 D06 Boise State A L 56-75 D10 Colorado A L 56-75 D14 Stanford H L 63-74 D20 Denver A L 55-66 D27 Hawaii A W 74-58 D29 Vermont N W 82-76 D30 Buffalo N L 53-67 J03 TCU A L 67-81 J10 BYU H L 60-86 J14 UNLV H W 71-69 J17 Utah A L 66-82 <td< td=""></td<>
117 Colorado A L 67-75 121 Montana Tech H W 69-55 125 Texas-Pan Am A W 73-62 128 Eastern Michigan (OT) H W 78-73 128 Eastern Michigan (OT) H W 64-61 100 Utah State A W 64-61 109 South Alabama A L 40-43 112 Nebraska H W 75-49 120 Denver H W 94-78 130 South Alabama H W 79-43 120 Newada H W 66-49 127 Tulsa A L 60-63 14 SMU H W 73-62 16 TCU (OT) H L 89-92 23 Wyoming H W 91-83 28 Air Force A W 93-76	F03	- 45-46 V 80-55 V 77-56 - 70-72 - 51-68 - 45-67 V 63-55 V 68-62 - 73-78 - 65-76 V 80-50 V 79-75 V 66-48 V 61-59 - 69-72 - 54-56 - 70-75 - 79-88 V 74-61 V 80-62	N26 Oklahoma State A L 49-82 N29 Drake A W 76-69 D01 Auburn A L 54-84 D04 Texas Southern H W 91-66 D06 Gardner Webb H W 89-59 D10 Colorado H L 67-84 D13 Derwer A L 67-84 D20 Stetson A W 79-70 D22 South Florida A W 66-65 D30 Purdue H W 71-69 J03 Pepperdine N W 91-65 J05 Montana State A L 75-82 J12 Air Force H L 57-82 J19 Utah A L 53-82 J19 Utah A L 53-82 J19 Utah H W 92-82 <	F01 Air Force A L 56-71 F04 San Diego State H L 81-85 F08 New Mexico H L 78-80 F15 Utah (OT) A W 69-61 F18 UNLV H L 72-80 F22 TCU H W 89-74 F25 Wyoming A W 80-78 M01 BYU A L 69-77 M04 Air Force H L 59-63 M07 TCU N-MWC W 64-60 M09 San Diego State N-MWC L 52-64 2006-07 (17-13) N10 CSU-Pueblo H W 76-67 N14 Baylor (OT) N L 82-87 N15 Rice N L 61-70 N18 Montana State H W 74-56 N29 Denver A	N22 Minnesota H L 71-72 N24 Saint Martin's H L 76-83 N26 New Orleans H W 78-60 N29 San Francisco A L 63-65 D02 Nevada H L 76-85 D06 Boise State A L 56-75 D10 Colorado A L 56-75 D11 Stanford H L 63-74 D20 Denver A L 55-66 D27 Hawaii A W 74-58 D29 Vermont N W 82-76 D30 Buffalo N L 53-61 J03 TCU A L 67-81 J10 BYU H L 60-86 J14 UNLV H W 71-69 J20 Air Force H W 67-56
177 Colorado	F03	- 45-46 V 80-55 V 77-56 - 70-72 - 51-68 - 45-67 V 63-55 V 68-62 - 73-78 - 65-76 V 80-50 V 79-75 V 66-48 V 61-59 - 69-72 - 54-56 - 70-75 - 79-88 V 74-61 V 80-62 V 92-71	N2 Oklahoma State A L 49-82 N29 Drake A W 76-69 D01 Auburn A L 54-84 D04 Texas Southern H W 91-66 D06 Gardner Webb H W 89-59-8 D10 Colorado H L 67-84 D13 Derwer A L 67-84 D20 Stetson A W 79-70 D22 South Florida A W 79-70 D30 Purdue H W 71-69 J03 Pepperdine N W 91-65 J05 Montana State A L 75-82 J12 Air Force H L 49-67 J24 San Diego State (2011) H W 92-82 J25 J19 Utah H W 92-82 J26 UNLV (07) H	F01 Air Force A L 56-71 F04 San Diego State H L 81-85 F08 New Mexico H L 78-80 F15 Utah (OT) A W 69-61 F18 UNLV H L 72-80 F22 TCU H W 89-74 F25 Wyoming A W 80-78 M01 BYU A L 69-77 M04 Air Force H L 59-63 M07 TCU N-MWC W 64-60 M09 San Diego State N-MWC L 52-64 2006-07 (17-13) N10 CSU-Pueblo H W 76-67 N14 Baylor (OT) N L 82-87 N15 Rice N L 61-70 N18 Montana State H W 74-56 N20 Boise State H	N22 Minnesota H L 71-72 N24 Saint Martin's H L 76-83 N26 New Orleans H W 78-60 N29 San Francisco A L 63-65 D02 Nevada H L 76-82 D06 Boise State A L 56-75 D10 Colorado A L 56-75 D14 Stanford H L 63-74 D20 Denver A L 55-66 D27 Hawaii A W 74-58 D29 Vermont N W 82-76 D30 Buffalo N L 53-67 J03 TCU A L 67-81 J14 UNLV H W 71-69 J14 UNLV H W 71-69 J24 Wyoming A L 50-68
N17 Colorado A L 67-75 N21 Montana Tech H W 69-55 N25 Texas-Pan Am A W 73-62 N28 Eastern Michigan (OT) H W 78-73 N01 Oregon State A W 64-61 N05 Utah State A W 64-61 N09 South Alabama A L 40-43 N01 Nebraska H W 75-49 N02 Denver H W 79-43 N02 Nevada H W 79-43 N02 Nevada H W 73-62 N03 South Alabama H W 73-62 N04 Nevada H W 73-43 N07 Tulsa A L 62-74 N08 Nice A L 60-63 N01 SMU H W 91-83	F03	- 45-46 V 80-55 V 77-56 - 70-72 - 51-68 - 45-67 V 63-55 V 68-62 - 73-78 - 65-76 V 80-50 V 79-75 V 66-48 V 61-59 - 69-72 - 54-56 - 70-78 V 74-61 V 80-62 V 74-61 V 80-62 V 92-71 - 53-68	N2 Oklahoma State A L 49-82 N29 Drake A W 76-69 D01 Auburn A L 54-84 D04 Texas Southern H W 91-66 D06 Gardner Weeh H W 89-59 D10 Colorado H W 78-84 D13 Derwer A L 67-84 D20 Stetson A W 79-70 D22 South Florida A W 79-70 D30 Perperdine H W 71-69 J03 Pepperdine H W 71-69 J04 Air Force H W 75-82 J12 Air Force H W 75-82 J19 Utah A L 49-67 J24 San Diego State (2017) H W 75-74 F02 Air Force A L 51-6	F01 Air Force A L 56-71 F04 San Diego State H L 81-85 F08 New Mexico H L 78-80 F15 Utah (OT) A W 69-61 F18 UNLV H L 72-80 F22 TCU H W 89-74 F25 Wyoming A W 80-78 M01 BYU A L 69-77 M04 Air Force H L 59-63 M07 TCU N-MWC W 64-60 M09 San Diego State N-MWC L 52-64 2006-07 (17-13) N10 CSU-Pueblo H W 76-67 N14 Baylor (OT) N L 82-87 N15 Rice N L 61-70 N18 Montana State H W 75-66 N29 Denver A	N22 Minnesota H L 71-72 N24 Saint Martin's H L 76-83 N26 New Orleans H W 78-60 N29 San Francisco A L 63-65 D02 Nevada H L 76-82 D06 Boise State A L 76-75 D10 Colorado A L 56-75 D14 Stanford H L 63-74 D20 Denver A L 55-66 D27 Hawaii A W 74-58 D29 Vermont N W 82-76 D30 Buffalo N L 53-67 J30 TCU A L 67-81 J11 UNLV H W 67-81 J24 Wyoming A L 76-8 J24 Wyoming A L 50-68
N17 Colorado A L 67-75 N21 Montana Tech H W 69-55 N25 Texas-Pan Am A W 73-62 N28 Eastern Michigan (OT) H W 78-73 N00 Oregon State A W 64-61 N05 Utah State A W 64-61 N09 South Alabama A L 40-43 N01 Nebraska H W 75-49 N02 Denver H W 79-43 N02 Nevada H W 79-43 N02 Nevada H W 73-62 N03 South Alabama H W 73-62 N04 NEVAGA H W 73-62 N07 Tulsa A L 62-74 N09 Mice A L 89-92 N2 Myoming H W 93-76	F03	- 45-46 V 80-55 V 77-56 - 70-72 - 51-68 V 63-55 V 68-62 - 73-78 - 65-76 V 80-50 V 79-75 V 66-48 V 61-59 - 69-72 - 54-56 - 70-75 - 79-88 V 74-61 V 80-62 V 80-62 V 92-71 - 53-68 V 80-64	N2 Oklahoma State A L 49-82 N29 Drake A W 76-69 D01 Auburn A L 54-84 D04 Texas Southern H W 91-66 D06 Gardner Weebh H W 89-59 D10 Colorado H W 78-84 D13 Denver A W 79-70 D22 Sutth Florida A W 79-70 D22 South Florida A W 79-70 D30 Perperdine H W 71-69 J03 Pepperdine H W 75-82 J12 Air Force H W 75-82 J12 Air Force H W 92-82 J24 San Diego State (20T) H W 92-82 J24 UNLV (0T) H W 75-74 F07 New Mexico A L	F01 Air Force A L 56-71 F04 San Diego State H L 81-85 F08 New Mexico H L 78-80 F15 Utah (OT) A W 69-61 F18 UNLV H L 72-80 F22 TCU H W 89-74 F25 Wyoming A W 80-78 M01 BYU A L 69-77 M04 Air Force H L 59-63 M07 TCU N-MWC W 64-60 M09 San Diego State N-MWC L 52-64 2006-07 (17-13) N10 CSU-Pueblo H W 76-67 N14 Baylor (OT) N L 82-87 N15 Rice N L 61-70 N18 Morthana State H W 67-50 N29 Denver A	N22 Minnesota H L 71-72 N24 Saint Martin's H L 76-83 N26 New Orleans H W 78-60 N29 San Francisco A L 63-65 D02 Nevada H L 76-82 D06 Boise State A L 76-85 D10 Colorado A L 56-75 D14 Stanford H L 63-74 D20 Denver A L 55-66 D27 Hawaii A W 74-58 D29 Vermont N W 82-76 D30 Buffalo N L 53-67 J03 TCU A L 67-81 J10 BYU H L 60-86 J14 UNLV H W 71-69 J24 Wyoming A L 50-68
Normal N	F03	- 45-46 V 80-55 V 77-56 - 70-72 - 51-64 V 63-55 V 68-62 - 73-78 - 65-76 V 80-50 V 79-75 V 66-48 V 61-59 - 69-72 - 54-56 - 79-88 V 74-61 V 80-61 V 92-71 V 92-71 - 53-68 V 92-71 - 53-68 V 92-95	N2 Oklahoma Statle A L 49-82 N29 Drake A W 76-69 D01 Auburn A L 54-84 D04 Texas Southern H W 91-65 D06 Gardner Webb H W 78-84 D10 Colorado H L 67-84 D13 Denver A W 79-70 D22 Stetson A W 66-65 D30 Purdue H W 71-69 D40 Pepperdine N W 91-65 D40 BYU A L 57-65 J02 BYU A L 57-65 J24 Mir Force H W 92-82 J25 UNLV (OT) H W 92-82 J26 UNLV (OT) H W 57-63 F07 New Mexico A L 51-63	F01 Air Force A L 56-71 F04 San Diego State H L 78-80 F08 New Mexico H L 78-80 F15 Utah (OT) A W 69-61 F18 UNLV H L 72-80 F22 TCU H W 80-78 M01 BYU A L 69-77 M04 Air Force H L 59-63 M07 TCU N-MWC W 64-60 M09 San Diego State N-MWC L 52-64 2006-07 (17-13) N10 CSU-Pueblo H W 76-67 N14 Baylor (OT) N L 82-87 N15 Rice N L 61-70 N18 Montana State H W 76-50 N20 Boise State H W 87-50 N20 Kansas State H </td <td>N22 Minnesota H L 71-72 N24 Saint Martin's H L 76-83 N26 New Orleans H W 78-60 N29 San Francisco A L 63-65 D06 Boise State A L 76-85 D10 Colorado A L 56-75 D14 Stanford H L 63-74 D20 Denver A L 55-66 D27 Hawaii A W 74-58 D29 Vermont N W 82-76 D30 Buffalo N L 53-67 D30 Buffalo A L 67-81 J10 BYU H L 60-86 J10 BYU H W 71-69 J24 Wyoming A L 59-78 F07 TCU H W 71-65</td>	N22 Minnesota H L 71-72 N24 Saint Martin's H L 76-83 N26 New Orleans H W 78-60 N29 San Francisco A L 63-65 D06 Boise State A L 76-85 D10 Colorado A L 56-75 D14 Stanford H L 63-74 D20 Denver A L 55-66 D27 Hawaii A W 74-58 D29 Vermont N W 82-76 D30 Buffalo N L 53-67 D30 Buffalo A L 67-81 J10 BYU H L 60-86 J10 BYU H W 71-69 J24 Wyoming A L 59-78 F07 TCU H W 71-65
Normal	F03	- 45-46 V 80-55 V 77-56 - 70-72 - 51-67 V 63-55 V 68-62 - 73-78 - 65-76 V 80-50 V 79-75 V 66-48 V 61-59 - 54-56 - 70-75 - 79-88 V 74-61 V 80-62 V 92-71 V 92-71 V 93-64 V 92-71 V 83-66 - 72-95 - 53-68 V 83-46 - 72-95 - 69-81	N2 Oklahoma State A L 49-82 N29 Drake A W 76-69 D01 Auburn A L 54-84 D04 Texas Southern H W 91-66 D06 Gardner Weebh H W 89-59 D10 Colorado H W 78-84 D13 Denver A W 79-70 D22 Sutth Florida A W 79-70 D22 South Florida A W 79-70 D30 Perperdine H W 71-69 J03 Pepperdine H W 75-82 J12 Air Force H W 75-82 J12 Air Force H W 92-82 J24 San Diego State (20T) H W 92-82 J24 UNLV (0T) H W 75-74 F07 New Mexico A L	F01	N22 Minnesota H L 71-72 N24 Saint Martin's H L 76-83 N26 New Orleans H W 78-60 N29 San Francisco A L 63-65 D06 Boise State A L 76-85 D10 Colorado A L 56-75 D14 Stanford H L 63-74 D20 Denver A L 55-66 D27 Hawaii A L 55-66 D27 Hawaii A L 67-81 D30 Buffalo N W 82-76 J03 TCU A L 67-81 J10 BYU H L 60-86 J14 UNLV H W 71-69 J24 Wyoming A L 50-68 J24 Wyoming A L 50-68
117 Colorado	F03	- 45-46 V 80-55 V 77-56 - 70-72 - 51-67 - 51-54 V 63-55 V 68-62 - 73-78 - 65-76 V 80-50 V 79-75 V 66-48 V 61-59 - 54-56 - 54-56 - 70-75 - 79-88 V 74-61 V 80-62 V 92-71 - 53-68 V 83-46 V 83-66 V 83-68 V 83-68 V 83-68 V 83-68 V 83-68 V 83-68	N26 Oklahoma Statle A L 49-82 N29 Drake A W 76-69 D01 Auburn A L 54-84 D04 Texas Southern H W 91-65 D06 Gardner Webb H W 89-59 D10 Colorado H L 67-84 D13 Derwer A L 67-84 D20 Stetson A W 79-70 D22 South Florida A W 66-65 D30 Purdue H W 71-69 J03 Pepperdine N W 91-65 J05 Montana State A L 75-82 J12 Air Force H L 57-82 J19 Utah A L 49-67 J24 San Diego State (20T) H W 92-82 J24 UNLV (0T) H W 75	F01 Air Force A L 56-71 F04 San Diego State H L 81-85 F08 New Mexico H L 78-80 F15 Utah (OT) A W 69-61 F18 UNLV H L 72-80 F22 TCU H W 89-74 F25 Wyoming A W 80-78 M01 BYU A L 69-77 M04 Air Force H L 59-63 M07 TCU N-MWC W 64-60 M09 San Diego State N-MWC L 52-64 2006-67 (17-13) N10 CSU-Pueblo H W 76-67 N11 Baylor (OT) N L 82-87 N15 Rice N L 61-70 N18 Montana State H W 74-56 N29 Denver A	N22 Minnesota H L 71-72 N24 Saint Martin's H L 76-83 N26 New Orleans H W 78-60 N29 San Francisco A L 63-65 D02 Nevada H L 76-82 D06 Boise State A L 56-75 D10 Colorado A L 56-67 D14 Stanford H L 63-74 D20 Denver A L 55-66 D27 Hawaii A W 74-58 D29 Vermont N W 82-76 D30 Buffalo N L 53-67 J303 TCU A L 67-81 J10 BYU H W 71-69 J17 Utah A L 66-82 J24 Wyoming A L 59-78
Normal N	F03	- 45-46 V 80-55 V 77-56 - 70-72 - 51-54 V 63-55 V 68-62 - 73-78 - 65-76 V 80-50 V 79-75 V 66-48 V 61-59 - 58-56 - 58-56 - 70-75 - 79-88 V 74-61 V 80-62 V 92-71 - 53-68 V 83-68 V 83-68 V 83-68 V 72-95 - 69-81 - 72-95 - 72-9	N26	F01 Air Force A L 56-71 F04 San Diego State H L 81-85 F08 New Mexico H L 78-80 F15 Utah (OT) A W 69-61 F18 UNLV H L 72-80 F22 TCU H W 89-74 F25 Wyoming A W 80-78 M01 BYU A L 69-77 M04 Air Force H L 59-63 M07 TCU N-MWC W 64-60 M09 San Diego State N-MWC L 52-64 2006-07 (17-13) N10 CSU-Pueblo H W 76-67 N14 Baylor (OT) N L 82-87 N15 Rice N L 61-70 N18 Montana State H W 74-56 N29 Denver A	N22 Minnesota H L 71-72 N24 Saint Martin's H L 76-83 N26 New Orleans H W 78-60 N29 San Francisco A L 63-65 D06 Boise State A L 76-85 D10 Colorado A L 56-75 D14 Stanford H L 63-74 D20 Denver A L 55-66 D27 Hawaii A W 74-58 D29 Vermont N W 82-76 D30 Buffalo N L 53-67 D30 Buffalo A L 67-81 J10 BYU H L 60-86 J10 BYU H W 71-69 J24 Wyoming A L 59-78 F07 TCU H W 71-65
Normal N	F03	- 45-46 V 80-55 V 77-56 - 70-72 - 51-54 V 63-55 V 68-62 - 73-78 - 65-76 V 80-50 V 79-75 V 66-48 V 61-59 - 69-72 - 54-56 - 70-75 V 79-75 V 80-62 V 79-75 V 80-62 V 79-75 V 79-75 V 79-75 V 80-62 V 79-75 - 69-72 - 54-56 - 70-75 - 79-88 V 74-61 V 80-62 V 72-95 V 72-9	N2	F01 Air Force A L 56-71 F04 San Diego State H L 81-85 F08 New Mexico H L 78-80 F15 Utah (OT) A W 69-61 F18 UNLV H L 72-80 F22 TCU H W 89-74 F25 Wyoming A L 69-77 M01 BYU A L 69-77 M04 Air Force H L 59-63 M07 TCU N-MWC W 64-60 M09 San Diego State N-MWC L 52-64 2006-07 (17-13) N10 CSU-Pueblo H W 76-67 N11 Baylor (OT) N L 82-87 N15 Rice N L 61-70 N18 Montana State H W 74-56 N20 Denver A	N22 Minnesota H L 71-72 N24 Saint Martin's H L 76-83 N26 New Orleans H W 78-60 N29 San Francisco A L 63-65 D06 Boise State A L 76-85 D10 Colorado A L 56-75 D14 Stanford H L 63-74 D20 Denver A L 55-66 D27 Hawaii A W 74-58 D29 Vermont N W 82-76 D30 Buffalo N L 53-67 D30 Buffalo A L 67-81 J10 BYU H L 60-86 J10 BYU H W 71-69 J24 Wyoming A L 59-78 F07 TCU H W 71-65
Normal N	F03	- 45-46 V 80-55 V 77-56 - 70-72 - 51-68 V 63-55 V 68-62 - 73-78 - 65-76 V 80-50 V 79-75 V 66-48 V 61-59 - 69-72 - 54-56 - 70-75 - 79-88 V 74-61 V 80-62 V 92-71 - 53-68 V 80-50 V 92-71 - 53-68 V 80-62 - 70-75 - 79-88 V 74-61 V 80-62 - 70-75 - 79-88 V 74-61 V 80-62 - 70-75 - 79-88 V 74-61 V 80-62 - 70-75 - 79-88 V 74-61 V 80-62 - 70-75 - 68-75 - 68-75 - 68-75 - 68-75 - 64-70 - 62-67	N2	F01 Air Force A L 56-71 F04 San Diego State H L 81-85 F08 New Mexico H L 78-80 F15 Utah (OT) A W 69-61 F18 UNLV H L 72-80 F22 TCU H W 89-74 F25 Wyoming A W 80-78 M01 BYU A L 69-77 M04 Air Force H L 59-63 M07 TCU N-MWC W 64-60 M09 San Diego State N-MWC L 52-64 2006-07 (17-13) N10 CSU-Pueblo H W 76-67 N14 Baylor (OT) N L 82-87 N15 Rice N L 61-70 N18 Mothana State H W 74-56 N20 Denver A	N22 Minnesota H L 71-72 N24 Saint Martin's H L 76-83 N26 New Orleans H W 78-60 N29 San Francisco A L 63-65 D06 Boise State A L 76-85 D10 Colorado A L 56-75 D14 Stanford H L 63-74 D20 Denver A L 55-66 D27 Hawaii A W 74-58 D29 Vermont N W 82-76 D30 Buffalo N L 53-67 D30 Buffalo A L 67-81 J10 BYU H L 60-86 J10 BYU H W 71-69 J24 Wyoming A L 59-78 F07 TCU H W 71-65
Normal	F03	- 45-46 V 80-55 V 77-56 - 70-72 - 51-54 V 63-55 V 68-62 - 73-78 - 65-76 V 80-50 V 79-75 V 66-48 V 61-59 - 69-72 - 54-56 - 70-75 - 79-88 V 74-61 V 80-50 V 92-71 - 53-68 V 92-71 - 53-68 V 92-71 - 53-68 V 92-71 - 64-70 - 64-70 - 62-67 - 62-67 - 52-57	N2	F01 Air Force A L 56-71 F04 San Diego State H L 78-80 F08 New Mexico H L 78-80 F15 Utah (OT) A W 69-61 F18 UNLV H L 72-80 F22 TCU H W 80-78 M01 BYU A L 69-77 M04 Air Force H L 59-63 M07 TCU N-MWC W 64-60 M09 San Diego State N-MWC L 52-64 2006-07 (17-13) N10 CSU-Pueblo H W 76-67 N14 Baylor (OT) N L 82-87 N15 Rice N L 61-70 N18 Morthana State H W 74-56 N20 Boise State H W 75-66 N20 Boise State H </td <td>N22 Minnesota H L 71-72 N24 Saint Martin's H L 76-83 N26 New Orleans H W 78-60 N29 San Francisco A L 63-65 D06 Boise State A L 76-85 D10 Colorado A L 56-75 D14 Stanford H L 63-74 D20 Denver A L 55-66 D27 Hawaii A W 74-58 D29 Vermont N W 82-76 D30 Buffalo N L 53-67 D30 Buffalo A L 67-81 J10 BYU H L 60-86 J10 BYU H W 71-69 J24 Wyoming A L 59-78 F07 TCU H W 71-65</td>	N22 Minnesota H L 71-72 N24 Saint Martin's H L 76-83 N26 New Orleans H W 78-60 N29 San Francisco A L 63-65 D06 Boise State A L 76-85 D10 Colorado A L 56-75 D14 Stanford H L 63-74 D20 Denver A L 55-66 D27 Hawaii A W 74-58 D29 Vermont N W 82-76 D30 Buffalo N L 53-67 D30 Buffalo A L 67-81 J10 BYU H L 60-86 J10 BYU H W 71-69 J24 Wyoming A L 59-78 F07 TCU H W 71-65
N17 Colorado	F03	- 45-46 V 80-55 V 77-56 - 70-72 - 51-64 V 63-55 V 68-62 - 73-78 - 65-76 V 80-50 V 79-75 V 66-48 V 61-59 - 69-72 V 92-71 V 80-50 V 74-61 V 80-50 V 74-61 V 80-50 V 74-61 V 80-50 V 74-61 V 80-50 - 69-72 - 53-68 V 33-46 - 72-95 - 69-71 - 64-70 - 62-67 - 62-67 - 62-67 - 62-67 - 62-67 - 69-72	N2	FO1 Air Force A L 56-71 FO4 San Diego State H L 78-80 FO8 New Mexico H L 78-80 F15 Utah (OT) A W 69-61 F18 UNLV H L 72-80 F22 TCU H W 80-78 M01 BYU A L 69-77 M04 Air Force H L 59-63 M07 TCU N-MWC W 64-60 M09 San Diego State N-MWC L 52-64 2006-07 (17-13) N10 CSU-Pueblo H W 76-67 N14 Baylor (OT) N L 82-87 N15 Rice N L 61-70 N18 Montana State H W 74-56 N20 Boise State H W 84-83 D02 Kansas State H </td <td>N22 Minnesota H L 71-72 N24 Saint Martin's H L 76-83 N26 New Orleans H W 78-60 N29 San Francisco A L 63-65 D06 Boise State A L 76-85 D10 Colorado A L 56-75 D14 Stanford H L 63-74 D20 Denver A L 55-66 D27 Hawaii A W 74-58 D29 Vermont N W 82-76 D30 Buffalo N L 53-67 D30 Buffalo A L 67-81 J10 BYU H L 60-86 J10 BYU H W 71-69 J24 Wyoming A L 59-78 F07 TCU H W 71-65</td>	N22 Minnesota H L 71-72 N24 Saint Martin's H L 76-83 N26 New Orleans H W 78-60 N29 San Francisco A L 63-65 D06 Boise State A L 76-85 D10 Colorado A L 56-75 D14 Stanford H L 63-74 D20 Denver A L 55-66 D27 Hawaii A W 74-58 D29 Vermont N W 82-76 D30 Buffalo N L 53-67 D30 Buffalo A L 67-81 J10 BYU H L 60-86 J10 BYU H W 71-69 J24 Wyoming A L 59-78 F07 TCU H W 71-65
Normal N	F03	- 45-46 V 80-55 V 77-56 - 70-72 - 45-67 - 51-54 V 63-55 V 68-62 - 73-78 - 65-76 V 80-50 V 79-75 V 66-48 V 61-59 - 54-56 - 70-75 - 79-88 V 74-61 V 80-62 V 92-71 - 53-68 - 72-95 - 68-75 V 60-57 - 64-75 - 62-67 - 52-57 - 69-72 V 70-66 V 70-66 V 70-66 - 72-95 - 64-75 - 62-67 - 52-57 - 69-72 V 70-66 V 70-6	N2	FO1 Air Force A L 56-71 FO4 San Diego State H L 78-80 FO8 New Mexico H L 78-80 F15 Utah (OT) A W 69-61 F18 UNLV H L 72-80 F22 TCU H W 89-74 F25 Wyoming A W 80-78 M01 BYU A L 69-77 M04 Air Force H L 59-63 M07 TCU N-MWC W 64-60 M09 San Diego State N-MWC L 52-64 2006-67 (17-13) N10 CSU-Pueblo H W 76-67 N14 Baylor (OT) N L 82-87 N15 Rice N L 61-70 N18 Montana State H W 74-56 N29 Denver A	N22 Minnesota H L 71-72 N24 Saint Martin's H L 76-83 N26 New Orleans H W 78-60 N29 San Francisco A L 63-65 D06 Boise State A L 76-85 D10 Colorado A L 56-75 D14 Stanford H L 63-74 D20 Denver A L 55-66 D27 Hawaii A W 74-58 D29 Vermont N W 82-76 D30 Buffalo N L 53-67 D30 Buffalo A L 67-81 J10 BYU H L 60-86 J10 BYU H W 71-69 J24 Wyoming A L 59-78 F07 TCU H W 71-65
N17 Colorado	F03	- 45-46 V 80-55 V 77-56 - 70-72 - 45-67 - 51-54 V 63-55 V 68-62 - 73-78 - 65-76 V 80-50 V 79-75 V 66-48 V 61-59 - 54-56 - 70-75 - 79-88 V 74-61 V 80-62 V 92-71 - 53-68 - 72-95 - 68-75 V 60-57 - 64-75 - 62-67 - 52-57 - 69-72 V 70-66 V 70-66 V 70-66 - 72-95 - 64-75 - 62-67 - 52-57 - 69-72 V 70-66 V 70-6	N2	FO1 Air Force A L 56-71 FO4 San Diego State H L 78-80 FO8 New Mexico H L 78-80 F15 Utah (OT) A W 69-61 F18 UNLV H L 72-80 F22 TCU H W 80-78 M01 BYU A L 69-77 M04 Air Force H L 59-63 M07 TCU N-MWC W 64-60 M09 San Diego State N-MWC L 52-64 2006-07 (17-13) N10 CSU-Pueblo H W 76-67 N14 Baylor (OT) N L 82-87 N15 Rice N L 61-70 N18 Montana State H W 74-56 N20 Boise State H W 84-83 D02 Kansas State H </td <td>N22 Minnesota H L 71-72 N24 Saint Martin's H L 76-83 N26 New Orleans H W 78-60 N29 San Francisco A L 63-65 D06 Boise State A L 76-85 D10 Colorado A L 56-75 D14 Stanford H L 63-74 D20 Denver A L 55-66 D27 Hawaii A W 74-58 D29 Vermont N W 82-76 D30 Buffalo N L 53-67 D30 Buffalo A L 67-81 J10 BYU H L 60-86 J10 BYU H W 71-69 J24 Wyoming A L 59-78 F07 TCU H W 71-65</td>	N22 Minnesota H L 71-72 N24 Saint Martin's H L 76-83 N26 New Orleans H W 78-60 N29 San Francisco A L 63-65 D06 Boise State A L 76-85 D10 Colorado A L 56-75 D14 Stanford H L 63-74 D20 Denver A L 55-66 D27 Hawaii A W 74-58 D29 Vermont N W 82-76 D30 Buffalo N L 53-67 D30 Buffalo A L 67-81 J10 BYU H L 60-86 J10 BYU H W 71-69 J24 Wyoming A L 59-78 F07 TCU H W 71-65




Record Book 102-104 Individual Records

Team Record 105

106 All-Time Series Results

107 Coaching Records
108-109 Annual Statistical Leaders
110 Moby Arena Facts and Records

Individual Records



SCORING

Career

1.	Pat Durham, 1986-89	1,980
2.	Bill Green, 1961-63	1,682
3.	Matt Nelson, 2002-05	1,637
4.	Rich Strong, 1983-86	1,555
5.	David Turcotte, 1985-88	1,508
6.	Barry Young, 1978-80	1,413
7.	Eddie Hughes, 1979-82	1,360
8.	Gary Rhoades, 1971-73	1,292
9.	Jason Smith, 2005-07	1,281
10.	Brian Greene, 2000-03	1,259

Offi	ISUII	
1.	Pat Durham, 1988	676
2.	Bill Green, 1963	649
3.	Pat Durham, 1989	611
4.	Gary Rhoades, 1973	595
5.	Mike Mitchell, 1990	586
6.	Bill Green, 1962	573
7.	David Evans, 1996	568
8.	Milt Palacio, 1999	552
9.	Barry Young, 1978	548
10.	Marcus Walker, 2008	547

Ga	me	
1.	Bill Green vs. Denver, 1963	4
2.	Bill Green vs. Regis, 1963	4
3.	Marcus Walker vs. Tennessee St., 2008	4
4.	Barry Young vs. Pacific, 1977	4
	Gary Rhoades vs. Arizona State, 1977	4
6.	Bill Green vs. Montana State, 1963	3
7.	Bill Green vs. Holy Cross, 1962	3
	Barry Young vs. UCLA, 1979	3
9.	Bill Green vs. Northwestern, 1962	3
	David Evans vs. BYU. 1996	3

REBOUNDING

1.	Pat Durham, 1986-89	851
2.	Rich Strong, 1983-86	805
3.	Matt Barnett, 1995-98	768
4.	Mike Childress, 1970-71	741
5.	Bill Green, 1961-63	726
6.	Jason Smith, 2005-07	683
7.	Brian Greene, 2000-03	669
8.	Tim Hall, 1973-75	663
9.	Richard Gregory, 1956-58	642
0.	Larry Hoffner, 1958-60	638
Sea	ason	
1.	Mike Childress, 1970	392
^	Miles Childrens 1071	240

sea	ason	
1.	Mike Childress, 1970	392
2.	Mike Childress, 1971	349
3.	Jason Smith, 2007	304
4.	Gary Hibbard, 1956	288
5.	Pat Durham, 1987	271
6.	Tim Hall, 1974	269
7.	Dennis Stuehm, 1954	268
8.	Travis Lackey, 1972	267
9.	Bill Gossett, 1951	254
10.	Pat Durham, 1989	251

Game

1.	Mike Childress vs. Rice, 1970	26
	Mike Childress vs. San Jose State, 1969	26
3.	Mike Childress vs. Arizona, 1970	24
	Mike Childress vs. Utah State, 1970	24
5.	Mike Childress vs. Wyoming, 1971	23
6.	Mike Childress vs. Denver, 1969	22
7.	Mike Childress vs. Arizona, 1971	21
	Alan Cunningham vs. Stanford, 1976	21
	Mike Childress vs. New Mexico, 1970	21
10.	Pat Durham vs. New Mexico, 1987	20
	Gary Rhoades vs. Utah State, 1971	20
	Mike Childress vs. Wyoming, 1970	20
	Mike Childress vs. Air Force, 1970	20
	Mike Childress vs. Missouri, 1969	20
	Tom Hopman vs. Montana State, 1966	20
	Sonny Bustion vs. Oklahoma City, 1965	20

ASSISTS

Career

1.	Ryan Yoder, 1991-94	52
2.	Milt Palacio, 1997-99	42
3.	Bobby Sellers, 1993-96	41
4.	Matt Barnett, 1995-98	36
5.	Micheal Morris, 2003-05	36
6.	Eddie Hughes, 1978-82	36
7.	David Turcotte, 1985-88	34
8.	Barry Bailey, 1985-88	33
9.	Andy Birley, 2000-03	32
10.	Rich Strong, 1983-86	29
	- -	

Season

2. Ryan Yoder, 1994 18 3. Bobby Sellers, 1996 15 4. Milt Palacio, 1998 14 5. Milt Palacio, 1997 14 6. Rudy Carey, 1974 14 7. Cory Lewis, 2006 13 8. Cory Lewis, 2007 13 9. Milt Palacio, 1999 13 0. Ryan Yoder, 1992 12	١.	nyan rouel, 1993	. 204
4. Milt Palacio, 1998	2.	Ryan Yoder, 1994	. 18
5. Milt Palacio, 1997 14 6. Rudy Carey, 1974 14 7. Cory Lewis, 2006 13 8. Cory Lewis, 2007 13 9. Milt Palacio, 1999 13	3.	Bobby Sellers, 1996	. 15
6. Rudy Carey, 1974 14 7. Cory Lewis, 2006 13 8. Cory Lewis, 2007 13 9. Milt Palacio, 1999 13	4.	Milt Palacio, 1998	. 14
7. Cory Lewis, 2006	5.	Milt Palacio, 1997	. 14
8. Cory Lewis, 2007	6.	Rudy Carey, 1974	. 140
9. Milt Palacio, 199913	7.	Cory Lewis, 2006	. 13
	8.	Cory Lewis, 2007	. 13
0. Ryan Yoder, 199212	9.	Milt Palacio, 1999	. 13
	0.	Ryan Yoder, 1992	. 12

aaı	IIG	
1.	Ryan Yoder vs. Fort Lewis, 1993	12
	Rudy Carey vs. WiscMilwaukee, 1974	12
3.	Micheal Morris vs. San Diego State, 2005	11
	Bobby Sellers vs. Utah, 1996	11
	Bobby Sellers vs. Fresno State, 1995	11
	Ryan Yoder vs. New Mexico, 1994	11
	Ryan Yoder vs. Hawaii, 1994	11
	Ryan Yoder vs. Hawaii, 1993	11
	Ryan Yoder vs. Colorado, 1993	11
	Ryan Yoder vs. Fort Lewis, 1993	11
	Ryan Yoder vs. East Carolina, 1992	11
	Ryan Yoder vs. Rice, 1992	11

FIELD GOALS MADE

	Pat Durham, 1986-89	705
	Rich Strong, 1983-86	629
	Matt Nelson, 2002-05	
	Bill Green, 1961-63	
	Eddie Hughes. 1979-82	
•		

u	23011	
1.	Bill Green, 1963	. 219
2.	Pat Durham, 1989	. 218
3.	Marcus Walker, 2008	. 206
4.	Matt Nelson, 2003	. 205
5.	Gary Rhoades, 1973	. 201
3.	David Evans, 1996	. 198
7.	Ceedric Goodwyn, 2000	. 197
3.	Milt Palacio, 1999	. 188
9.	Brian Greene, 2002	. 187
).	Jason Smith, 2006	. 178

Game

1.	George Price vs.	BYU: 1971	 18
••	accigo i noc vo.	D10, 1011	

FIELD GOALS ATTEMPTED

ou.	001	
1.	Pat Durham, 1986-89	1,378
2.	Rich Strong, 1983-86	1,213
3.	Eddie Hughes, 1979-82	1,154
4.	David Turcotte, 1985-88	1,140
5.	Hal Kinard, 1952-55	1,137

5 ea	Season			
1.	Pat Durham, 1988	502		
2.	Gary Rhoades, 1973	48		
3.	Marcus Walker, 2008	467		
4.	George Price, 1972	459		
5.	Milt Palacio, 1999	418		
6.	Dennis Stuehm, 1954	407		
7.	David Evans, 1996	400		
8.	Marcus Walker, 2009	397		
9.	Mike Mitchell, 1990	393		
10.	David Turcotte, 1988	392		

Game

1. George Price vs. BYU; 1971



Individual Records

FI	ELD-GOAL PERCENTAGE	
Ca	nreer	
1.	Stuart Creason, 2007 (118-176)	.670
2.		
3.	,	
4.		
5.		
6.		
7.		
8.		
9.	,	
10.	David Fisher, 1999-01	.559
Se	eason	
1.	Stuart Creason, 2007	.670
2.		
3.	Michael Harrison, 2006	.623
4.	Stuart Creason, 2006	.615
5.		
6.		
7.		
8.	·	
9.		
10.		
1. 1	ame (min. of 7 attempts) 1.000 by many; last by Jason Smith vs. UCCS, 2005 REE THROWS MADE	
	ireer	
1.		
2.	,	
3.		
4.		
5.	Jason Smith, 2005-07	. 361
Se	eason	
1.	Bill Green, 1963	. 219
2.		
3.	,	
4.	,	
5.		
6.		
7.		
8.		
9.		
10.	Pat Durham, 1987	. 140
G a 1.	ame Lonnie Wright vs. Wyoming; 1965 Bill Green vs. Denver; 1963	
	Olorado	A THE PARTY OF
		_

4.	Gary Rhoades, 1973	
5.	Dennis Stuehm, 1954	
6.	Pat Durham, 1988249	
7.	Aaron Atkinson, 1992	
8.	Pat Durham, 1987	
9.	Jason Smith, 2007	
٠.	ma.	
	me	
1.	Gary Rhoades vs. TCU; 1972	
-n	DEE TUDOW DEDOCNITAGE	
	REE-THROW PERCENTAGE	
Cai	reer	
1.	Ryan Yoder, 1991-94889	
2.	Joel Tribelhorn, 1989	
3.	John Sivesind, 1999-01 (142-166)	
4.	Mark Meredith, 1990-91	
5.	Willis Gardner, 2008-09	
201	acon	
) G 1.	ason Mark Meredith, 1990 (64-69)928	
2.	Ryan Yoder, 1994	
3.	John Sivesind, 2001 (59-65)	
4.	Willis Garnder, 2008	
5.	Ryan Yoder, 1992	
6.	Joel Tribelhorn, 1989 (59-68)	
7.	Ryan Yoder, 1993	
8.	Matt Williams, 2005 (70-83)843	
9.	Keith Bonds, (72-87)828	
0.	Matt Nelson, (108-132)818	
	ason 1000	
1.	By Many	
	Last time: Jason Smith at New Mexico, 2006	
	IDEE DOINTEDO MADE	
	IREE-POINTERS MADE	
	reer	
1.	Andy Birley, 2000-03	
2.	John Sivesind, 1999-01	
3.	Mark Meredith, 1990-91	
4.	David Evans, 1995-96	
5. 6.	Bryan Christiansen, 1996-98	
7.	Lynn Tryon, 1989-92	
8.	Jon Rakiecki, 2002-05	
9.	Ryan Yoder, 1991-94	
0.	David Turcotte, 1985-88	
U.	David Turodite, 1300 00120	
Sea	ason	
1.	Andy Birley, 2003 90	
2.	David Evans, 1996 88	
3.	Bryan Christiansen, 199785	
4.	Mark Meredith, 199084	
5.	Andy Birley, 2002 80	
6.	Jeff Shelley, 1994 79	
7.	Joel Tribelhorn, 1989	
8.	John Sivesind, 1999	
9.	John Sivesind, 200074	
0.	Keith Bonds, 1993	
٠		
	,	
	me	
1.	me Sean Morris vs. Colorado, 20069	
	me Sean Morris vs. Colorado, 2006	
1.	me Sean Morris vs. Colorado, 2006	
1. 4.	Me Sean Morris vs. Colorado, 2006	
1.	Sean Morris vs. Colorado, 2006 9 Sean Morris at UNILV, 2005 9 Aki Palmer at Michigan, 2000 9 David Evans vs. East Carolina, 1995 8 Cory Lewis vs. Kansas State, 2007 7	
1. 4.	Me Sean Morris vs. Colorado, 2006	
1. 4.	me Sean Morris vs. Colorado, 2006	
1. 4.	Me Sean Morris vs. Colorado, 2006	

FREE TRHOWS ATTEMPTED

4. Gary Rhoades, 1971-73.....

2. Pat Durham, 1989.....

263

Pat Durham, 1986-89... Bill Green, 1961-63.....


5. Barry Young, 1978-80......

3. Matt Nelson, 2002-05.

1. Bill Green, 1963...

3. Bill Green, 1962...

Season



John Sivesind vs. Colorado, 2000...

Sean Morris

Individual Records



THREE-	POIN	IT PFR	CENT	AGF

Cai	eer eer	
1.	Joel Tribelhorn, 1989	535
2.	Trent Shippen, 1988-89	.480
3.	Aki Palmer, 2000-01	.450
	Mark Meredith, 1990-91	.450
5.	Andy Birley, 2000-03	.439
6.	John Sivesind, 1999-01	.438
7.	Stephan Gilling, 2006-07	
8.	David Turcotte, 1985-88	
9.	Sean Morris, 2005-06	
10.	Keith Bonds, 1992-93	
	10.00 20.000, 1002 00	
Ço.	ason	
		EG A
1. 2.	Joel Tribelhorn, 1989	
	Trent Shippen, 1988	
3. 4.	Aki Palmer, 2000	
	John Sivesind, 2000	
5.	Mark Meredith, 1990	
6.	Jameel Mahmud, 1997	
7.	David Turcotte, 1987	
8.	John Sivesind, 2001	
9.	Stephan Gilling, 2007	
10.	Mark Meredith, 1991	.430
ST	EALS	
Car	reer	
1.	Milt Palacio, 1997-99	152
2.	Brian Greene, 2000-03	
3.	David Evans, 1995-96	
4.	Eddie Hughes, 1979-82	
5.	Pat Durham, 1986-89	
6.	Cory Lewis, 2006-07	
7.	Damon Crawford, 1991-94	
8.	Ryan Yoder, 1991-94	
9.		
9. 10.	Eric Friehauf, 1988-90	
10.	Micheal Morris, 2003-06	95
0-		
	ason .	70
1.	David Evans, 1996	
2.	Andre McKanstry, 1999	
3.	Damon Crawford, 1994	
4.	Milt Palacio, 1999	
5.	Cory Lewis, 2006	
6.	Pat Durham, 1989	
7.	Brian Greene, 2002	
8.	Milt Palacio, 1998	
	Delmonte Madison, 1996	48
	Eric Friehauf, 1988	48
_		
Ga		
1.	Eddie Hughes vs. SDSU, 1982	8
	Milt Palacio vs. Nevada; 1999	8
3.	David Evans vs. BYU, 1996	
	Damon Crawford vs. SEMS, 1993	7



BLOCKS

uai	eer	
1.	Ryan Chilton, 1995-98	185
2.	Joe Vogel, 1993-96	180
3.	Pat Durham, 1986-89	171
4.	Matt Nelson, 2002-05	158
5.	Stuart Creason, 2007-08	153
6.	Jason Smith, 2005-07	149
7.	Micheal Morris, 2003-05	131
8.	Rich Strong, 1983-86	109
9.	Jason Smith, 2005-06	102
10.	John Ford, 1997-00	94

Season

1.	Ryan Chilton, 1998	7:
2.	Michael Harrison, 2006	6
	Jason Smith, 2006	6
4.	Ryan Chilton, 1997	6
5.	Joe Vogel,1996	6
	Pat Durham, 1987	6
7.	Joe Vogel, 1994	5
8.	Jason Smith, 2007	4
9.	Pat Durham, 1988	4
0.	Micheal Morris, 2003	4

Game

uu	110	
1.	John Ford vs. Florida A&M, 2000	11
2.	Joe Vogel at Utah, 1994	8
3.	Stuart Creason at Wyoming, 2007	7
	Jason Smith at Northern Colorado, 2006	7
	Joe Vogel vs. BYU, 1996	7
	Joe Vogel vs. Utah St., 1993	7
7.	Stuart Creason at TCU	6
	Michael Harrison vs. San Diego State, 2006	6
	Joe Vogel vs. San Diego State, 1996	6
	Ryan Chilton, Three Times	6

GAMES PLAYED

Career 1. Pat Durham, 1986-89 2. David Turcotte, 1985-88 3. Barry Bailey, 1985-88 4. Andy Birley, 2000-03 5. Brian Greene, 2000-03

125

. 123

122

121

. 120

FRESHMAN RECORDS

Sco	oring Average
1.	Eddie Hughes, 1979
2.	Matt Nelson, 2002
3.	Jason Smith, 2005
4.	Rich Strong, 1983
5.	Jesse Carr, 2009
Rel	bounding Average
1.	Rich Strong, 1983
2.	Jason Smith, 2005 5.8
3.	Kish Lewis, 1995
4.	Matt Nelson, 2002
5.	Mark Jung, 1979
Ass	sists
1.	Micheal Morris, 2003
2.	Eddie Hughes, 1979108
3.	John Dudley, 1983 75
4.	David Turcotte, 1985
5.	Jesse Carr, 2009
Gar	mes Played
1.	Micheal Morris, 2003
2.	Lance Irvin, 1988 32
	Andre McFarland, 200832
	Josh Simmons, 2008
	Flynn Clayman, 2008 32
	Adam Nigon, 2008 32
4.	Lynn Tryon, 1989 31
	Kish Lewis, 199531
	Ryan Chilton, 1995
	Matt Barnett, 1995
	Stephan Gilling, 2006
Gai	mes Started

DI - -I -- -I OL --I -

Andre McFarland, 2008..

Rich Strong, 1983.

Eddie Hughes, 1979.

Stephan Gilling, 2006.

Micheal Morris, 2003.

10	CKEA SNOTS	
١.	Micheal Morris, 2003	44
2.	Matt Nelson, 2002	41
3.	Jason Smith, 2005	36
1.	Kish Lewis, 1995	34
5.	Ryan Chilton, 1995	24

. 31

. 30

27

24



Milt Palacio at S. Alabama, 1999... Damon Crawford vs. SDSU, 1994.

Damon Crawford vs. Utah, 1994..

Mark Meredith vs. Air Force, 1991.

Delmonte Madison vs. SDSU, 1996.

Tyler Smith vs. Boise State, 2007.

Bobby Sellers vs. Rice, 1993.

David Evans vs. Utah, 1996.

Tyler Smith vs. TCU, 2007

Team Records

							ream neco	Jius
SINGLE SEASON								
Wins								
1. 1988-89	23				, and			
2. 1953-54		12 ac, 55.	1		19	E.		ele .
1987-88			1	-				
4. 1989-90		Columbia	Column		CHARGE CHARGE	colongo	columns columns columns	
5. 1996-97	20	Colorat Colorato	23		32 50 90	B 44 (40 42 45 9	
1997-98	20	2 2 2		140		Design of the last		
				E				
Points			-	A.	A STATE OF THE PARTY OF	The same is	1	10
1. 2002-03	2.450	cotarato		V			TO A STATE OF THE PARTY OF THE	(opposito
2. 1995-96				8 16				15
3. 1994-95	2,321		-81.6			200	The same of the same	
4. 2005-06	2,294		Con S	111				THE THE
5. 1987-88	2,202			Street, or other last		7111		
		THE PARTY OF THE P	TE 1					! -
Field Goals Made			A SAME				一种基本的 / 7	7
1. 2002-03	876				THE SHEET	NZWA		1
2. 1995-96				400			NAME OF TAXABLE PARTY.	-
3. 1978-79	822							
4. 2005-06								
5. 1974-75	797		-					
		The 1988-89 Colorado State Rams	won a sch	100l-r	ecord 23 games, and earned an	appearanc	e in the NCAA tournament.	
Field Goals Attempted						• •		AND DESCRIPTION OF STREET
1. 1972-73	1,970	Three-Pointers Made		Th	ree-Pointers Attempted		Field-Goal Percentage	
		1. 1999-00	255	1.		32	1. Air Force, 2003	719
Field-Goal Percentage		2. 1993-94	212	2.	Fresno State, 1993	28	2. Brigham Young, 2009	649
1. 2002-03	505	3. 2007-08			Fresno State, 1993	28	3. San Diego State, 2006	638
1995-96		4. 2008-09		3.	Michigan, 2000	27	Brigham Young, 1979	638
3. 1962-63	494	5. 1996-97	192		Hawaii, 1997	27	5. Denver, 1977	630
4. 2005-06					New Mexico, 1994	27		
5. 1975-76	488	SINGLE GAME					Free-Throw Attempts	
2006-07	488			Th	ree-Pointers Made		1. New Mexico, 2000	47
		Points		1.	Michigan, 2000	17	2. Arkansas-Little Rock, 2002	45
Blocked Shots		1. Fort Lewis, 1993		2.	FourTimes		3. Montana State, 2004	44
1. 2005-06	202	2. West Texas State, 1971			Last vs. SDSU; Jan. 29, 2008		Northwestern, 1980	44
2. 2004-05	150	3. Fort Lewis, 1992					Pepperdine, 2005	43
3. 2002-03	149	4. Air Force, 1972		Th	ree-Point Percentage			
4. 1995-96	141	TCU, 1972		1.	New Mexico, 1989	1.000	Free Throws	
5. 2003-04	140	New Mexico State, 1966	109		Wyoming, 1991		1. New Mexico, 2000	39
		Field Ocale		3.	Colorado, 2008	667	2. Colorado, 1999	34
Fewest Points Allowed		Field Goals	40	4.	Utah, 1996	650	3. Rice, 2007	30
1. 1965-66	1,575	1. Air Force, 1972		5.	Michigan, 2000	630	Utah, 2005	30
2. 1966-67	1,580	2. Texas-Arlington, 1984					UNLV, 2004	
3. 1982-83	1,645	Arizona, 1978 Fort Lewis, 1993		As	sists		Brigham Young, 1994	30
4. 1976-77		5. Air Force, 1996		1.	Fort Lewis, 1993	30		
5. 1997-98	1,802	5. All Folde, 1990	30	2.	Colorado, 1994	27	Rebounds	
		Field Goal Attempts		3.	Stetson, 2005	26	1. Arizona State, 1975	59
Rebounds			00		Wyoming, 1985		2. Brigham Young, 1980	
1. 1970-71		1. Cal State Fullerton; 1970	99	5.	UCCS, 2006	25	3. Brigham Young, 1988	56
2. 1994-95	1,185	Field Coal Bersenters					4. Utah, 1975	52
3. 1971-72		Field-Goal Percentage	744	Blo	ocked Shots			
4. 1972-73		1. Denver, 2002		1.	Auburn, 2006	12	Three-Point Field Goal Atter	npts
5. 1974-75	1,140	2. DePauw, 1979			Pepperdine, 2006		1. UNLV, 2007	
		3. WiscGreen Bay, 1987			Wyoming, 2006		2. Arkansas Tech, 2006	
Steals		 Cal State-Northridge, 1975 No. Colorado, 1998 		4.	,		UTEP, 1995	
1. 1998-99		Air Force, 1996			San Diego State, 2004		Oral Roberts, 1990	
2. 2005-06		All 10106, 1990	019		New Mexico, 2003		5. Fresno State, 1997	33
3. 1993-94		Field Cool Deventors (Helf	Α.		Texas A&M-Kingsville, 2003			
4. 1995-96		Field-Goal Perecntage (Half			San Diego State, 2003		Three-Point Field Goals	
5. 2006-07	215	1. Denver; 2001	810		San Diego State, 1996		1. Michigan, 2000	
					Wyoming, 1992	11	2. UNLV, 2007	
Scoring Average		Free-Throw Attempts					Air Force, 2007	
1. 1971-72		1. UNLV, 2004		01	PPONENT TEAM REC	ORDS	New Mexico, 1994	
2. 1995-96		2. San Diego State, 2004		Po	ints		Brigham Young, 1990	15
3. 1993-94		3. Oral Roberts, 1989		_	lowa, 1981	113		
4. 1974-75		4. Washington State, 2003		2.				
5. 1978-79	/6.1	5. Arizona State, 1978	45	3.	Oklahoma, 1987			
		For a Thoras Co. 1		4.	Arizona, 1975			
Three-Point Percentage		Free Throws Made		5.				
1. 1988-89 (141-305)		1. Oral Roberts, 1989			,			
2. 1999-00 (255-579)		2. San Diego State, 2004		Fig	eld Goals			
3. 1987-88 (135-323)		3. TCU, 2006		1.		44		
4. 1989-90 (187-449)		UNLV, 2004		2.				
5. 2000-01 (183-454)	403	West Texas A&M, 1994	34	3.				
Thurs Dail 1 Av		Dahaunda		4.				
Three-Pointers Attempted		Rebounds			New Mexico, 1978			
1. 1999-00		1. West Texas State, 1970						
2. 2007-08		2. Indiana State, 1975						
3. 1993-94		3. Fort Lewis, 1994						
4. 1998-99	543	4. Boise State, 1975	62					

Fort Lewis, 1993..

All-Time Series

Opponent Opponent	Overall	Home	Road	Opponent	Overall	Home	Road	Opponent	Overall	Home	Road
Adams State	3-0	3-0		Indiana	0-2		0-2	Sacramento State	4-0	2-0	2-0
Air Force	63-30	34-9	#29-21	Indiana State	1-1	1-0	0-1	St. Bonaventure	1-1		1-#1
Alabama	0-1	0-0	#0-1	Indiana State-Evansville	1-0	1-0		St. Louis	0-1		0-1
Alabama State	1-0		#1-0	Iowa	2-2	1-0	1-2	St. Martin's	0-1	0-1	
Alabama-Huntsville	1-0	1-0		Iowa State	1-5	0-2	#1-3	St. Mary's	2-1		#2-1
American	1-0	1-0		IPFW	2-0	2-0	0-0	San Diego State	35-26	23-7	#12-19
Arizona Stata	11-14	9-3	2-11	IUPUI	1-1	1-0 	0-1 #1-0	San Francisco	0-3	3-0	0-3 #3-0
Arizona State Arkansas -Little Rock	7-15 0-2	6-6 0-1	1-9 0-1	Jacksonville Kansas State	1-0 5-7	3-1	#1-0 2-6	San Jose State Santa Barbara	6-0 1-0	3-0 1-0	#3-0
Arkansas - Pine Bluff	1-0	1-0	U-1 	Kent State	1-0	1-0	2-0	Santa Clara	0-1	1-0	0-1
Arkansas State	3-0	2-0	1-0	Lamar	1-0	1-0		Seattle	3-5	3-1	0-4
Arkansas Tech	1-0	1-0		Lewis & Clark	1-0		1-0	Simon Fraser	4-0	4-0	
Auburn	1-2	1-0	0-2	Long Beach State	2-0	1-0	1-0	South Alabama	1-1	1-0	0-1
Austin Peay State	0-1	0-1		Loyola-Chicago	1-1	1-0	0-1	South Carolina	1-1	1-0	0-1
Baylor	3-4	2-0	#1-4	Loyola Marymount	1-4	1-1	0-3	South Carolina State	1-0	0-0	#1-0
Boise State	5-2	4-0	1-2	Marshall	2-1	1-0	1-1	South Florida	2-0	1-0	1-0
Boston College	1-1	0-0	#1-1	Massachusetts	1-0		#1-0	Southeast Missouri State	2-0	1-0	1-0
Bucknell	1-0	1-0		Mayville State	0-0	0-0	0-0	Southern California	2-6	0-3	2-3
Buffalo	0-1		0-#1	McNeese State	2-0	1-0	1-0	Southern Colorado	5-0	5-0	
BYU	46-86	33-29	.#13-57	McPherson (Kan.)	1-0		1-0	Southern Illinois	1-2	1-0	0-2
BYU-Hawaii	1-0	1-0	0-0	Mesa	2-0	2-0		SIU-Edwardsville	1-0	1-0	
UC Davis	0-0	0-0	0-0	Metro State	2-0	2-0		SMU	2-4	1-0	0-4*
UC San Diego	1-0	1-0		Michigan	0-2	0-1	0-1	Southern Mississippi	1-0		1-0
Cal Poly	1-0	1-0	#0.0	Michigan State	0-1		0-1	Southern Oregon	1-0	1-0	0.0
Cal State Fullerton	5-2 0-1	5-0 0-1	#0-2 	Minnesota Missouri	1-4 1-1	1-1 1-0	0-3 0-1	Southwest Lauisiana	0-2 1-0	 1-0	0-2
Cal State Los Angeles Cal State Northridge	4-0	4-0		Montana	17-13	1-0 12-3	0-1 5-10	Southwest Louisiana Southwest Texas	1-0	1-0 1-0	
Central Connecticut	1-0	#1-0		Montana State	11-13	7-2	4-2	Stanford	2-6	2-2	0-4
Chapman	3-0	2-0	1-0	Montana State-Northern	1-0	1-0		Stetson	2-0	1-0	1-0
Chattanooga	1-0		#1-0	Montana Tech	3-0	3-0		Syracuse	0-1		#0-1
Chicago State	1-0	1-0		Morris Brown	1-0	1-0	0-0	Tennessee-Chattanooga	0-1		0-1
Cleveland State	4-0	2-0	#2-0	Muscatine (Iowa)	0-1	0-1		Tennessee State	1-0		#1-0
Colorado	34-85	26-30	#8-55	Nebraska	3-7	2-2	1-5	Texas	0-2		0-2
Colorado College	22-33	18-14	4-19	Nebraska-Omaha	1-0	1-0		Texas A&M	2-1	0-1	2-0
Colorado-Colo. Springs	1-0	1-0		Nevada	4-6	2-2	2-4	Texas A&M Kingsville	1-0	1-0	
Colorado Mines	46-18	28-6	18-12	New Mexico	41-64	29-22	#12-42	Texas-Arlington	2-0	1-0	1-0
Cornell	1-0		1-0	New Mexico State	2-1	2-0	0-1	Texas-El Paso	24-45	22-35	14-48*
Creighton	1-3	1-1	0-2	New Orleans	2-0	2-0	0-0	Texas-Pan American	4-0	2-0	2-0
Dakota Wesleyan	0-1		0-1	New York	1-0		1-0	TCU	6-9	4-3	#2-6
Dayton	1-0		#1-0	North Carolina	1-1		#1-1	Texas Southern	1-0	1-0	0-0
Denver DePauw	88-69 2-0	50-28 2-0	#38-41	North Dakota North Dakota State	1-0 2-1	1-0 2-0	 0-1	Texas State Texas Tech	1-0 3-5	1-0 1-2	 #2-3
Detroit	0-2	2-0	0-2	North Texas	4-2	2-0 3-0	1-2	Toledo	3-3	1-2	#2-3 2-1
Doane	1-0	1-0		Northeast Louisiana	1-0	1-0		Troy State	1-0	1-0	2-1
Drake	5-4	3-0	#2-4	Northeastern	1-0	#1-0		Tulsa	2-3	1-1	1-2
Drexel	1-1	0-1	#1-0	Northern Arizona	1-2	1-0	#0-2	UCLA	3-3	1-0	#2-3
Duke	0-1		#0-1	Northern Colorado	61-34	43-11	18-23	UNLV	8-29	5-12	#3-17
Duquesne	0-1		0-1	Northwest Oklahoma	2-0	2-0		U.S. International	3-0	2-0	1-0
East Carolina	1-1	1-0	0-1	Northwestern	1-2	0-1	1-1	Utah	43-98	28-39	#15-61
Eastern Illinois	1-1	1-0	0- 1	Northwestern State (La.)	2-0	1-0	1-0	Utah State	43-48	27-15	8-33
Eastern Kentucky	2-1	1-0	#1-1	Ohio	0-2	0-1	0-1	Valparaiso	0-1		0-#1
Eastern Michigan	1-0	1-0		Ohio State	0-1	0-0	#0-1	Vermont	1-0		#1-0
Eastern Montana	2-0	1-0	1-0	Oklahoma	1-2		1-2	Villanova	0-1		0-1
Eastern Washington	5-0	4-0	1-0	Oklahoma City	3-2	1-0	#2-2	Washington	1-1	1-0	0-1
Emporia	0-2		0-2	Oklahoma Panhandle Stat		0-1		Washington State	8-1	3-1	#5-0
Florida	1-0		#1-0	Oklahoma State	1-4	1-1	#0-3	Weber St.	1-5	1-2	#0-3
Florida A&M	1-0		#1-0	Oral Roberts	3-1	2-0	1-1	West Alabama	1-0	1-0	
Florida Atlantic	1-0 0-1	1-0	 #0.1	Oregon Oregon State	1-6	0-1	1-5 #2.0	West Texas A&M	8-2	5-0	3-2
Florida State Fordham	0-1		#0-1 0-1	Oregon State Pacific	4-2 3-2	1-0 2-0	#3-2 #1-2	Western Michigan Western St.	3-0 6-3	1-0 6-3	#2-0
Fort Lewis	3-0	3-0	U-1 	Pan American	3-2	2-0	1-0	Whitworth	1-1	0-3 	1-1
Fresno State	8-9	8-2	0-7	Penn State	1-0		1-0	Wichita St.	1-7	1-3	.0-4
Gardner-Webb	2-1	1-0	0-7 0-1	Pepperdine	3-3	1-0	#2-3	William & Mary	0-1		.0-4 #0-1
Georgia Tech	0-1	1-0	0-1	Phillips	2-0	2-0		Winston-Salem State	0-0	0-0	0-0
Gonzaga	2-2	1-0	1-2	Portland	1-1	1-0	0-1	Wisconsin-Green Bay	2-2	2-0	0-2
Hastings	1-0	1-0		Portland State	5-0	2-0	#3-0	Wisconsin-La Crosse	1-0	1-0	
Hawaii	23-21	15-4	.#8-17	Prairie View A&M	1-0	1-0		Wisconsin-Milwaukee	1-0	1-0	
Holy Cross	0-1		0-1	Pratt (Kan.)	0-1	0-1		WiscStevens Point	0-1	0-1	
Houston	1-1	1-0	#0-1	Purdue	1-4	1-1	0-3	Wyoming	81-129	43-51	#38-78
Idaho	6-7	2-1	4-6	Regis	22-7	12-3	10-4	Yale	1-0	0-0	#1-0
Idaho State	1-7	8-1	5-6	Rice	5-3	3-0	#1-3	*Includes neutral site pos	t-season tour	nament game	es.
Illinois	0-1		0-1	Rutgers	1-0		1-0	#Includes Neutral Site Gai	mes.		

Coaching Records

Coach	Years	Games	Won	Lost	Pct.
No Coach	3	7	5	2	.714
Claude Rothgeb (1906-08, 10)	4	20	10	10	.500
George Cassidy (1911)	1	9	5	4	.556
Harry Hughes (1912-25)	14	139	60	79	.432
P.E. Lavik (1926-29)	3	37	11	26	.297
Joe Ryan (1929-34)	6	74	30	44	.405
Saaly Salwachter (1935)	1	12	6	6	.500
Sam Campbell (1936-37)	2	25	10	15	.400
John Davis (1938-43, 45)	7	122	42	80	.344
E.D. Taylor (1946-49)	4	101	38	63	.376
H.B. Lee (1950)	1	30	7	23	.233
Bill Strannigan (1951-54)	4	116	60	56	.517
Jim Williams (1955-80)	26	645	352	293	.546
Tony McAndrews (1981-87)	7	200	80	120	.400
Boyd Grant (1988-91)	4	127	81	46	.638
Stew Morrill (1992-98)	7	207	121	86	.585
Ritchie McKay (1999-2000)	2	60	37	23	.617
Dale Layer (2001-07)	7	209	103	106	.493
Tim Miles (2007-present)	2	63	16	47	.254
Totals	105	2178	1074	1121	.493



			Conf	erend	e			0٧	erall					Conf	erend	e			0v	erall	
Year	Coach	W	L	PTS.	OPP.	RANK	W	L	PTS.	OPP.	Year	Coach	W	L	PTS.	OPP.	RANK	W	L	PTS.	OPP.
1901-02	None	-	-	-	-	_	2	0	73	19	1957-58	Jim Williams	9	5	940	861	T2	14	11	1641	1578
1902-03	None	-	-	-	-	_	1	0	19	17	1958-59	Jim Williams	6	8	930	959	6	8	14	1431	1490
1904-05	None	-	-	-	-	_	2	2	70	107	1959-60	Jim Williams	10	4	1007	902	T1	13	10	1603	1445
1905-06	Claude Rothgeb	-	-	-	-	_	2	2	109	123	1960-61	Jim Williams	12	2	926	759	T1	17	9	1678	1506
1906-07	Claude Rothgeb	-	-	-	-	_	5	3	234	245	1961-62	Jim Williams	10	4	942	854	3	18	9	1766	1670
1907-08	Claude Rothgeb	-	-	-	-	_	2	3	131	157	1962-63	Jim Williams	-	-	-	-	_	18	5	1650	1399
1909-10	Claude Rothgeb	-	-	-	-	_	1	2	105	125	1963-64	Jim Williams	-	-	-	-	_	16	9	1712	1506
1910-11	George Cassidy	-	-	-	-	_	5	4	294	255	1964-65	Jim Williams	-	-	-	-	_	16	8	1780	1623
1911-12	Harry Hughes	-	-	-	-	_	3	5	198	178	1965-66	Jim Williams	-	-	-	-	_	14	8	1667	1575
1912-13	Harry Hughes	-	-	-	-	_	4	4	210	188	1966-67	Jim Williams	-	-	-	-	_	13	10	1653	1580
1913-14	Harry Hughes	-	-	-	-	_	5	3	286	199	1967-68	Jim Williams	-	-	-	-	_	11	13	1766	1830
1914-15	Harry Hughes	-	-	-	-	_	7	3	285	221	1968-69	Jim Williams	-	-	-	-	_	17	7	1715	1620
1915-16	Harry Hughes	-	-	-	-	_	6	6	317	297	1969-70	Jim Williams	7	7	1096	1157	T5	14	9	1799	1686
1916-17	Harry Hughes	-	-	-	-	_	8	5	396	297	1970-71	Jim Williams	7	7	1121	1071	5	15	10	1981	1833
1917-18	Harry Hughes	-	-	-	-	_	5	5	259	248	1971-72	Jim Williams	7	7	1136	1161	T4	15	9	1901	1755
1918-19	Harry Hughes	-	-	-	-	_	1	13	262	414	1972-73	Jim Williams	5	9	957	1029	6	13	15	1964	2006
1919-20	Harry Hughes	-	-	-	-	_	5	5	259	248	1973-74	Jim Williams	5	9	922	911	7	12	14	1764	1684
1920-21	Harry Hughes	-	-	-	-	_	4	7	229	273	1974-75	Jim Williams	6	8	1051	1047	5	14	12	1990	1837
1921-22	Harry Hughes	-	-	-	-	_	4	7	218	254	1975-76	Jim Williams	6	8	1038	1087	T5	10	16	1915	1992
1922-23	Harry Hughes	-	-	-	-	_	0	1	13	26	1976-77	Jim Williams	6	8	966	946	T5	13	12	1770	1648
1923-24	Harry Hughes	6	3	190	221	2	6	5	217	260	1977-78	Jim Willliams	8	6	1087	1092	3	18	9	2055	1972
1924-25	Harry Hughes	2	10	208	356	7	2	10	208	356	1978-79	Jim Williams	3	9	837	919	T6	11	16	1986	2006
1925-26	P.E. Lavik	2	10	264	433	7	2	11	286	457	1979-80	Jim Williams	5	9	1032	1098	5	10	17	1969	2083
1926-27	P.E. Lavik	4	8	310	366	6	4	8	310	366	1980-81	Tony McAndrews	1	15	880	1140	9	3	24	1554	1911
1927-28	P.E. Lavik	5	7	411	469	T5	5	7	411	469	1981-82	Tony McAndrews	2	14	843	949	9	8	19	1536	1655
1928-29	Joe Ryan	6	6	401	398	T5	6	6	401	398	1982-83	Tony McAndrews	6	10	894	935	T7	11	17	1611	1645
1929-30	Joe Ryan	4	10	425	500	7	4	10	425	500	1983-84	Tony McAndrews	9	7	962	961	T4	16	14	1828	1794
1930-31	Joe Ryan	4	8	335	370	7	4	8	335	370	1984-85	Tony McAndrews	9	7	1067	1057	T3	18	12	2077	2001
1931-32	Joe Ryan	4	8	340	336	5	4	8	340	336	1985-86	Tony McAndrews	6	10	1044	1074	7	11	18	1816	1887
1932-33	Joe Ryan	7	5	364	375	3	7	5	364	375	1986-87	Tony McAndrews	7	9	1039	1092	6	13	16	1922	2020
1933-34	Joe Ryan	5	7	283	351	6	5	7	283	351	1987-88	Boyd Grant	8	8	1009	955	T5	22	13	2202	2007
1934-35	Saaly Salwachter	6	6	302	295	5	6	6	302	295	1988-89	Boyd Grant	12	4	1046	972	1	23	10	2125	2012
1935-36	Sam Campbell	3	9	484	612	6	3	9	484	612	1989-90	Boyd Grant	11	5	1017	958	T1	21	9	2029	1778
1936-37	Sam Campbell	7	5	457	462	4	7	6	482	504	1990-91	Boyd Grant	6	10	904	959	7	15	14	1814	1783
1937-38	John Davis	3	9	484	612	6	7	9	652	740	1991-92	Stew Morrill	8	8	1049	1091	T6	14	17	2004	2049
1938-39	John Davis	2	10	410	602	7	2	14	519	764	1992-93	Stew Morrill	9	9	1282	1279	T4	17	12	2170	2074
1939-40	John Davis	3	9	511	611	T5	6	12	797	891	1993-94	Stew Morrill	8	10	1314	1312	5	15	13	2153	2007
1940-41	John Davis	4	8	418	484	T5	10	9	699	695	1994-95	Stew Morrill	7	11	1305	1359	7	17	14	2321	2305
1941-42	John Davis	1	11	380	601	7	3	16	616	844	1995-96	Stew Morrill	11	7	1377	1362	4	18	12	2355	2224
1942-43	John Davis	0	4	139	237	2	7	9	622	637	1996-97	Stew Morrill	10	6	1169	1188	4	20	9	2180	2021
1944-45	John Davis	-	-	-	-	_	7	11	712	819	1997-98	Stew Morrill	8	6	893	886	T4	20	9	2011	1790
1945-46	E.D. Taylor	6	6	510	534	T4	15	9	1101	1005	1998-99	Ritchie McKay	7	7	1045	1010	T4	19	11	2168	1991
1946-47	E.D. Taylor	1	11	488	654	7	3	18	850	1089	1999-00	Ritchie McKay	8	6	963	924	4	18	12	2105	1924
1947-48	E.D. Taylor	1	9	458	614	6	6	15	1085	1190	2000-01	Dale Layer	6	8	896	875	T4	15	13	1932	1774
1948-49	E.D. Taylor	3	17	980	1227	6	14	21	1843	1935	2001-02	Dale Layer	3	11	930	1015	T7	12	18	2064	2047
1949-50	H.B. Lee	2	18	870	986	6	7	23	1410	1499	2002-03	Dale Layer	5	7	962	1011	6	19	14	2450	2363
1950-51	Bill Strannigan	6	14	994	1111	6	13	20	1748	1862	2003-04	Dale Layer	4	10	933	1026	T7	13	16	2036	2086
1951-52	Bill Strannigan	3	11	798	880	7	13	15	1770	1759	2004-05	Dale Layer	3	11	911	1002	T7	11	17	1966	1943
1952-53	Bill Strannigan	5	9	923	970	T5	12	14	1652	1643	2005-06	Dale Layer	4	10	1167	1224	8	16	15	2294	2219
1953-54	Bill Strannigan	12	2	905	813	1	22	7	1906	1689	2006-07	Dale Layer	6	10	1156	2130	T6	17	13	2178	2130
1954-55	Jim Williams	5	9	894	944	5	11	12	1464	1520	2007-08	Tim Miles	0	16	976	1206	9	7	25	2051	2318
1955-56	Jim Williams	7	7	933	945	T3	12	13	1608	1651	2008-09	Tim Miles	4	12	1149	1308	8	9	22	2142	2300
1956-57	Jim Williams	6	8	927	939	6	9	16	1651	1739											

Annual Leaders

Scoring				Rebound	S			Assists		
Year	Player, Pos.	Pts.	Avg.	Year	Player, Pos.	Reb.	Avg.	Year	Player, Pos.	Ast.
2008-09	Marcus Walker, G	462	17.1	2008-09	Andy Ogide, F	173	5.8	2008-09	Jesse Carr, G	63
2007-08	Marcus Walker, G	547	17.1	2007-08	Ronnie Aguilar, C	159	6.1	2007-08	Willis Gardner, G	87
2006-07	Jason Smith, F	504	16.8	2006-07	Jason Smith, F	304	10.1	2006-07	Cory Lewis, G	135
2005-06	Jason Smith, F	503	16.2	2005-06	Jason Smith, F	227	7.3	2005-06	Cory Lewis, G	136
2004-05	Matt Nelson, C	427	15.8	2004-05	Matt Nelson, C	159	5.9	2004-05	Micheal Morris, G	87
2003-04	Matt Nelson, C	374	15.6	2003-04	Matt Nelson, C	137	5.7	2003-04	Micheal Morris, G	96
2002-03	Matt Nelson, C	527	17.0	2002-03	Brian Greene, F	204	6.2	2002-03	Micheal Morris, G	121
2001-02	Brian Greene, F	485	16.2	2001-02	Brian Greene, F	226	7.5	2001-02	Andy Birley, G	116
2000-01	John Sivesind, G	352	12.6	2000-01	Garrett Patik, F	167	6.0	2000-01	Andy Birley, G	77
1999-00	Ceedric Goodwyn, F	533	17.8	1999-00	Garrett Patik, F	167	5.6	1999-00	Aki Palmer, G	78
1998-99 1997-98	Milt Palacio, G Jameel Mahmud, G	552	18.4	1998-99 1997-98	Milt Palacio, G Matt Barnett, F	157	5.2 7.6	1998-99 1997-98	Milt Palacio, G	130 148
1997-96	Bryan Christiansen, G/F	398 451	13.7 15.6	1996-97	Matt Barnett, F	219 226	7.0 7.8	1997-96	Milt Palacio, G Milt Palacio, G	147
1995-96	David Evans, G	568	18.9	1995-96	Matt Barnett, F	196	6.5	1995-96	Bobby Sellers, G	155
1993-90	David Evans, G	427	17.1	1993-90	Kish Lewis, F	176	5.7	1993-90	Bobby Sellers, G	109
1993-94	Damon Crawford, F	469	16.8	1993-94	Jeff Shelley, F	221	7.9	1993-94	Ryan Yoder, G	187
1992-93	Keith Bonds, G	390	13.4	1992-93	Doug Larson, F	148	5.1	1992-93	Ryan Yoder, G	204
1991-92	Aaron Atkinson, F	420	13.5	1991-92	Doug Larson, F	176	5.7	1991-92	Ryan Yoder, G	126
1990-91	Chuckie White, F	392	14.5	1990-91	Chuckie White, F	163	6.0	1990-91	Lynn Tryon, G	77
1989-90	Mike Mitchell, F	586	19.5	1989-90	Mike Mitchell, F	201	6.7	1989-90	Lynn Tryon, G	109
1988-89	Pat Durham, F	611	18.5	1988-89	Pat Durham, F	251	7.6	1988-89	Trent Shippen, G	97
1987-88	Pat Durham, F	676	19.3	1987-88	Pat Durham, F	228	6.5	1987-88	David Turcotte, G	115
1986-87	Pat Durham, F	526	18.1	1986-87	Pat Durham, F	271	9.4	1986-87	Anthony Lee, G	104
1985-86	Rich Strong, C	490	16.9	1985-86	Rich Strong, C	221	7.6	1985-86	David Turcotte, G	91
1984-85	Rich Strong, C	400	13.3	1984-85	Rich Strong, C	211	7.0	1984-85	Rich Strong, C	107
1983-84	Rich Strong, C	399	13.3	1983-84	Rich Strong, C	198	6.6	1983-84	Rich Strong, C	88
1982-83	Mark Steele, F	337	13.5	1982-83	Mark Steele, F	184	7.1	1982-83	Ray Lego, G	84
1981-82	Mark Steele, F	292	11.7	1981-82	Mark Steele, F	150	6.0	1981-82	Eddie Hughes, G	94
1980-81	Eddie Hughes, G	346	13.7	1980-81	Rick Semin, F	126	4.8	1980-81	Kevin Bromley, G	106
1979-80	Barry Young, F	397	14.7	1979-80	Rudy Watley, F	189	7.0	1979-80	Eddie Hughes, G	77
1978-79	Barry Young, F	468	17.5	1978-79	Rudy Watley, F	168	6.1	1978-79	Alton Brandon, G	110
1977-78	Barry Young, F	548	20.2	1977-78	Alan Cunningham, F	246	9.1	1977-78	Alton Brandon, G	84
1976-77	Alan Cunningham, F	457	19.0	1976-77	Larry Paige, C	218	8.7	1976-77	Fred Anzures, G	100
1975-76	Lorenzo Cash, F	486	18.7	1975-76	Lorenzo Cash, F	157	6.0	1975-76	Fred Anzures, G	114
1974-75	Barry Sabas, G	368	14.2	1974-75	Tim Hall, F	191	7.3	1974-75	Fred Anzures, G	47
1973-74	Tim Hall, F	409	15.7	1973-74	Tim Hall, F	269	7.1	1973-74	Rudy Carey, G	140
1972-73	Gary Rhoades, G	597	21.3	1972-73	Gary Rhoades, G	221	7.9			
1971-72	George Price, F	465	19.4	1971-72	Travis Lackey, F	267	11.1			
1970-71	Rick Fisher, F	450	18.7	1970-71	Mike Childress, F	349	13.9			
1969-70	Cliff Shegogg, F	435	18.9	1969-70	Mike Childress, F	392	17.0			
1968-69	Cliff Shegogg, F	400	16.6	1968-69	Cliff Shegogg, F	158	6.1			
1967-68	Lloyd Kerr, G	350	14.6	1967-68	Mike Davis, F	178	7.4			
1966-67	Bob Rule, F	340	14.8	1966-67	Bob Rule, F	197	8.6			
1965-66	Lonnie Wright, G	459	20.9	1965-66	Bob Rule, F	206	9.8			
1964-65	Lonnie Wright, G	434	19.7	1964-65	Sonny Bustion, F	223	10.1			
1963-64	Lonnie Wright, G	353	14.1	1963-64	Sonny Bustion, F	192	7.7			
1962-63	Bill Green, C	649	28.2	1962-63	Bill Green, C	211	9.2			
1961-62	Bill Green, C	573	21.2	1961-62	Bill Green, C	258	9.6			
1960-61	Bill Green, C	440	17.7	1960-61	Bill Green, C	257	9.9			
1959-60	Chuck Newcomb, F	395	17.2	1959-60	Larry Hoffner, F	236				
1958-59	Chuck Newcomb, F	344	15.6	1958-59	Larry Hoffner, F	234	7.0			
1957-58	Chuck Newcomb, F	346	13.8	1957-58	Chuck Newcomb, F	189	7.6			
1956-57	Stan Albert, G	365	15.2	1956-57	Richard Gregory, F	230	9.2			
1955-56	Gary Hibbard, C	391	17.0	1955-56	Gary Hibbard, F	288	12.5			
1954-55	Hal Kinard, G	305 480	13.3	1954-55	Dennis Stuehm, C	268	9.6			
1953-54	Dennis Stuehm, C	480	16.6							
1952-53	Dennis Stuehm, C	296	11.4							
1951-52	Bob Betz, G	291 464	10.4							
1950-51	Bill Gossett, C	464 365	14.2							
1949-50 1948-49	Glen Anderson, F Don Dobler, F	365 379	12.2 10.8							
1948-49	Don Dobler, F	281	13.1							
10T1-40	טטוו טטטופו, ו	201	13.1							

Annual Leaders | Miscellaneous Streaks

Blocked S	hots		Steals		
Year	Player, Pos.	BS	Year	Player, Pos.	Sti.
2008-09	Andy Ogide, F	19	2008-09	Marcus Walker, G	29
2007-08	Stuart Creason, C	31	2007-08	Marcus Walker, G	35
2006-07	Stuart Creason, C	64	2006-07	Cory Lewis, G	61
2005-06	Michael Harrison, F	66	2005-06	Cory Lewis, G	47
	Jason Smith, F	66	2004-05	Micheal Morris, G	36
2004-05	Jason Smith, F	36	2003-04	Dwight Boatner, G	30
2003-04	Matt Nelson, C	39	2002-03	Brian Greene, F	38
	Micheal Morris, G	39	2001-02	Brian Greene, F	52
2002-03	Matt Nelson, C	44	2000-01	Aki Palmer, G	41
	Micheal Morris, G	44	1999-00	John Sivesind, G	30
2001-02	Matt Nelson, C	41	1998-99	Andre McKanstry, G	68
2000-01	Garrett Patik, F	9	1997-98	Milt Palacio, G	49
1999-00	John Ford, C	41	1996-97	Milt Palacio, G	43
1998-99	John Ford, C	33	1995-96	David Evans, G	72
1997-98	Ryan Chilton, C	72	1994-95	David Evans, G	46
1996-97	Ryan Chilton, C	63	1993-94	Damon Crawford, F	66
1995-96	Joe Vogel, C	62	1992-93	Ryan Yoder, G	39
1994-95	Joe Vogel, C	43	1991-92	Doug Larson, F	46
1993-94	Joe Vogel, C	57	1990-91	Mark Meredith, G	46
1992-93	Joe Vogel, C	18	1989-90	Mike Mitchell, F	59
1991-92	Doug Larson, F	22	1988-89	Pat Durham, F	54
1990-91	Mark Meredith, G	15	1987-88	Eric Friehauf, F	48
1989-90	Eric Friehauf, F	17	1986-87	Anthony Lee, G	43
1988-89	Pat Durham, F	44	1985-86	John Dudley, G	25
1987-88	Pat Durham, F	45	1984-85	Todd Benn, G	33
1986-87	Pat Durham, F	62	1983-84	John Dudley, G	25
1985-86	Rich Strong, C	36	1982-83	Mark Steele, F	25
1984-85	Mike Gray, F	26	1981-82	Eddie Hughes, G	32
1983-84	Rich Strong, C	33	1980-81	Eddie Hughes, G	38
1982-83	Rich Strong	23	1979-80	Eddie Hughes, G	42
1981-82	Mark Steele, C	23			
1980-81	Ray Holmes, F	9			



Miscellaneous Streaks Win Streaks

Wins	Season(s)	Coach
11	1988-89	Boyd Grant
10	1997-98	Stew Morrill
8	1999-2000	Ritchie McKay
8	1962-63	Jim Williams
8	1945-46	E.D. Taylor
8	1953-54	Bill Strannigan
8	1968-69	Jim Williams
7	1977-78	Jim Williams
7	1960-61	Jim Williams
6	1984-85	Tony McAndrews
6	1989-90	Boyd Grant
6	1994-95	Stew Morrill

Road/Neutral Site Win Streaks

Wins	Season(s)	Coach
6	1988-89	Boyd Grant
6	1963-64	Jim Williams
6	1945-46	E.D. Taylor
4	1990-91	Boyd Grant
4	1968-69	Jim Williams
4	1962-63	Jim Williams
4	1961-62	Jim Williams
4	1953-54	Bill Strannigan

Season Victories

Wins	Season(s)	Record (Post-Season)
23	1988-89	23-10 (NCAA)
22	1953-54	22-7 (NCAA)
22	1987-88	22-13 (NIT)
21	1989-90	21-9 (NCAA)
20	1996-97	20-9
20	1997-98	20-8
19	2002-03	19-14 (NCAA)
18	1999-2000	18-12
18	1995-96	18-12 (NIT)
18	1962-63	18-5 (NCAA)
18	1977-78	18-9
18	1961-62	18-9 (NIT)
18	1984-85	18-12
17	1968-69	17-7 (NCAA)
17	1960-61	17-9 (NIT)

Season Winning Percentage

	3	
Pct.	Season	Record
.782	1962-63	18-5
.759	1953-54	22-7
.708	1968-69	17-7
.700	1989-90	21-9
.696	1988-89	23-10
.689	1996-97	20-9
.689	1997-98	20-9
.667	1961-62	18-9
.667	1977-78	18-9
.667	1964-65	16-8
.653	1960-61	17-9
.640	1963-64	16-9
.633	1998-99	19-11

Moby Arena Facts and Records

Moby Arena Facts & Figures	
Dedication Game	Jan. 27, 1966
ResultColorado State 109, New Me	exico State 70
Longest Moby Win Streak	14, Twice
All-Time Moby Record43	4-188 (.698)

Team Records Field Goals

Attempts: 115	West Texas State vs. Colorado State	Dec. 12,1970
By Two Teams: 219	West Texas State vs. Colorado State	Dec. 12, 1970
Fewest Attempts: 39	Colorado State vs. Air Force	Jan. 20, 2009
•	Colorado State vs. UTEP	Feb. 15, 1975
	Colorado State vs. Air Force	Jan. 12, 2004
Fewest By Two Teams: 72	Air Force vs. Colorado State	Feb. 20, 1989
Made: 45	Colorado State vs. New Mexico State	Jan. 24, 1966
By Two Teams: 81	Cal State-Hayward vs. Colorado State	Dec. 2, 1975
Fewest Made: 14	UTEP vs. Colorado State	Feb. 23, 1974
Fewest In One Half By Two Teamsf: 13	Colorado State vs. Utah	Feb. 14, 1998
Best Percentage: .692	Colorado State vs. Southern Oregon	Nov. 18, 2000
One Half: .800	Colorado State vs. New Mexico	Jan. 11, 1986
Lowest Percentage: .236	Pacific vs. Colorado State	Dec. 9, 1976
Lowest Percentage In A Half: .133	Pacific vs. Colorado State	Dec. 12, 1978

Free Throws

Attempts: 56	Colorado State vs. UNLV	Jan. 26, 2004
By Two Teams: 92	Colorado State vs. UNLV	Jan. 26, 2004
Fewest Attempts: 1	Arkansas Tech vs. Colorado State	Dec. 30, 2005
Fewest By Two Teams: 18	Colorado State vs. Air Force	Dec. 13, 1975
Made: 39	Colorado State vs. Oral Roberts	Dec. 17, 1988
By Two Teams: 57	Colorado State vs. UNLV	Jan. 26, 2004
Fewest Made: 0	Arkansas Tech vs. Colorado State	Dec. 30, 2005
	Texas-Pan American vs. Colorado State	Nov. 25, 1989
Fewest by Two Teams: 11	Colorado State vs. Air Force	Dec. 13, 1975
Best Percentage: 1.000	Colorado State vs. Montana	Nov. 30, 1974
Lowest Percentage: .000	Arkansas Tech (0-1)	Dec. 30, 2005
	Texas-Pan American (0-5)	Nov. 25, 1989

Rebounds

Fewest: 11 Wisconsin-Green Bay vs. Colorado State Nov. 25, 198	Most: 79 By Two Teams: 148	Colorado State vs. West Texas State Colorado State vs. West Texas State	Dec. 12, 1970 Dec. 12, 1970
Fewest Two Teams: 35 Colorado State vs. Wisconsin-Green Bay, Nov. 25, 198	,		,
Towast, Two Tourist. Co	Fewest, Two Teams: 35	Colorado State vs. Wisconsin-Green Bay	Nov. 25, 1985

Assists Most: 27

By Two Teams: 52	Colorado State vs. Brigham Young	Jan. 25, 1979
Most: 27	Colorado State vs. Colorado	Dec. 6, 1993

Fouls Most: 37

Most: 37	UNLV VS. Colorado State	Jan. 26, 2004
By Two Teams: 65	Colorado State vs. UTEP	Feb. 23, 1974
-	UNLV vs. Colorado State	Jan. 26, 2004
Fewest: 6	Colorado State vs. Rice	Dec. 10, 1970
Fewest By Two Teams: 23	Colorado State vs. Lamar	Dec. 30, 1978
Disqualifications: 5	UNLV vs. Colorado State	Jan. 26, 2004

Points

Most: 119	Colorado State vs. Fort Lewis	Dec. 28, 199	32
Most In A Half: 69	Colorado State vs. West Texas State	Dec. 12, 197	70
By Two Teams: 210	Colorado State vs. West Texas State	Dec. 12, 197	70
By Two Teams In A Half: 126	Colorado State vs. West Texas State	Dec. 12, 197	70
One Team, Overtime: 21	Nebraska vs. Colorado State	Jan. 10, 198	35
Two Teams, Overtime: 32	Colorado State vs. Nebraska	Jan. 10, 198	35
Fewest, Overtime: 2	Colorado State vs. Wyoming	Jan. 22, 197	77
Fewest: 30	Colorado State vs. UTEP	Feb. 11, 198	32
Fewest Points In A Half: 10	Pacific vs. Colorado State	Dec. 9, 196	38
Fewest Points By Two Teams: 87	Colorado State vs. Wyoming	Feb. 3, 197	9;
Fewest Points In A Half By Two Teams: 30	Utah vs. Colorado State	Feb. 14, 199	98

Miscellaneous

MIISCEIIAIIEUUS		
Winning Margin: 61	Colorado State 108, Northern Colorado 47	7Nov. 20, 1997
Losing Margin: 31	Wyoming 85 vs. Colorado State 54	Jan. 17, 1981
Largest Crowd: 11,642	Colorado State vs. New Mexico	Feb. 4, 1978
Smallest Crowd: 1,497	Colorado State vs. Loyola-Marymount	Nov. 26, 1983
Consecutive Victories: 13	1990	
Consecutive Losses: 9	2007-08	
Most Overtimes: 3	Colorado State vs. Wyoming	Feb. 14, 1987

Individual Records

Field Goals

Attempts: 36	Freeman Williams, Portland State	Nov. 29, 1975
Made: 19	Freeman Williams, Portland State	Nov. 29, 1975
Percentage: .833 (10-12)	Imani Martin, Colorado State (vs. SW Texas State)	Dec. 29, 1974
(Min. 10 Attempts)		

Free Throws

Attempts: 20	Nate Archibald, UTEP	Jan. 8, 1970
Made: 17	Nate Archibald, UTEP	Jan. 8, 1970
Percentage: 1.000	By Many	

Rebounds

Most: 26	Mike Childress,	Colorado State ((vs. San Jose State)	Dec. 22, 1969
----------	-----------------	------------------	----------------------	---------------

Assists

Aggigig		
Most: 12	Rudy Carey, Colorado State (vs. WisMilwaukee)	Feb. 11, 1974
	Ryan Yoder, Colorado State (vs. Fort Lewis)	Dec. 30, 1993

Points

1997

14-3

.823

One Half: 31	Freeman Williams, Portland State	Nov. 29, 1975
Game: 44	Freeman Williams, Portland State	Nov. 29, 1975

Home Win S	treaks		Moby A	rena	Year-by	-Year	
Wins Season(s))	Ended By	Attenda	nce			
22 1960-62		Utah State	Year	G	Record	Atten.	Avg
15 1954-55		Brigham Young	2008-09	15	6-9	48,858	3,257
14 2001-02 -	- 2002-03	Wyoming					
14 1989-90 11 1977-78		Wyoming New Mexico	2007-08	13	3-10	43,588	3,353
10 6 Times		NOW MICKIGO	2006-07	14	10-4	64,687	4,620
			2005-06	15	9-6	64,548	4,303
Moby Win St	treaks		2004-05	15	11-4	51,788	3,453
Wins Season(s		Ended By	2003-04	12	8-4	58,521	4,877
14 2001-02 -	2002-03	Wyoming	2002-03	18	14-4	70,498	3,917
14 1989-90		Wyoming	2001-02	14	7-7	45,610	3,258
11 1977-78 10 4 Times		New Mexico	2000-01	13	10-3	51,775	3,983
10 4 1111165			1999-00	13	10-3	63,437	4,880
Largest Mob	v Crowds		1998-99	16	14-2	70,719	4,420
	•	Mexico; L 82-91	1997-98	15	12-3	85,461	5,697
		oming: L 74-76	1996-97	17	14-3	94,646	5,567
,		oming; L 87-88	1995-96	16	11-5	107,270	6,704
		as St.; W 64-49	1994-95	16	12-4	92,962	5,810
		oming; W 61-59 lexico; W 92-65	1993-94	15	12-3	100,150	6,677
		oming; W 54-49	1992-93	16	14-2	94,801	5,925
	972	UTEP; W 63-62	1991-92	16	10-6		6,909
		oming; L 67-71				110,548	
10. 9,990 19	990	BYU; W 59-57	1990-91	14	8-6	112,576	8,028
B# - b 14/5			1989-90	14	13-1	119,056	8,509
Moby Wins Rank Year	W-L		1988-89	14	12-2	117,186	8,370
Rank Year 1. 1988	vv-L 15-2		1987-88	17	15-2	106,225	6,249
2. 2003	14-4		1986-87	15	9-6	59,502	3,976
1999	14-2		1985-86	14	9-5	66,059	4,719
1997	14-3		1984-85	15	12-3	102,170	6,811
1993	14-2		1983-84	18	13-5	78,068	4,333
6. 1990 1984	13-1 13-5		1982-83	14	8-6	73,016	5,215
8. 1998	12-3		1981-82	13	6-7	74,793	5,947
1995	12-4		1980-81	12	2-10	52,361	4,363
1994	12-3		1979-80	15	8-7	70,812	4,721
1989	12-2		1978-79	15	9-6	86,212	5,747
1985	12-3		1977-78	13	12-1	62,677	4,821
1978 1972	12-1 12-3		1976-77	13	9-4	64,153	4,935
1372	12 0		1975-76	14	9-5	60,734	4,672
Moby Win Pe	ercentane	•	1974-75	15	11-4	76,283	5,086
Rank Year		Pct.	1973-74	13	9-4	92,850	7,142
1. 1990		929					
2. 1978		923	1972-73	13	9-4	84,861	6,528
3. 1992		909	1971-72	15	12-3	99,882	6,659
4. 1969 5. 1988		909 882	1970-71	12	8-4	88,915	6,409
6. 1999		875	1969-70	12	10-2	75,813	6,318
7. 1993		875	1968-69	11	10-1	80,638	7,331
8. 1989		857	1967-68	13	8-5	64,464	4,959
9. 1967	10-2 .	833	1966-67	12	10-2	85,619	7,135

56,185 8,028



Media Information

112	Madi	a Guide	linaa
11/	IVICEOU	2 3 5 1 1 1 1 1 1 1 1 1 1	111111255

- Media Relations Staff
- 113 114
- MWC Composite Record The Mountain West Conference 115
- 116 CSU Media Outlets

Media Guidelines



Directions to Moby Arena From the South (Denver)

Take Interstate 25 North into Fort Collins. Exit I-25 (exit 265) and head West on Harmony Road. Turn right onto College Avenue and then left onto Prospect Road. Proceed on Prospect and turn right onto Shields. Moby Arena will be ahead and to your right. Enter the parking lot from at the corner of Shields and Elizabeth Streets.

From the North (Cheyenne)

Take Interstate 25 South into Fort Collins. Exit I-25 (exit 268) and head West on Prospect Road. Turn right onto Shields. Moby Arena will be ahead and to your right. Enter the parking lot from the corner of Shields and Elizabeth Streets.

CSU Media Relations

- The CSU media relations office is available to assist you with coverage of the Colorado State men's basketball program. Assistant director of media relations Danny Mattie, and student-assistants Garrett Finke, Nic Hallisey and Alan Rakowski, and the rest of the media relations staff will be happy to serve you during the 2009-10 season.
- The media relations office is located in the McGraw Athletic Center in Room 311 on the main campus of Colorado State University.
- For information regarding credentials, interviews, statistics, press conferences, etc., please contact Danny Mattie by phone at 970/491-5050 or by e-mail at d.mattie@ colostate.edu.
- To assist you during the season, please take time to read the media information found on this page.

CSURAMS.com

 The official Web site for Colorado State athletics is csurams.com/featuring the latest news/information/statistics and rosters for all of the Rams' 16 athletic programs.

Game Notes

 Game notes are available at least 48 hours prior to each game (except on days with back-to-back games) on the school's official Web site, CSURams.com. News releases also will be e-mailed to media outlets upon request.

Colorado State Media E-mail List

To receive e-mail updates on the Rams, e-mail assistant director of media relations
 Danny Mattie at d.mattie@colostate.edu
 with a message stating that you would like
 to receive the news releases via e-mail.

Video Highlights

Contact Joe Vasos at 970/491-5946 regarding video highlights.

Media Credentials

 Media credentials are distributed on a season or single-game basis. Requests should be made at least one week prior to an event. Credentials will be left prior to the match at media will call, located at the lower (ground level) southwest entrance of Moby Arena, adjacent to the Academic & Training Center and north of the Ram Field softball complex.

Parking

- Access to the parking lot immediately west of the McGraw Center will require an "A" permit from 7:30 a.m. to 4 p.m. weekdays
- Annual permits can be purchased through the Office of Parking Management Web site: www.colostate.edu/depts/parking.
- Event parking permits will be made available to credentialed media for home games at Moby Arena. To acquire an event parking pass contact a member of the CSU media relations staff.

Photographer Guidelines

- Photo credentials are issued only to accredited photographers. Passes must be displayed at all times.
- Photographer's boxes are located at both ends of the playing court, on the south side of each basket standard, opposite the team benches. Still and video photographers are allowed to be positioned in either of these boxes only.
- Photography is not allowed from any of the courtside media or donor seating along either baseline or the south side of the playing court, the team bench area, or official scorer's table.
- No photography equipment (i.e., cameras, strobes) shall be attached to the backboard, goal standards or tables located courtside without specific, prior written permission.
- Still photographers may not utilize flash attachments at any courtside location.
- Tripods may not be placed on or beside the playing floor, or on any table.
- Upper-level still and video photographer positions are located above the south side seating areas and in the press box overhead on the north side. Photographers are unable to use the south side location for any game that is being televised. Individuals seeking to use the north side location must be granted permission by a member of the athletic media relations staff.

Interview Guidelines

- Interviews, either in person or via telephone, with members of Colorado State's men's basketball coaching staff and student-athletes must be coordinated through assistant media relations director Danny Mattice
- Home and/or cell phone numbers will not be provided to the media, by the coaches, student-athletes, or the athletic department. Media are asked not to request an individual's personal contact information, including e-mail and cell number, but rather to contact Danny Mattie.
- Student-athletes and coaches are available for interviews at the conclusion of selected practice sessions. Student-athlete interviews will not conflict with classes, meetings, medical treatment or practice times.
- Interviews are not permitted in the locker room or training room.
- No pregame interviews will be granted on game days.
- Telephone interviews should be requested at least 24 hours in advance and coordinated through Danny Mattie. All interviews will be processed on an availability basis involving the requested interviewee.

Postgame Guidelines

- At the conclusion of every game, Colorado State coach Tim Miles will use the NCAAsuggested 10-minute cooling period to address members of the team.
- At the conclusion of the NCAA-suggested cooling period, Miles will address the media in the Adolf Coors Family Foundation Auditorium, Room 100, in the McGraw Atheltic Center.
- Colorado State's locker room is closed to the media at all times. Specific players will be brought to the press conference upon request.
- The media relations office will do its best to accomodate all properly made requests.
- Other than network contractual obligations, no student-athlete or coach can appear on a live postgame television or radio interview without permission obtained prior to the game from Danny Mattie.

MWC Teleconference

- The Mountain West Conference men's basketball coaches will participate in a weekly media teleconference Jan.4-March 8, 2010
- The calls are scheduled every Monday and can be heard live via the MWC Web site or by contacting the MWC communications office for the call-in number.
- This teleconference is for accredited media only.
- A replay of each teleconference will be made available on the MWC Web site.
- Colorado State Head Coach Tim Miles is scheduled to be available to media on the conference call between 11:12-11:22 a.m. each week.

Broadcast Rights and Restrictions

Colorado State, its opponent and the respective conference designate the broadcast rights for all games. CSU follows the guidelines established by the NCAA Championship Events Committee. Radio and television stations and Internet sites that have not purchased rights shall not carry any broadcast report from the arena on a live basis or any live description, footage of any game action while it is still in progress. No pregame and, or postgame live coverage shall be permitted for two hours before and one-half hour after the sporting event without the express permission of the university. Per NCAA guidelines, stations are limited to three minutes of highlights per news show. Television stations also are prohibited from selling, loaning or giving away footage to any individual or agency for use on any non-sports-news program produced or aired by the station. Matches that are broadcast by television networks may have additional restrictions. Also, per NCAA regulations, footage and photos of athletes with eligibility remaining may NOT be used to commercially promote any product, service or media outlet and may not be sold, loaned to other individuals, agencies for this purpose. Disrespect of credential privileges will result in withdrawal of all future credentials

Media Relations Staff



Zak Gilbert
Director of Media Relations
Office: 970/491-5067
Home: 970/232-9972
Cell: 970/217-1638
E-mail: Zak.Gilbert@colostate.edu

Contact For: Football, Tennis, Water Polo, Swimming and Diving

Zak Gilbert enters his third season in Colorado State's athletic department. He officially joined the university on July 2, 2007.

The media relations staff, including two assistant directors and 15 student-assistants, is responsible for the publicity of all 16 intercollegiate sports, including press releases, game notes, media guides and national honors campaigns. The office also manages content and maintenance of the department's official Web site CSURams.com, press credentials, press conferences, and press-box and press-row operations, while serving as a liaison between the local and national media and the athletic department.

Gilbert, 34, is only the second person to direct media relations over the last 29 years. In a 2007 restructuring of the office, he replaced senior associate athletic director Gary Ozzello, who gave up day-to-day media relations responsibilities in order to oversee several external relations staffs, including media relations. In addition to the overall staff operation, Gilbert works directly with the Rams' football, swimming and diving, women's tennis and water polo teams.

Gilbert returned to Fort Collins, his hometown, after six years in the Green Bay Packers public relations department, where among an assortment of duties he served as chief publicist for Brett Favre, the NFL's all-time leader in wins and nearly every career passing category.

Prior to his time in Titletown, Gilbert worked nearly four seasons (1998-2001) in the Colorado Rockies communications department. He also interned in the Super Bowl XXXII champion Denver Broncos PR department (1997) and wrote for the Boulder Daily Camera and Associated Press. And, during college, he worked every semester in the University of Colorado's athletic media relations office, where he served as chief undergraduate assistant for football during a four-year period that saw the Buffaloes win a Heisman Trophy, Butkus Award and Thorpe Award.

He earned a bachelor's degree in news-editorial journalism from the University of Colorado in December of 1997.

Born in Aurora, Colo., Gilbert graduated in 1994 from Fort Collins High School, where he lettered in football, served as the sports editor for his school paper, and delivered a commencement speech at Moby Arena.

He and his wife, Jennifer, reside in Fort Collins with their three children, Ashlynn, Braden and Caitlynn, a toddler the couple adopted in 2006. His younger sister, Lara, is pursuing a degree in apparel and merchandising at Colorado State.



Danny Mattie
Asst. Diretor of Media Relations
Office: 970/491-5050
Cell: 970/217-3140
E-mail: D.Mattie@colostate.edu

Contact For: Volleyball, Men's Basketball and Softball

Danny Mattie begins his fourth season as assistant director of media relations, his eighth overall in the Colorado State athletic department. He began work as a full-time employee on Aug. 26, 2006.

Mattie,25, serves as the primary publicist for CSU's volleyball, men's basketball and softball programs, while offering statistical support at all Rams' home football games.

Before earning his promotion to assistant director, Mattie served as an undergraduate student assistant all four years during college at Colorado State. During his senior year, he served as the top contact for women's basketball, traveling with the team.

A native of Trinidad, Colo., Mattie worked as a media relations intern for USA Basketball in Colorado Springs, Colo., during the summer of 2005. Mattie has also been the official statistician for the annual USA Basketball Youth Development Festival each summer since 2003.

Mattie graduated from Colorado State in 2006 with a bachelor's degree in technical journalism. He is single and lives in Fort Collins.



Danielle Marshall Asst. Diretor of Media Relations Office: 970/491-6494 Cell: 970/980-7353 E-mail: Danielle.Marshall@colostate.edu

Contact For: Women's Basketball, Men's and Women's Golf, and Track & Field

Danielle Marshall begins her first season as an assistant director of media relations in the Colorado State Universtiy department of athletics. She began work at Colorado State in June.

Marshall will head the publicity efforts and serve as a media liaison for Colorado State's womens basketball, men's and women's golf and men's and women's track & field.

Starting out as an intern in the CSU marketing department in 2007, Marshall worked on the sidelines during football, volleyball, and men's and women's basketball helping out with the in-game promotions. In the spring of 2008, she also handled all of the in-game promotions for CSU softball. In April of 2008, Marshall was hired as a web content coordinator in the department of Web communications, a role in which she handled all maintenance and content for CSURAMS.com, the official site of CSU athletics.

Marshall graduated from Colorado State in 2008 with a bachelor's degree in technical journalism.



Andrew Woerpel Media Relations Assistant
Phone: 970/227-5053
E-mail: arwoerp@gmail.com

Contact For: Cross Country

2009-10 Media Relations Student-Asssistants

Zach Balside	Water Polo
Jeff Black	Men's Golf
Stuart Buchanan	Football
Tawny Dennis	Softball
Garrett Finke	Men's Basketball
Nick Frank	Football
Nic Hallisey	Men's Basketball
Katy Johnstone	Volleyball
Mallory Mortvedt	Cross Country/Track & Field
Dani Musso	Swimming & Diving
Vanessa Nettingham	Women's Basketball
Amanda Nutting	Women's Basketball
Alan Rakowski	Men's Basketball
Leah Sakdol	Women's Golf/Volleyball
Justin Warren	Tennis

MWC Composite Schedule

New Mexico Highlands at New Mexico (exh.), 7 p.m. MT California Baptist at San Diego State (exh.), 7 p.m. PT

Thursday, Nov. 5

Trinity Western at BYU (exh.), 7 p.m. MT BYU-TV

Saturday, Nov. 7

Findlay at Utah (exh.), 12 noon MT Western State at Colorado State (exh.), 5 p.m. MT Regis at Wyoming (exh.), 5:30 p.m. MT

Tuesday, Nov. 10 Washburn at UNLV (exh.), 7 p.m. PT Central Washington at BYU (exh.), 7:30 p.m. MT BYU-TV Point Loma Nazarene at San Diego State (exh.), 7 p.m. PT

Friday, Nov. 13

Mid-American Christian at TCU, 7 p.m. CT Idaho at Utah, 7 p.m. MT Bradley at BYU, 7:30 p.m. MT The Mtn South Dakota State at Wyoming, 7:30 p.m. MT Western State at Air Force, 8 p.m. MT Basketball Travelers Tip-Off Tournament (Eugene, Ore.) Colorado State vs. UC Davis, TBA

Saturday, Nov. 14

UC San Diego at San Diego State, 2 p.m. PT UC Riverside at New Mexico, 7 p.m. MT Pittsburg State at UNLV, 7 p.m. PT Basketball Travelers Tip-Off Tournament (Eugene, Ore.) Colorado State vs. Winston-Salem State, TBA

Sunday, Nov. 15

Basketball Travelers Tip-Off Tournament (Eugene, Ore.) Colorado State at Oregon, TBA

Monday, Nov. 16

San Diego State at Saint Mary's, 11 p.m. PT NIT Season Tip-Off (Tempe, Ariz.) TCU vs. CS Northridge, TBA

Tuesday, Nov. 17

New Mexico at New Mexico State, 7 p.m. MT Idaho State at BYU, 7:30 p.m. MT NIT Season Tip-Off (Tempe, Ariz.) TCU vs. TBD, TBA

Wednesday, Nov. 18

Utah State at Utah, 6 p.m. MT The Mtn Peru State at Wyoming, 7 p.m. MT Nevada at UNLV, 7:30 p.m. PT The Mtn.

Thursday, Nov. 19

Santa Clara at San Diego State, 7 p.m. PT

Friday, Nov. 20

BYU at Hawai'i, 7 p.m. HT Reggie Minton Air Force Classic Dickinson State at Air Force, 8 p.m. MT Basketball Travelers Tournament Nicholls State at New Mexico, 8:15 p.m. MT Colorado State at Indiana State, TBA

Saturday, Nov. 21

Las Vegas Invitational Southern at Utah, 7 p.m. MT Boise State at Wyoming, 7 p.m. MT Southern Illinois at UNLV, 7 p.m. PT Basketball Travelers Tournament Louisiana Tech at New Mexico, 8:15 p.m. MT Reggie Minton Air Force Classic TBD at Air Force, TBA TCU at Nebraska, TBA

Sunday, Nov. 22

Basketball Travelers Tournament Miami (OH) at New Mexico, 4:15 p.m. MT

Monday, Nov. 23

San Diego State at Fresno State, 7 p.m. PT NIT Season Tip-Off TBD at TCU, TBA

Tuesday, Nov. 24

Southern at BYU, 7 p.m. MT Mayville State at Colorado State, 7 p.m. MT Las Vegas Invitational Seattle at Utah, 7 p.m. MT NIT Season Tip-Off TBD at TCU, TBA

Wednesday, Nov. 25

Wyoming at Denver, 7 p.m. MT Holy Cross at UNLV, 7 p.m. PT San Diego State at Pacific, 7 p.m. PT NIT Season Tip-Off Semifinals (New York, N.Y.) TCU vs. TBD, TBA

Friday, Nov. 27

Weber State at BYU, 7:30 p.m. MT World Vision Challenge Monmouth at Wyoming, 7:30 p.m. MT Las Vegas Invitational (Las Vegas, Nev.) Utah vs. Illinois, 7:30 p.m. PT New Mexico at Hawai'i, 8 p.m. HT NIT Season Tip-Off Championship (New York, N.Y.) TCU vs. TBD. TBA

Saturday, Nov. 28

Louisville at UNLV, 1 p.m. PT VERSUS Charleston Southern at Air Force, 7 p.m. MT Northern Arizona at San Diego State, 7 p.m. PT World Vision Challenge Hampton at Wyoming, 7:30 p.m. MT Las Vegas Invitational (Las Vegas, Nev.) Utah vs. TBD, TBA

Sunday, Nov. 29

San Francisco at Colorado State, 2 p.m. MT World Vision Challenge Pepperdine at Wyoming, 3 p.m. MT Louisiana Tech at TCU, 7 p.m. CT

Tuesday, Dec. 1

Colorado State at Northern Colorado, 7 p.m. MT

Wednesday, Dec. 2 North Carolina Central at Air Force, 7 p.m. MT BYU at Utah State, 7 p.m. MT California at New Mexico, 7 p.m. MT Utah at Weber State, 7 p.m. MT TCU at SMU, 7:30 p.m. CT San Diego State at San Diego, TBA UNLV at Arizona, TBA

Saturday, Dec. 5

ESPN

BYU vs. San Francisco (Energy Solutions Arena, Salt Lake City, Utah), 4 p.m. MT Air Force at Missouri State, 7 p.m. MT Denver at Colorado State, 7 p.m. MT New Mexico State at New Mexico, 7 p.m. MT The Mtn. Idaho State at Utah, 7 p.m. MT Loyola Marymount at Wyoming, 7 p.m. MT UNLV at Santa Clara, 7 p.m. PT San Diego State at UC Santa Barbara, 7 p.m. PT

Tuesday, Dec. 8

Texas Tech at TCU, 6:30 p.m. CT The Mtn. Prairie View A&M at Air Force, 7 p.m. MT Arizona State at BYU, 8 p.m. MT The Mtn

Wednesday, Dec. 9

Michigan at Utah, 7 p.m. MT CBS C New Mexico at San Diego, 7 p.m. PT CS Fullerton at San Diego State, 7 p.m. PT

Thursday, Dec. 10

Colorado at Colorado State, 7:30 p.m. MT The Mtn

Saturday, Dec. 12

Air Force vs. Washington State (Spokane, Wash.), 1 p.m. PT Oklahoma at Utah, 2 p.m. MT VERSI VERSUS Blue Cross/Blue Shield of Wyoming Shootout (Casper, Wyo.) Wyoming vs. Northern Colorado, 3:30 p.m. MT UNLV vs. Kansas State (Las Vegas, Nev.), 4 p.m. PT New Mexico vs. Texas A&M (Houston, Texas), 5 p.m. CT **FWNSW** TCU at Wichita State, 7 p.m. CT Montana at Colorado State, 7 p.m. MT BYU vs. Fresno State (Los Angeles, Calif.), 7 p.m. PT

Tuesday, Dec. 15

Wyoming at Tennessee, 7 p.m. ET **ESPNU** UNLV at Southern Utah, 7 p.m. MT

Wednesday, Dec. 16

Northern Arizona at New Mexico, 7 p.m. MT

Arizona at San Diego State, 7 p.m. PT

Thursday, Dec. 17

Vegas Classic Wagner at BYU, 7 p.m. MT BYU-TV Weber State at UNLV, 7 p.m. PT

Saturday, Dec. 19

Illinois State at Utah, 4 p.m. MT The Mtn. Northern Arizona at Air Force, 7 p.m. MT Creighton at New Mexico, 7 p.m. MT The Mtn. Eastern Washington at BYU, 7 p.m. MT South Carolina-Upstate at UNLV, 7 p.m. PT BYU-TV

Sunday, Dec. 20

South Dakota at Wyoming, 5:30 p.m. MT Northern Arizona at Colorado State, 6 p.m. MT St. Gregory's at TCU, 7 p.m. CT

San Diego State at Arizona State, TBA

Tuesday, Dec. 22

Diamond Head Classic (Honolulu, Hawaii) UNLV vs. SMU, 5:30 p.m. HT UC Davis at Air Force, 7 p.m. MT Vegas Classic (Las Vegas, Nev.) BYU vs. Nevada, 7:30 p.m. PT San Diego State at Drake, 8 p.m. CT Colorado State at UCLA, TBA

Wednesday, Dec. 23

New Mexico at Oral Roberts, 7 p.m. CT TCU at Houston, 7 p.m. CT Wyoming at Northern Iowa, 7 p.m. CT Utah at Pepperdine, 7 p.m. PT Vegas Classic (Las Vegas, Nev.) BYU vs. TBD, TBA Diamond Head Classic (Honolulu, Hawaii) UNLV vs. TBD, TBA

Friday, Dec. 25Diamond Head Classic (Honolulu, Hawaii) UNLV vs. TBD, TBA

Monday, Dec. 28

Colorado State at Fresno State, 7 p.m. PT Sun Bowl Invitational (FI Paso, Texas) Air Force vs. Niagara, 9 p.m. MT BYU at Arizona, TBA

Tuesday, Dec. 29

Texas Tech at New Mexico, 7 p.m. MT Texas-San Antonio at Utah, 7 p.m. MT UC Riverside at San Diego State, 7 p.m. PT Sun Bowl Invitational (El Paso, Texas) Air Force vs. TBD. TBA

Wednesday, Dec. 30

Northern Colorado at TCU, 7 p.m. CT Akron at Wyoming, 7 p.m. MT

Thursday, Dec. 31

Yale at Colorado State, 1 p.m. MT Pomona-Pitzer at San Diego State, 1 p.m. PT

Friday, Jan. 1

Dayton at New Mexico, 7 p.m. MT

Saturday, Jan. 2

Adams State at Wyoming, 2 p.m. MT Rice at TCU, 7 p.m. CT Utah at LSU, 7 p.m. CT Texas-Pan American at Air Force 7 n m MT Eastern New Mexico at BYU, 7 p.m. MT

Tuesday, Jan. 5

New Mexico at San Diego State, 7:30 p.m. PT The Mtn.

Wednesday, Jan. 6

Colorado State at Wyoming, 6 p.m. MT The Mtn *Air Force at TCU, 8 p.m. CT CBS C *UNLV at BYU, 8 p.m. MT The Mtn

Saturday, Jan. 9

*TCU at Utah, 1:30 p.m. MT The Mtn *UNLV at New Mexico, 2 p.m. MT VERSUS *San Diego State at Wyoming, 4 p.m. MT *Air Force at Colorado State, 7 p.m. MT The Mtn The Mtn BYU at UTEP, 7 p.m. MT

Tuesday, Jan. 12

The Mtn

Wyoming at TCU, 6:30 p.m. CT The Mtn.

Wednesday, Jan. 13 *BYU at Air Force, 6 p.m. MT

*San Diego State at UNLV, 7 p.m. PT *Utah at New Mexico, 8 p.m. MT

Saturday, Jan. 16

*New Mexico at Wyoming, 1:30 p.m. MT *Colorado State at BYU, 4 p.m. MT The Mtn The Mtn *TCU at San Diego State, 7 p.m. PT The Mtn *Utah at UNLV, 7 p.m. PT CBS C

Tuesday, Jan. 19

*San Diego State at Utah, 8 p.m. MT The Mtn

Wednesday, Jan. 20 *Wyoming at BYU, 6 p.m. MT UT-Pan American at TCU, 7 p.m. CT The Mtn New Mexico at Air Force, 7 p.m. MT *UNLV at Colorado State, 8 p.m. MT The Mtn

Saturday, Jan. 23

*Colorado State at New Mexico, 1:30 p.m. MT The Mtn *Air Force at Utah, 4 p.m. MT The Mtn *UNLV at TCU, 5 p.m. CT CBS C *BYU at San Diego State, 7 p.m. PT The Mtn

Tuesday, Jan. 26

*Air Force at UNLV, 7:30 p.m. PT The Mtn Wednesday, Jan. 27

*TCU at Colorado State, 6 p.m. MT The Mtn *Utah at Wyoming, 7 p.m. MT *BYU at New Mexico, 8 p.m. MT The Mtn.

Saturday, Jan. 30

ESPNU

BYU-TV

ESPN2/ESPNU

ESPN2/ESPNU

CBS C

The Mtn./CBS C

*Wyoming at Air Force, 1:30 p.m. MT The Mtn. *San Diego State at Colorado State, 4 p.m. MT The Mtn *New Mexico at TCU, 5 p.m. CT CBS C *Utah at BYU, 7 p.m. MT The Mtn.

Tuesday, Feb. 2

TCU at BYU, 7 p.m. MT The Mtn. *Air Force at San Diego State, 7 p.m. PT CBS C

Wednesday, Feb. 3

*Colorado State at Utah, 6 p.m. MT *UNLV at Wyoming, 8 p.m. MT The Mtn The Mtn.

Saturday, Feb. 6

*BYU at UNLV, 1 p.m. PT VERSUS *TCU at Air Force, 2 p.m. MT CBS C *San Diego State at New Mexico, 4 p.m. MT *Wyoming at Colorado State, 7 p.m. MT The Mtn The Mtn.

The Mtn.

The Mtn.

Tuesday, Feb. 9

Colorado State at Air Force, 8 p.m. MT

Wednesday, Feb. 10 *Utah at TCU, 7 p.m. CT The Mtn. *Wyoming at San Diego State, 7:30 p.m. PT The Mtn. *New Mexico at UNLV, 8 p.m. PT CBS C

Saturday, Feb. 13

*UNLV at San Diego State, 1 p.m. PT *TCU at Wyoming, 1:30 p.m. MT VERSUS The Mtn. *Air Force at BYU, 4 p.m. MT The Mtn *New Mexico at Utah, 7 p.m. MT The Mtn.

Tuesday, Feb. 16

*San Diego State at TCU, 7 p.m. CT The Mtn.

Wednesday, Feb. 17

*BYU at Colorado State, 6 p.m. MT The Mtn. *Wyoming at New Mexico, 7 p.m. MT *UNLV at Utah, 8 p.m. MT The Mtn

Saturday, Feb. 20

*Air Force at New Mexico 1:30 n m MT The Mtn *Colorado State at UNLV, 3 p.m. PT CBS C *BYU at Wyoming, 4 p.m. MT The Mtn *Utah at San Diego State, 6 p.m. PT The Mtn

Tuesday, Feb. 23

*New Mexico at Colorado State, 8 p.m. MT

Wednesday, Feb. 24

*Utah at Air Force, 6:30 p.m. MT The Mtn. San Diego State at BYU, 7 p.m. MT CBS C *TCU at UNLV, 8 p.m. PT The Mtn

Saturday, Feb. 27 *UNLV at Air Force, 1:30 p.m. MT The Mtn. *New Mexico at BYU, 2 p.m. MT VERSUS *Wyoming at Utah, 4 p.m. MT The Mtn *Colorado State at TCU, 7:30 p.m. CT The Mtn.

Tuesday, March 2

*Air Force at Wyoming, 7:30 p.m. MT The Mtn.

Wednesday, March 3

*TCU at New Mexico, 6:30 p.m. MT The Mtn. *Colorado State at San Diego State, 7:30 p.m. PT The Mtn *BYU at Utah, 7 p.m. MT CBS C

Saturday, March 6

The Mtn

The Mtn

CBS C

*Wyoming at UNLV, 1 p.m. PT *Utah at Colorado State, 1:30 p.m. MT VERSUS The Mtn. The Mtn *BYU at TCU, 5 p.m. CT *San Diego State at Air Force, 7 p.m. MT The Mtn.

CONOCO MWC MEN'S BASKETBALL CHAMPIONSHIP Wednesday, March 10

MWC Men's First Round (#8 vs. #9), 2 p.m. PT

Thursday, March 11

MWC Men's Quarterfinal #1, 12 noon PT The Mtn MWC Men's Quarterfinal #2, 2:30 p.m. PT The Mtn./CBS C MWC Men's Quarterfinal #3, 6 p.m. PT The Mtn MWC Men's Quarterfinal #4, 8:30 p.m. PT The Mtn./CBS C

Friday, March 12 MWC Men's Semifinal #1, 6 p.m. PT CBS C

CBS C

Saturday, March 13

MWC Men's Championship Game, 4 p.m. PT VERSUS

* - denotes MWC contest All times local to site and subject to change

MWC Men's Semifinal #2, 8:30 p.m. PT

The Mountain West Conference

This is the Mountain West

From its inception in 1999, the Mountain West Conference has been committed to excellence in intercollegiate athletics, while promoting the academic missions of its member institutions. Fresh off the celebration of its 10th anniversary in 2008-09, the MWC continues to cultivate opportunities for student-athletes to compete at the highest level, while fostering academic achievement and sportsmanship. Over its 10-year history, the MWC has been assertive in its involvement with the NCAA governance structure and has taken a leadership role in the overall administration of intercollegiate athletics.

Progressive in its approach, the MWC has marked several achievements over its first decade of existence, most notably becoming the first to establish a sports television network dedicated solely to an intercollegiate athletic conference (The Mtn.). The Mountain West also was the first to experiment with the coaches challenge in the college football instant replay system, and was the first non-automatic-qualifying BCS conference to participate in and win two BCS bowl games. Additionally, the Mountain West was the first conference to have a member institution with No. 1 overall picks in both the NFL and NBA drafts in the same year (Utah's Alex Smith and Andrew Bogut, respectively in 2005). With San Diego State's Stephen Strasburg claiming the No. 1 pick in the 2009 MLB Draft, the Mountain West is the only conference to have the No. 1 selection in each of the NFL, NBA and MLB drafts since the conference was founded in 1999. The MWC also ranks second in No. 1 draft picks in the NFL, NBA and MLB over the last five years with three overall, one behind the SEC which currently has four.

The Mountain West Conference is noted for its geographic diversity. Some of the most beautiful terrain and landscapes in the nation can be found within Mountain West Conference boundaries, including the majestic Rocky Mountain range, which borders four MWC schools (Air Force, BYU, Colorado State and Utah). The high plains of Wyoming (elevation 7,220 feet – the highest Division I campus in the nation) contrast with the desert city of Las Vegas (the fastest growing metropolitan area in the West) and the Pacific Ocean locale of San Diego State. The southwestern flavor of New Mexico complements the western heritage and culture of Fort Worth, Texas, home of the MWC's most recent member, TGU.

History

The Mountain West Conference was conceived on May 26, 1998, when the presidents of eight institutions — Air Force, BYU, Colorado State, New Mexico, San Diego State, UNLV, Utah and Wyoming — decided to form a new NCAA Division I-A intercollegiate athletic conference. The split from the former 16-team conference re-established continuity and stability among the membership within the new league and signaled the continuation of its tradition-rich, long-standing athletic rivalries. Five of the MWC's eight original members

athletic rivalries. Five of the MWC's eight original members have been conference rivals since the 1960s (BYU, Utah, New Mexico, Wyoming, Colorado State), while San Diego State (1978) and Air Force (1980) were longtime members as well. UNLV and TCU entered the fold in 1996 and the Reb-

els continued as one of the original eight institutions that formed the MWC in 1999. TCU rejoined the group with its first year of competition in the Mountain West in 2005-06, completing the Conference membership as it stands today.

When the MWC officially began operations on July 1, 1999, the new league had in place a seven-year contract with ESPN, giving the broadcaster exclusive national television rights to MWC football and men's basketball, and three-year agreements to send the league's football champion to the Liberty Bowl and a second team to the Las Vegas Bowl. Commissioner Craig Thompson also arranged a third bowl tie-in each of the first three years (1999 Motor City, 2000 Silicon Valley, 2001 New Orleans) before securing a four-year deal with the Emerald Bowl in San Francisco in 2002. An innovator in the postseason bowl structure, the MWC engineered many "firsts," as league teams have participated in five inaugural bowl games (2000 Silicon Valley, 2001 New Orleans, 2002 San Francisco (Emerald), 2005 Poinsettia, 2006 New Mexico), as well as placing the first non-automatic-qualifying BCS team into a BCS bowl game with Utah's appearance in the 2005 Tostitos Fiesta Bowl.

Exposure

With the addition of The Mtn. - The MountainWest Sports Network to DIRECTV on August 27, 2008, the Mountain West Conference enjoyed unprecedented national television exposure in 2008-09 with 48 football, 103 men's basketball and 32 women's basketball contests airing across the country through a combination of telecasts on The Mtn., CBS College Sports Network (formerly CSTV) and VERSUS. In addition to the new satellite carriage agreement, The Mtn. has been available to cable subscribers in the MWC footprint since it first aired in 2006-07.

On Aug. 26, 2004, College Sports Television (CSTV) and the Mountain West Conference announced a visionary partnership that revolutionized the college sports landscape. The landmark agreement was the first NCAA Division I football and men's basketball conference-wide deal for CSTV and provided the network exclusive rights to all Conference events, including cable and satellite television coverage, national over-the-air and satellite radio, video-on-demand and online broadcast rights.

A succession of events since the fall of 2004 has improved the television model, including CSTV's joint venture with Comcast SportsNet to create The Mtn., and CBS Corporation's purchase of CSTV. CBS acquired CSTV in January 2006, and on Feb. 12, 2008, incorporated CSTV's cable, broadcast and online activities into its world-famous brand as the CBS College Sports Network (CBS C). The Mtn. is co-owned by CBS College Sports Network and Comcast SportNet

The relationship with Comcast SportNet also delivered a new national broadcast partner in VERSUS. The MWC was the first exclusive college programming provider for the Comcast-owned entity, with football and both men's and women's basketball games. The CBS C/MWC partnership has guaranteed greater levels of television exposure for all league

sports and has resoundingly met the fundamental goals of more exposure and preferred start times and dates.

In the summer of 2006, the centerpiece of this historic relationship was realized with the launch of The Mtn. – the first sports network dedicated to serving a single collegiate athletic conference. The Mtn. provides sports fans blanket coverage of MWC athletics across





Craig Thompson Commissioner



Javan Hedlund Associate Commissioner Communications



Kim Melcher Assistant Director Communications (Men's Basketball)

multiple sports, including football, men's and women's basketball, and men's and women's Olympic sports. The Mtn. features more than just live games and has added its own original programming. Fans get a comprehensive array of news, features and analysis about their favorite MWC teams and players. More than 17,000 hours of MWC programming have aired on The Mtn. since the network's launch on Sept. 1, 2006, and over 250 MWC events are shown live on annually through a combination of telecasts on The Mtn., CBS College Sports Network and VERSUS. CBS College Sports Network is currently in 30 million homes, and available in over 84 million nationwide. VERSUS is in more than 74 million households across the U.S.

The MWC has remained steadfast in its mission to promote the league's athletic events to national and regional television audiences and will continue to grow its new TV model. Previously, ESPN served as the league's inaugural official television partner, while in-house productions guaranteed coverage for several MWC Olympic sports. Through the league's first 10 years, excluding institutional local packages, more than 1,350 football, volleyball, men's basketball and women's basketball events have aired on television, with 225 football games and over 260 men's basketball contests broadcast nationally.

CSU Media Outlets



NEWSPAPERS

The Coloradoan

1300 Riverside Ave. Fort Collins/CO 80524 Phone: (970) 224-7750 Fax: (970) 224-7899

E-Mail: sportsnews@coloradoan.com

Denver Post 101 W. Colfax Denver/CO 80202 Phone: (303) 954-1294 Fax: (303) 866-9004 E-Mail: sports@denverpost.com

Loveland Reporter Herald

201 East Fifth Loveland/CO 80537 Phone: (970) 669-5050 Fax: (970) 667-1111 E-Mail: news@reporter-herald.com

Boulder Daily Camera

1048 Pearl St. Boulder/CO 80302 Phone: (303) 442-1202 Fax: (303) 473-1517 E-Mail:sports@dailycamera.com

Colorado Springs Gazette

30 S. Prospect St. Colorado Springs/CO 80903 Phone: (719) 636-0250 Fax: (719) 636-0163 E-Mail: sports@gazette.com

Greeley Tribune

P.O. Box 1690 Greeley/CO 80632 Phone: (970) 352-0211 Fax: (970) 356-5780 E-Mail: gtsports@greeleytrib.com

Longmont Times Call

P.O. Box 299 Longmont/CO 80502 Phone: (303) 776-2244 x313 Fax: (303) 678-8615 E-Mail: sports@times-call.com

Pueblo Chieftain

825 West Sixth Pueblo/CO 81003 Phone: (719) 544-3520 Fax: (719) 544-5897 E-Mail: jhildner@chieftain.com

Rocky Mountain Collegian

CSU/Lory Student Center Fort Collins/CO 80523 Phone: (970) 491-3656 Fax: (970) 491-1690 E-Mail: sports@collegian.com

TELEVISION

MountainWest Sports Network - The Mtn.

(DirecTV Ch. 616/Comcast 411) 4100 E. Dry Creek Road Centennial/CO 80122 Phone: (303) 267-6900

Fox Sports Net

2300 15th Street/Suite 300 Denver/CO 80202 Phone: (720) 898-2755 Fax: (720) 898-2775

KCNC-TV (CBS-Channel 4)

1044 Lincoln St. Denver/CO 80203 Phone: (303) 830-6321 Fax: (303) 894-6040

KDVR-TV (Fox-Channel 31)

100 East Speer Blvd. Denver/CO 80203 Phone: (303) 566-7717 Fax: (303) 566-2908

KMGH-TV (ABC-Channel 7)

123 Speer Blvd. Denver/CO 80203 Phone: (303) 832-0169/0119

KUSA-TV (NBC-Channel 9)

500 Speer Blvd. Denver/CO 80203 Phone: (303) 871-1490 Fax: (303) 698-4700

KWGN-TV (CW-Channel 2)

6160 S. Wabash Way Greenwood Village/CO 80111 Phone: (303) 740-2814 Fax: (303) 796-3772

Northern Colorado 5 (CBS-Ch. 5)

334 E. Mountain Avenue Fort Collins/CO 80524 Phone: (970) 472-5555

KWGN-TV (CBS-Ch. 5)

2923 E. Lincoln Way Cheyenne/WY 82001 Phone: (307) 634-7755 Fax: (307) 638-0182

CSU/Lory Student Center Fort Collins/CO 80523 Phone: (970) 491-0536 Fax: (970) 491-1690

WIRE SERVICE Associated Press

1444 Wazee Street Suite 130 Denver/CO 80202 Phone: (303) 825-0123 Fax: (303) 892-5927

RADIO

KLZ (560 AM)

2150 W 29th Ave./Suite 300 Denver/CO 80211 Phone: (303) 433-5500

KCOL (600 AM)

4270 Byrd Drive Loveland/CO 80538 Phone: (970) 461-2560

KUAD/K-99 (99.1 FM)

600 Main Street Windsor/CO 80550 Phone: (970) 493-1170 Fax: (970) 686-7491

KKFN/The Fan (104.3 FM)

7800 E. Orchard Road/Suite 400 Greenwood Village/CO 80111 Phone: (303) 321-0950 Fax: (303) 320-0708

KOA (850 AM)

4695 South Monaco Street Denver/CO 80237 Phone: (303) 713-8685 Fax: (303) 713-8509

KCSU (90.5 FM)

CSU/Lory Student Center/Box 13 Fort Collins/CO 80521 Phone: (970) 491-7611 Fax: (970) 491-7612

KJMP/ESPN Radio (870 AM)

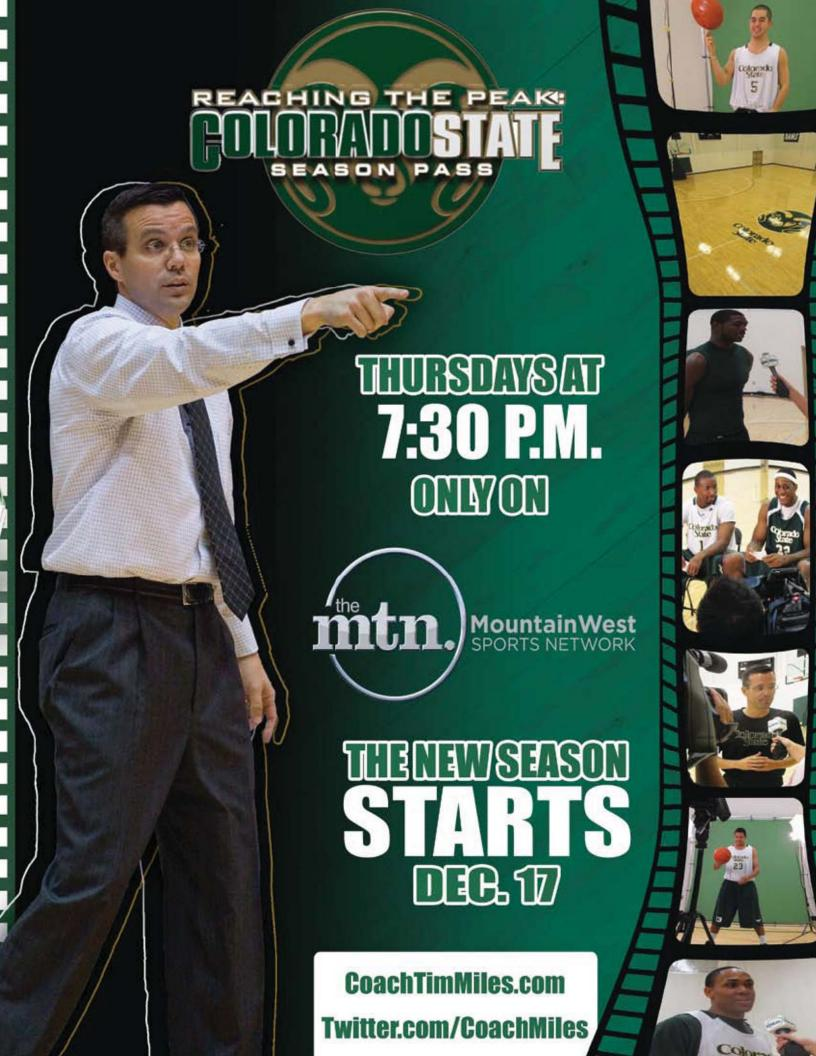
Pierce/CO Phone: (970) 978-7451

KEPN/ESPN Radio (1600 AM)

7800 E. Orchard Rd./Suite 400 Greenwood Village/CO 80111 Phone: (303) 321-095

KCCK/Mile High Sports Radio (1510 AM)

1423 Larimer Street/Suite 020 Denver/CO 80202 Phone: (303) 297-1510





DATE	OPPONENT	TIME (MT)
NOV. 3	REGIS (EXH.)	7 P.M.
NOV. 7	WESTERN STATE (EXH.)	5 P.M.

BASKETBALL TRAVELERS TIP-OFF (EUGENE, ORE.)

AT INDIANA STATE!

NOV. 20

FEB. 9

FEB. 17

FEB. 20

FEB. 23

FEB. 27

NOV. 13	VS. UC DAVIS	TBA
NOV 14	VS. WINSTON-SALEM STATE	TBA
NOV. 15	AT OREGON	TBA

5 P.M.

8 P.M.

6 P.M.

4 P.M.

8 P.M.

6:30 P.M.

8:30 P.M.

1:30 P.M.

NOV. 24	MAYVILLE STATE	7 P.M.
NOV. 29	SAN FRANCISCO	2 P.M.
DEC. 1	AT NORTHERN COLORADO	7 P.M.
DEC. 5	DENVER	7 P.M.
DEC. 10	COLORADO man	7:30 P.M.
DEC. 12	MONTANA	7 P.M.
DEC. 20	NORTHERN ARIZONA	6 P.M.
DEC. 22	AT UCLA	8:30 P.M.
DEC. 28	AT FRESNO STATE	8 P.M.
DEC. 31	YALE	1 P.M.
JAN. 6	AT WYOMING* mtn	6 P.M.
JAN. 9	AIR FORCE*mtn	7 P.M.
JAN. 16	AT BYU*intn	4 P.M.
JAN. 20	UNLV*mtn	8 P.M.
JAN. 23	AT NEW MEXICO*mto	1:30 P.M.
JAN. 27	TCU*ntn	6 P.M.
JAN. 30	SAN DIEGO STATE* mtm	4 P.M.
FEB. 3	AT UTAH*itm	6 P.M.
FEB. 6	WYOMING*ittn	7 P.M.

MARCH 3 AT SAN DIEGO STATE* into

AT TCU*mtn

AT AIR FORCE* mtm

AT UNLV*

BYU*mtn

CONOCO MWC CHAMPIONSHIPS (LAS VEGAS, NEV.)				
MARCH 10	FIRST ROUND (atn)	TBA		
MARCH 11	QUARTERFINAL ROUND (1945)	TBA		
MARCH 12	SEMIFINAL ROUND	TBA		
MARCH 13	CHAMPIONSHIP (M)	TRA		

ALL GAMES AND TIMES SUBJECT TO CHANGE

! INDICATES MWC/MVC CHALLENGE

* INDICATES MWC OPPONENT



