

Colorado State University


2013 Roster

MEN

Name	Class (Exp)	Hometown (Last School)
Jefferson Abbey	RS FR (HS)	Fort Collins, Colo. (Fort Collins)
Alex Balsiger	SR (2L)	Parker, Colo. (Chaparral)
Nick Costello	FR (HS)	Franklinville, N.J. (Delsea Regional High Schoo)
Grant Fischer	FR (HS)	Fort Collins, Colo. (Poudre High School)
Chris Ganem	JR (TR)	Castle Rock, Colo. (Northern Arizona)
Andrew Goodman	JR (2L)	Colorado Springs, Colo. (Palmer)
Adam Hartman	RS FR (HS)	Thornton, Colo. (Horizon)
Ricardo Kaempfen	RS FR (HS)	Boulder, Colo. (Fair View High School)
Nick Korhumel	FR (HS)	Libertyville, Ill. (Libertyville High School)
Ben Larson	SR (3L)	Fort Collins, Colo. (Rocky Mountain)
Joe Marchand	JR (1L)	Louisville, Colo. (Monarch)
Christian Meyer	SR (3L)	Albuquerque, N.M. (Sandia)
Jerrell Mock	FR (HS)	Logan, Utah (Logan High School)
Jacob Morgan	S0 (1L)	Topeka, Kan. (Washburn Rural)
Alex Muntefering	SR (2L)	Parkston, S.D. (Oklahoma)
Gus Waneka	RS FR (HS)	Loveland, Colo. (Thompson Valley High School)
Justin Weinmeister	FR (HS)	Windsor, Colo. (Windsor High School)
Brandon Williams	RS FR (HS)	Denver, Colo. (Beaver Creek High School)

WOMEN

I STATE OF THE PARTY OF THE PAR							
Name	Class (Exp)	Hometown (Last School)					
Emily Briggs	S0 (VR)	Longmont, Colo. (Niwot)					
Jo Bush	RS FR (HS)	Telluride, Colo. (Telluride)					
Lydia Fahrenkrug	RS FR (HS)	Neenah, Wisc. (Neenah)					
Kaitlin Hanenburg	SR (3L)	Colorado Springs, Colo. (Classical Academy)					
Whitney Henderson	SR (3L)	Hamilton, Mont. (Corvallis)					
Alex Hess	RS FR (HS)	Sioux Falls, S.D. (Roosevelt)					
Sanne Holland	FR (HS)	Cheney, Wash. (Cheney High School)					
Elle Killingsworth	JR (1L)	Lakewood, Colo. (Green Mountain)					
Pauline Mandel	RS FR (HS)	Temecula, Calif. (Great Oak)					
Chloe Phillips	SR (TR)	Flagstaff, Ariz. (Mississippi State)					
Marina Roberts	S0 (1L)	Kingston, Wash. (Kingston High School)					
Karlee Schwartzkopf	FR (HS) High	lands Ranch, Colo. (Mountain Vista High School)					
McKenna Spillar	FR (HS)	Littleton, Colo. (Dakota Ridge High School)					
Jessica Spray	FR (HS)	Bellevue, Wash. (Newport-Bellvue High School)					
Ali Will	SO (1L)	Castle Rock, Colo. (Rock Canyon)					
Laura Yarrow	SO (TR)	Colorado Springs, Colo. (Tampa)					



ON THE COVER

Kaitlin Hanenburg and Alex Muntefering

TABLE OF CONTENTS

Quick Facts	1
Colorado State University	2-3
Fort Collins, Colo	4
Colorado	5
The Mile High city, Denver, Colo	6
The Mountain West	7
Anderson Academic & Training Center	8
Indoor Practice Facility	
Distinguished Alumni	10
CSU Home Venues	
Head Coach Art Siemers	12-13
Assistant Coaches	14-15
2013 Season Preview	16
Student-Athlete Profiles	17-33
2012 Season Review	34
CSU All-Americans	35
All-time NCAA Championship results	36-37
All-time MW Championship results	38-39
2013 Schedule	40

The 2013 Colorado State cross country media guide was published by the Colorado State Department of Athletics. The guide is a product of the Colorado State media relations office. Prepress formatting, desktop layout, design, writing and research by director of media relations Danielle Marshall, with assistance media relations assistant/cross country Itelie Marshail, with assistance ineural relations assistance ross country SID Hailey Misheff. Additional writing by assistant coach Cathleen Campbell. Photo credits to Dan Breeding of Dan Breeding Photogra-phy, NCAA photographer Brett Wilhelm, Dan Byers and Tom Waido of Waido Productions.

QUICK FACTS

General Information

Location	Fort Colline Colo
Founded	1870
Enrollment	26,769
Nickname	Rams
Colors	Green and Gold
Elevation	5,004 feet
Facilities	Pingree Park
	Collindale Golf Course
	Hughes Stadium
Conference	Mountain West
President	Dr. Anthony A. Frank
Director of Athletics	Jack Graham
Assoc. A.D./SWA	Christine Susemihl
Faculty Representative	Jim Francis
Athletic Department Phone	970/491-3350
Ticket Office	1-800/491-RAMS

Cross Country Information

Head Coach	. Art Siemers (Illinois State, '95)
Year at CSU	Second Year
Assistant Coach	Scott Dahlberg
Year at CSU	Second Year
Volunteer Assistant Co	oachRyan Friese
Year at CSU	First Year
Cross Country Office F	Phone 970/491-5434

Media Information

Cross Country Cont	actDanielle Marshall
Office Phone	970/491-6494
Cell Phone	970/980-7353
E-Mail	Danielle.Marshall@colostate.edu
FAX 970/491-1348	
Website	www.CSURams.com
Mailing Address	311 McGraw Athletic Center
	Fort Collins, CO 80523

UNIVERSITY AT A GLANCE

as one of the nation's leading research universities, Colorado State provides an excellent and accessible education, conducts research that transforms our world, and leads outreach programs that support economic vitality and improve the quality of life for people worldwide.

As Colorado's land-grant university, Colorado State was founded in 1870 to fulfill the vision of President Abraham Lincoln and others—to create access and opportunity for people in Colorado and around the world who can benefit from hands-on, engaged learning.

With more than 150 programs of study and 78 undergraduate degree programs in eight colleges—and a faculty-to-student ratio of 16.5:1—students have access to a wealth of educational possibilities. Colorado State leads the world in disciplines such as human and animal health, clean energy and the environment, global and sustainable business, engineering, and climate research. Along with outstanding programs in the liberal and performing arts, humanities and social sciences, Colorado State offers some of the top professional programs in the country in construction management, occupational therapy, psychology, communications and agriculture—and is home to the top-ranked public business school in the state.

Challenging academic programs and world-changing research are hallmarks of Colorado State, and it is our special commitment to service, outreach, and transforming our world through innovation that sets this university apart. Even more important, CSU's character is reflected in the quality of our students and graduates, who embody the university's mission of service and go on to make a significant impact on our world when they graduate.

We invite you to learn more about Colorado State, a university with vision, character and a commitment to excellence.














olorado State University takes very seriously its role in Colorado State, howeveducating student-athletes. Excellence is expected on er, is not resting on its the field and in the classroom.

The most recent NCAA academic statistics reveal that Colorado State leads the Mountain West Conference in graduation Academic Center, which rate for student-athletes at 66 percent – well ahead of the conference's overall student-athlete graduation rate of 57 percent. In football, Colorado State is second in the MW, graduating 68 percent of its student-athletes - again, well ahead of the conference average of 49 percent. Additionally, CSU student-athletes graduate at a higher percentage than the general student body.



reputation for graduating its student-athletes. The state-of-the-art Anderson has greatly enhanced the academic facilities available for student-athletes, opened in August 2009.

While the athletic department takes its role in the educational process very



seriously, Colorado State's mission to provide a world-class education is at the core of academic success. U.S. News and World Report ranked Colorado State in its top tier in its annual "America's Best Colleges" report. The university offers 72 majors and 27 minors, and many of its programs are ranked among the best in the country.

Colorado State continues to push forward in its mission to provide the best possible education. Construction recently was completed on the state-of-the-art University Center for the Arts and Computer Science buildings and the Rockwell Hall expansion at the College of Business.





ne of Colorado's most vibrant cities, Fort Collins is the best place in the country to live, work and play. Tucked against the foothills of the Rocky Mountains, the city is within an hour's

Fort Collins Facts

- No. 1 place to live in the U.S. (Money magazine, August 2006).
- No. 1 Best Place to Live and Work for Young Professionals (pop. 100,000-200,000), Next Generation Consulting, March 2009.
- No. 2 in Forbes magazine's best United States cities for business and careers (March 2009);
 Denver ranked 14th and Boulder was 20th among five Colorado locations in the publication's top 40.
- One of the Top 20 Places to Thrive (Best Boomer Towns, February 2009).
- Ranked fifth-most educated city in America (Forbes magazine, November 2008).
- One of the Best Places to Raise Your Kids (*BusinessWeek*, November 2008).
- Gold level Bicycle Friendly Community (League of American Bicyclists, 2013).



drive of Denver, the nation's 25th-largest metro area.

Fort Collins' 145,000 residents bask in 300 days of sunshine per year — more than San Diego and Florida — and the city boasts a lively arts and cultural scene, and is a haven for outdoor enthu-



83 Parks and Natural Areas

siasts with over 300 miles of bike paths and trails, and easy access to the scenic Poudre River and majestic Rocky Mountain National Park.







pursuits. Hiking, mountain biking, kayaking, river rafting and rock climbing are just a few popular outdoor pursuits for students and residents. The city maintains more than 600 acres of parks, 30,000 acres of natural areas, 29 miles of offstreet trails for hiking and biking, and four golf courses. Old Town,

the heart of Fort Collins, offers a one-of-a-kind shopping experience and more than 80 restaurants, in addition to a vibrant night life and multiple cultural arts





Horsetooth Reservoir, located just a few miles west of CSU's main campus, offers great outdoors opportunities including camping, boating, fishing, swimming, hiking, climbing and more.





than an hour's drive from Fort Collins. Three of its teams have competed for their respective world championships in the past 15 years, and Colorado fans are among the most passionate in the nation. Denver has all the features of any big city, including great shopping and nightlife on the 16th Street Mall (Denver Pavilions, right), a one-of-a-kind concert venue in Red Rocks Amphitheatre (below, right), an adrenaline-inducing amusement park in Elitch Gardens (below, left), and the world's 10th-busiest airport, Denver International.

Nicknamed the Mile High City because it is one mile above sea level, downtown Denver is home to the Colorado state capitol building, the 13th step of which is exactly one mile in elevation.











Craig Thompson Commissioner







Dan Johnson Assistant Director Communications

THIS IS THE MOUNTAIN WEST

From its inception in 1999, the Mountain West has been committed to excellence in intercollegiate athletics, while promoting the academic missions of its member institutions. Progressive in its approach, the MW continues to cultivate opportunities for student-athletes to compete at the highest level, while fostering academic achievement and sportsmanship. Now in its 15th year, the MW has been assertive in its involvement with the NCAA governance structure and has taken a leadership role in the overall administration of intercollegiate athletics.

The Mountain West has marked several achievements over its first 14 years of existence, most notably becoming the first to establish a sports television network dedicated solely to an intercollegiate athletic conference (The Mtn.). The Mountain West also was the first to experiment with the coaches' challenge in the college football instant replay system, and was the first non-automatic-qualifying BCS conference to participate in four BCS bowl games, winning three. Additionally, the Mountain West was the first conference to have a member institution with No. 1 overall picks in both the NFL and NBA drafts in the same year (Utah's Alex Smith and Andrew Bogut, respectively in 2005). With San Diego State's Stephen Strasburg claiming the No. 1 pick in the 2009 MLB Draft, the Mountain West is one of two conferences to have the No. 1 selection in each of the NFL, NBA

and MLB drafts since the MW was founded in 1999. In 2011-12, the Mountain West was among the first conferences to implement a league-wide state-of-the-art basketball instant replay system.

The Mountain West is noted for its geographic diversity. Some of the most beautiful terrain and landscapes in the nation can be found within Mountain West boundaries, including the majestic Rocky Mountain range, which borders five MW institutions (Air Force, Boise State, Colorado State, New Mexico and Utah State). The high plains of Wyoming (elevation 7,220 feet - the highest Division I campus in the nation) contrast with the desert cities of Las Vegas and Reno, home to UNLV and Nevada, respectively, while Fresno State, San Diego State and San Jose State add a West coast influence with their locations in Central, Southern and Northern California. The inclusion of the Hawai'i football

The Mountain West was conceived on May 26, 1998, when the presidents of eight institutions - Air Force, BYU, Colorado State, New Mexico, San Diego State, UNLV, Utah and Wyoming — decided to form a new NCAA Division I-A intercollegiate athletic conference. The split from a former 16-team conference re-established continuity and stability among the membership within the new league and signaled the continuation of its tradition-rich, long-standing athletic rivalries. Three of the MW's eight original members have been conference rivals since the 1960s (New Mexico, Wyoming and Colorado State), while San Diego State (1978) and Air Force (1980) were longtime members as well. UNLV and TCU entered the fold in 1996 and the Rebels continued as one of the original eight institutions that formed the MW in 1999. TCU re-joined the group with its first year of competition in the Mountain West in 2005-06. With conference realignment sweeping the nation in recent years, the MW has been proactive in addressing membership changes. Boise State University joined the Mountain West in 2011-12, followed by Fresno State and the University of Nevada on July 1, 2012. Also on July 1, 2012, the University of Hawai'i became a football-only member of the Conference. On July 1, 2013, the Mountain West further expanded when San Jose State University and Utah State University joined the Conference, bringing to 11 the number of full-time member institutions and 12 football-playing members.

When the Mountain West officially began operations on July 1, 1999. the new league had in place a seven-year contract with ESPN, giving the broadcaster exclusive national television rights to MW football and men's basketball, and three-year agreements to send the league's football champion to the Liberty Bowl and a second team to the Las Vegas Bowl. Commissioner Craig Thompson also arranged a third bowl tie-in each of the first three seasons (1999 Motor City, 2000 Silicon Valley, 2001 New Orleans) before securing a four-year deal with the Emerald Bowl in San Francisco in 2002. Entering the 2013 season, the MW has six contracted bowl affiliations - the Las Vegas Bowl, San Diego Country Credit Union Poinsettia Bowl, Bell Helicopter Armed Forces Bowl, Sheraton Hawai'i Bowl, Famous Potato Idaho Bowl and Gildan New Mexico Bowl.

An innovator in the postseason bowl structure, the MW engineered many "firsts," as league teams have participated in five inaugural bowl games (2000 Silicon Valley, 2001 New Orleans, 2002 San Francisco (Emerald), 2005 Poinsettia, 2006 New Mexico), as well as placing the





are students first, and a quality learning environment is essential to achieving the high standards expected of them. That's why, in 2009, the Anderson Academic Training Center was completed, offering Rams student-athletes a first-class academic facility.

Features:

- Includes a computer lab with 30 workstations, more workspace and offices for CSU's academic staff.
- Features five private tutorial rooms and large study areas.

The training portion includes a state-of-the-art weight room and strength and conditioning center, in addition to a nutrition center.


Training Room

Additionally, during the summer of 2013, the training room went through a major transformation, nearly doubling in size, helping make it one of the finest in the country. It features a multitude of taping and treatment tables, rehabilitation equipment and more.









Features:

- · Contains a 70-yard synthetic-turf football field, including one end zone.
- Can accommodate all 16 varsity sports, and includes a four-lane, 70 meter track, large gymnasium and more.



Business

Thomas Bradbury, past director, National Western Stock Show Jeff Christmann, operations manager, GE Johnson Construction Donald DeGryse, vice president, Lockheed Martin Lindsay Gill, product development manager, Spyder Active Sports Edward Henney, past senior vice president, Safeway Stores Kenneth Monfort, past board of directors member, ConAgra James Smith, president & CEO, Smith Investments Inc.

Entertainment/Communications

John Amos, actor, The West Wing
Baxter Black, American cowboy poet & humorist
Yosef Komunyakaa, Pulitzer Prize winner, Neon Vernacular
Gregory Osberg, executive vice president, Newsweek Magazine
Vicki Porter, two-time Pulitzer Prize winner, community reporting
Hugh Ragin, jazz trumpet player
Jim Sheeler, Pulitzer Prize winner, Rocky Mountain News

Government/Military

Wayne Allard, D.V.M., United States Congressman John Ensign, D.V.M., United States Senator Peter Lemon, recipient of Congressional Medal of Honor Ed Rhoades, former commander, U.S.S. Halyburton Bill Ritter, former Colorado Governor Roy Romer, former Colorado Governor Terry Slatic, Iraq veteran, U.S. Marine Corps

Robert A. Taylor, D.V.M., TV personality, Emergency Vets

Science

Kent Rominger, deputy director, Flight Crew Operations, NASA James van Hoften, former NASA astronaut, Lt. Col. USAF

Sports

David Anderson, Six-year NFL pro

Al "Bubba" Baker, NFL Defensive Rookie of the Year, three-time Pro Bowler

Less Browne, Canadian Football League Hall of Famer Jack Christiansen, Pro Football Hall of Famer Janay DeLoach, 2012 Olympian, bronze medalist in long jump Clark Haggans, Arizona Cardinals

Becky Hammon, Olympian and current WNBA basketball player Caleb Hannie, NFL Quarterback, Denver Broncos

John Howell, Super Bowl Champion, Tampa Bay Buccaneers Colton Iverson. NBA player

Raymond Jackson, player development, Pittsburgh Steelers Greg Jamison, president & CEO, San Jose Sharks Floyd Kerr, director of athletics, Morgan State University Mark Knudson, former Major League Baseball pitcher Martin Laird, PGA Tour

Casey Malone, 2004 Olympian, sixth place in discus Felix "Tippy" Martinez, former Kansas City Royals player Thurman "Fum" McGraw, Pro Football Hall of Famer Keli McGregor, former president, Colorado Rockies Mike Montgomery, basketball coach (currently head coach, Cal) Greg Myers, College Football Hall of Famer

Milt Palacio, NBA player Jason Smith, NBA player

Erik Phillips, athletic trainer, Phoenix Suns


Joey Porter, Retired NFL player

Amy Van Dyken, six-time Olympic gold medalist Bradlee Van Pelt, winningest QB in CSU history















HOMES OF THE RAMS

olorado State University student-athletes in all sports enjoy some of the finest facilities in the country, including (counter clockwise from left) Moby Arena, men's and women's basketball and volleyball; University Tennis Courts, tennis; Moby Pool, swimming & diving Ram Field, softball; Fort Collins Soccer Complex, soccer; Harmony Club, men's and women's golf; Sonny Lubick Field at Hughes Stadium, football; and Jack Christiansen Track, outdoor track & field.















ART SIEMERS

Head Coach | Second Year Contact information: A.Siemers@colostate.edu | 970/491-5434

Art Siemers, a 13-year coaching veteran,

heads into his second year as the Head Coach of the cross country program and will also guide the distance runners on the track squad.

Siemers (pronounced SEE-mers) joins the Rams after 11 years at Colorado School of Mines. He began coaching cross country in 2002 and later took over the track & field program in 2005.

In his first year with the cross country team, Siemers coached the women's and men's teams to 2nd and 3rd place finishes at the Mountain West Championship and 5th and 9th place NCAA Mountain Regional Championship finishes. He coached five Mountain West All-Conference athletes and one NCAA Mountain Regional All-Conference performer in cross country. In track and field, he coached seven distance and middle-distance athletes to the first round of the NCAA Outdoor Track & Field Championships and five individuals and two relays to Mountain West All-Conference status.

With the Orediggers, Siemers coached 21 All-Americans in cross country and led his teams to nine NCAA Division II championship berths, placing in the top five on four different occasions, including a third-place finish with the men's team in 2009.

After taking over the reins of the track & field program, Siemers added 82 All-Americans and five national champions to his list of athletes coached. He led his men's and women's teams to 15 top-25 NCAA team finishes in the indoor and outdoor seasons. In 2009 he was voted the Rocky Mountain Athletic Conference Indoor Men's and Women's Coach of the Year. In 2009-10 and 2011-12 the men's program finished fourth in the final rankings for the United States Track & Field Cross Country Coaches Association's Program of the Year.

Before he began coaching at the collegiate level, Siemers was the head cross country coach at Jefferson Academy High School in



Broomfield, Colo., from 2000-01. In just two years, he initiated the cross country program, recruited the inaugural team and led it to the 2001 Colorado 3A State Championship Meet

While in college at Illinois State, Siemers ran both track and cross country. A four-year letterwinner in both sports, he was the Missouri Valley Conference 1500-meter and mile champion. He was named cross country all-conference and all-region, as well as first-team academic all-conference in 1993 and 1994. As a post-collegiate, he placed 8th in the 1999 USATF Indoor National Championships in the mile run and was a 2004 Olympic Trials `A' qualifier in the marathon.

Siemers graduated with a bachelor's degree in both elementary education and history from Illinois State University in 1995. He later achieved his master's degree in education from the University of Colorado in 1999

A native of Bensenville, III., Siemers attended Fenton High School. He is the oldest of seven children. He and his wife Erica live in Fort Collins.









SCOTT DAHLBERG

Assistant Coach | Second Year Contact information: scott.dahlberg@colostate.edu | 970/491-5434

Scott Dahlberg begins his second year with

Colorado State University the track and cross country program this fall after four seasons coaching at Western State college. He assists Head Cross Country Coach Art Siemers in cross country and track and field. Scott will also spearhead recruiting efforts in the middle distance and distance events. While he was an assistant coach at Western State College he helped coach a National Championship cross country team, four Runner-up National Championship cross country teams, four individual National Champions, 76 All-American titles, and an Olympic Trials qualifier. Both men's and women's teams earned "Academic Team of the Year" honors.

Scott is a 2008 graduate of Western State College where he earned five All-America titles between

cross country and track and field after originally attending Western State to play basketball. The twotime cross country All-American led the Mountaineers to a national runner-up finish in 2007. In his track and field career, Dahlberg placed seventh in the mile and third in the distance medley relay at the 2008 indoor national championships. He finished fourth in the outdoor championships later in the season in the 3,000-meter steeplechase. He continues to train with the Boulder Running Company.

Dahlberg graduated from Western State with honors in mathematics, secondary education, and exercise sports science. He received his master's degree in Health, Physical Education, and Recreation from Emporia State University.

He grew up in Peyton, Colorado and graduated from Peyton High School.





RYAN FRIESE Volunteer Assistant Coach | First Year

Ryan Friese begins his first season

as a volunteer assistant coach at Colorado State University for the cross country and track teams.

Friese was a standout on the Colorado State track & fi eld team from 2007-2011 where he competed in the 400 meters, 800 meters, 4x400 relay, long jump and triple jump for the Rams.

Friese was a Mountain West champion in the 800 in both the indoor and outdoor seasons in 2009. His indoor top time of 1 minute, 50.79 seconds is the second-best time ever clocked at Colorado State. He also ranks in the top fi ve in the 800 in the outdoor record books. He is a seven-time all-conference recipient for his efforts in the 800 and the 4x400 relay.

A recent graduate from Colorado State, Friese received his degrees in computer engineering and computer science. He is currently a National Science Foundation graduate research fellow, pursuing his doctorate in electrical engineering at CSU.

A native of Colorado Springs, Colo., Friese attended Rampart High School where he earned all-state honors in the 400 meters and the triple jump. He was also awarded All-America honors in the 4x400 relay.

2013 Preview: Cross Country Looking to Continue their Stride

The 2013 cross country team is looking to come back strong from its 2012 season with the return of the coaching staff and its 2013 seniors. Returning seniors include Kaitlin Hanenburg, Whitney Henderson, Alex Balsiger, Ben Larson, Christian Meyer and Alex Muntefering.

Hanenburg, Henderson and new comer Chloe Phillips look to complete their final year at Colorado State with strong finish with the team. In Hanenburg and Henderson are cross country veterans who aspire to help lead their team into victory this sea-Henderson son. placed eighth at the 2012 Mountain West Cross Cham-Country

pionships. Phillips is coming to the team with strong finishes in Berry/ University of the South Invite (2012), Mississippi State Invite and Sewanee Invite (2009).

The men's side of the team has plenty of returning talent as well, including Balsiger, Larson, Meyer and Muntefering, Muntefering placed fifth at 2012

Mountain West championships in the 2012 season, which aided the Rams during their season.

The cross country team will begin their season at home with the Colorado State Invite on Sept. 6. Then on Sept. 28 the team travels to St. Paul, Minn., to compete in the Roy Griak

> Invitational. Davs later. top runners compete Notre Dame Invitational on Oct. 4 in South Bend. Ind.. while remaining runners will compete the Rockv Mountain Shootout Boulder. Colo., on Oct. 4.



The Rams will partici-

pate at Pre-Nationals in Terra Haute, Ind., on Oct. 19. On Nov.1, the Mountain West championships are held in Colorado Springs, Colo. Once completed, the team will travel to Ogden, Utah, to compete NCAA Mountain Regional on Nov. 15. The Rams wrap up their season with the NCAA Championship on Nov. 23 in Terra Haute, Ind.





ANDREW GOODMAN Junior | Colorado Springs, Colo. | Palmer HS

Cross Country

- 43rd place NCAA Mountain Regional Cross Country Championships – 2012
- 22nd place MW Cross Country Championships – 2012
- Fourth place Colorado State Open 2012
- 33rd place Rust Buster Open 2011
- 18th place Wyoming Invitational 2011
- 35th place MW Cross Country Championships 2011

Track & Field

- NCAA National Qualifier 3,000 Meter Steeplechase 2013
- Second place MW Outdoor Championships 3,000 Meter Steeplechase 2013
- MW All-Conference Outdoor Track & Field Team 3,000 Meter Steeplechase 2013
- First place MW Indoor Championships Distance Medley Relay 2013
- MW All-Conference Indoor Track & Field Team Distance Medley Relay 2013
- Fifth place MW Indoor Championships Mile Run 2013
- Sixth place MW Outdoor Championships 1500 Meter Run 2012
- Seventh place MW Outdoor Championships – 3,000 Meter Steeplechase – 2012
- Second place MW Indoor Championships – Distance Medlev Relav – 2012
- MW All-Conference Indoor Track & Field Team – Distance Medley Relay – 2012

- USTFCCCA Track & Field All-Academic Team – 2013
- MW Track & Field Scholar Athlete – 2012, 2013
- MW Cross Country Scholar Athlete – 2011, 2012
- Track & Field Academic All-Mountain West – 2012, 2013
- Cross Country Academic All-Mountain West – 2011, 2012







BEN LARSON Senior | Fort Collins, Colo. | Rocky Mountain HS

Cross Country

- 15th place MW Cross Country Championships – 2012
- Sixth place Colorado State Open 2012
- 24th place Rust Buster Open 2011
- Ninth place Wyoming Invitational 2011
- 26th place MW Cross Country Championships 2011

Track & Field

- Eighth place MW Outdoor Championships 10,000 Meter Run – 2013
- Seventh place MW Indoor Championships 5000 Meter Run – 2013

- Track & Field Academic All-Mountain West – 2013
- Cross Country Academic All-Mountain West 2011, 2012







CHRISTIAN MEYER Senior | Albuquerque, N.M. | Sandia HS

Cross Country

- 14th place MW Cross Country Championships – 2012
- Fifth place Colorado State Open 2012
- 10th place Rust Buster Open 2011
- Fifth place Wyoming Invitational 2011
- Sixth place MW Cross Country Championships 2011
- 44th place NCAA Mountain Regional Cross Country Championships 2011
- 14th place Metro State Invitational 2010
- 37th place MW Cross Country Championships 2010

Track & Field

- Fifth place MW Outdoor Championships 3,000 Meter Steeplechase 2013
- Sixth place MW Outdoor Championships 3,000 Meter Steeplechase 2012
- Third place MW Indoor Championships – Distance Medley Relay – 2011
- MW All-Conference Indoor Track & Field Team – Distance Medley Relay – 2011

- MW Track & Field Scholar Athlete – 2011, 2012, 2013
- MW Cross Country Scholar Athlete – 2010, 2011, 2012
- Track & Field Academic All-Mountain West – 2011, 2012, 2013
- Cross Country Academic All-Mountain West – 2010, 2011, 2012







JACOB MORGAN Sophomore | Topeka, Kan. | Washburn Rural HS

Cross Country

 19th place – MW Cross Country Championships – 2012

Track & Field

 Seventh place – MW Outdoor Championships – 10,000 Meter Run – 2013

- MW Track & Field Scholar Athlete 2013
- MW Cross Country Scholar Athlete 2012
- Track & Field Academic All-Mountain West 2013
- Cross Country Academic All-Mountain West 2012







ALEX MUNTEFERING Senior | Parkston, S.D. | Oklahoma

Cross Country

- Fifth place MW Cross Country Championships 2012
- MW All-Conference Cross Country Team 2012
- 26th place Greater Louisville Cross Country Classic –
 2012
- Third place Colorado State Open 2012
- 41st place Rust Buster Open 2011
- Tenth place Wyoming Invitational 2011
- 34th place MW Cross Country Championships 2011
- 48th place Big 12 Cross Country Championships 2010

Track & Field

- First place MW Indoor Championships Distance Medley Relay 2013
- MW All-Conference Indoor Track & Field Team Distance Medley Relay 2013
- Sixth place MW Indoor Championships Mile Run 2013
- Eighth place MW Indoor Championships 3000 Meter Run 2013
- Sixth place MW Outdoor Championships 800 Meter Run 2012
- Second place MW Indoor Championships Distance Medley Relay 2012
- MW All-Conference Indoor Track & Field Team Distance Medley Relay 2012
- Eighth place MW Indoor Championships – Mile Run – 2012
- Seventh place Big 12 Conference Indoor Championships Mile Run – 2011
- Eighth place Big 12 Conference Indoor Championships – 1,000 Meters – 2010

- MW Track & Field Scholar Athlete
 2012, 2013
- MW Cross Country Scholar Athlete 2011, 2012
- Track & Field Academic All-Mountain West 2012, 2013
- Cross Country Academic All-Mountain West – 2011, 2012
- Academic All-Big 12 Track & Field Team – 2011
- Academic All-Big 12 Cross Country Team 2010





ALEX BALSIGER Senior | Parker, Colo. | Oklahoma

Cross Country

- 28th place MW Cross Country Championships 2012
- 28th place Rust Buster Open 2011
- 14th place Wyoming Invitational 2011
- 32nd place MW Cross Country Championships 2011
- 18th place Wyoming Invitational 2010
- 26th place CSU Invitational 2010

Track & Field

- First place MW Indoor Championships Distance Medley Relay 2013
- MW All-Conference Indoor Track & Field Team Distance Medley Relay 2013
- NCAA National Qualifier 1500 Meter Run 2012
- Second place MW Outdoor Championships 1500 Meter Run 2012
- All-Mountain West Outdoor Track & Field Team 1500 Meter Run 2012
- Second place MW Indoor Championships Distance Medley Relay 2012
- MW All-Conference Indoor Track & Field Team Distance Medley Relay 2012
- Seventh place MW Indoor Championships Mile Run 2012
- Third place MW Indoor Championships Distance Medley Relay 2011
- MW All-Conference Indoor Track & Field Team Distance Medley Relay 2011
- Eighth place MW Indoor Championships Mile Run 2011



CHRIS GANEM

Junior | Castle Rock, Colo. | Northern Arizona

Cross Country

- 29th place Big Sky Cross Country Championships 2012
- Seventh place George Kyte Classic 2012
- 45th place Big Sky Cross Country Championships 2011
- Fifth place Dave Murray XC Invite 2011

Track & Field

- Third place Big Sky Indoor Championships Distance Medley Relay – 2013
- Seventh place Big Sky Indoor Championships Mile Run 2013
- Sixth place Big Sky Outdoor Championships 1500 Meter Run 2012
- Seventh place Big Sky Outdoor Championships 800 Meter Run 2012
- First place Big Sky Indoor Championships Distance Medley Relay 2012
- Fourth place Big Sky Indoor Championships Mile Run 2012
- Fourth place Big Sky Indoor Championships 800 Meter Run 2012

- Track & Field Academic All-Big Sky 2013
- Cross Country Academic All-Big Sky 2012





JEFFERSON ABBEY

RS Freshman | Fort Collins, Colo. | Fort Collins HS

Cross Country

- 17th place NXN Southwest Regional 2011
- Third place Colorado State 5A Championships Cross Country – 2011

Track & Field

Second place – Colorado State 5A Championships – 3200 Meter Run – 2012



NICK COSTELLO

Freshman | Franklinville, N.J. | Delsea Regional HS

Cross Country

- 15th place New Jersey Group 3 State Championships 2012
- 19th place Foot Locker Northeast Regional 2011
 - 4th place New Jersey Group 3 State Championships 2011
 - 14th place New Jersey Group 3 State Championships 2010
 - 24th place New Jersey Group 3 State Championships 2009

Track & Field

Fifth place - New Jersey Group 2 Indoor State Championships - 3200 Meter Run - 2013

- First place New Jersey Group 3 Outdoor State Championships 3200 Meter Run 2012
- Second place New Jersey Group 2 Indoor State Championships 3200 Meter Run 2012
- Ninth place New Jersey Group 3 Outdoor State Championships 3200 Meter Run 2011
- Seventh place New Jersey Group 2 Indoor State Championships 3200 Meter Run 2011
- Eighth place New Jersey Group 3 Outdoor State Championships 3200 Meter Run 2010
- Fifth place New Jersey Group 2 Indoor State Championships 3200 Meter Run 2010



GRANT FISCHER

Freshman | Fort Collins, Colo. | Poudre HS

Cross Country

- Sixth place Colorado State 5A Championships Cross Country 2012
- 16th place Colorado State 5A Championships Cross Country 2010
- 23rd place Colorado State 5A Championships Cross Country 2009

Track & Field

- 5th place Colorado State 5A Championships 3200 Meter Run 2013
- 6th place Colorado State 5A Championships 1600 Meter Run 2013



ADAM HARTMAN

RS Freshman | Thornton, Colo. | Horizon HS

Cross Country

- 16th place Colorado State 5A Championships Cross Country 2011
- 37th place Colorado State 5A Championships Cross Country 2010

Track & Field

- Seventh place Colorado State 5A Championships 1600 Meter Run 2012
- Ninth place Colorado State 5A Championships 3200 Meter Run 2012





RICARDO KAEMPFEN
RS Freshman | Boulder, Colo. | Fairview HS



NICK KORHUMEL
Freshman | Libertyville, III. | Libertyville HS



JOE MARCHAND
Junior | Louisville, Colo. | Monarch HS



JERRELL MOCK Freshman | Logan, Utah | Logan HS

Cross Country

- 12th place Foot Locker West Regional 2012
- 13th place Nike Cross Regionals Southwest 2012
- Second place Utah State 4A Championships Cross Country 2012
- Third place Utah State 4A Championships Cross Country 2011
- 50th place Utah State 4A Championships Cross Country 2010

Track & Field

- Second place Utah State 4A Championships 3200 Meter Run 2012
- Fifth place Utah State 4A Championships 1600 Meter Run 2012





GUS WANEKA

RS Freshman | Loveland, Colo. | Thompson Valley HS

Cross Country

- 5th place Nike Cross Regionals Southwest 2011
- 2nd place Colorado State 4A Championships Cross Country – 2011
- 7th place Colorado State 4A Championships Cross Country – 2010
- 27th place Colorado State 4A Championships Cross Country 2009
- 25th place Colorado State 4A Championships Cross Country 2008

Track & Field

First place – Colorado 4A state championships – 3200 meter run – 2012



JUSTIN WEINMEISTER

Freshman | Windsor, Colo. | Windsor HS

Cross Country

- 3rd place Colorado State 4A Championships Cross Country – 2012
- 23rd place Colorado State 4A Championships Cross Country – 2011
- 50th place Colorado State 4A Championships Cross Country 2010

Track & Field

- Fifth place Colorado 4A state championships 3200 meter run 2012
- Fifth place Colorado 4A state championships 1600 meter run 2013



BRANDON WILLIAMS

RS Freshman | Denver, Colo. | Bear Creek HS

Cross Country

 Fourth place – Colorado 5A state championships – Cross Country – 2011

Track & Field

 Fourth place – Colorado 5A state championships – 3200 meter run – 2012





KAITLIN HANENBURG

Senior | Colorado Springs, Colo. | Classical Academy

Cross Country

- 41st place NCAA Mountain Regional Cross Country Championships - 2012
- Tenth place MW Cross Country Championships 2012
- First place Colorado State Open 2012
- 11th place Rust Buster Open 2011
- Fifth place Wyoming Invitational 2011
- 23rd place MW Cross Country Championships 2011
- Second place Wyoming Invitational 2010
- Sixth place CSU Invitational 2010
- 25th place MW Cross Country Championships 2010

Track & Field

- NCAA National Qualifier 3,000 Meter Steeplechase 2013
- Fifth place MW Outdoor Championships 3,000 Meter Steeplechase 2013
- Third place MW Indoor Championships Distance Medley Relay 2013
- MW All-Conference Indoor Track & Field Team Distance Medley Relay 2013
- NCAA National Qualifier 3.000 Meter Steeplechase 2012
- Fourth place MW Outdoor Championships - 3,000 Meter Steeplechase – 2012
- NCAA National Qualifier 3.000 Meter Steeplechase - 2011
- Sixth place MW Outdoor Championships - 3,000 Meter Steeplechase - 2011

- USTFCCCA Track & Field All-Academic Team - 2011, 2012
- MW Track & Field Scholar Athlete - 2011
- MW Cross Country Scholar Athlete - 2010
- Track & Field Academic All-Mountain West - 2011, 2012, 2013
- Cross Country Academic All-Mountain West - 2010, 2011, 2012







WHITNEY HENDERSON

Senior | Hamilton, Mont. | Corvallis HS

Cross Country

- 20th place NCAA Mountain Regional Cross Country Championships - 2012
- USTFCCCA Division I All-Region Cross Country - Mountain Region - 2012
- Eight place MW Cross Country Championships 2012
- Eighth place Colorado State Open 2012
- Fifth place Rust Buster Open 2011
- Seventh place Wyoming Invitational 2011
- 14th place MW Cross Country Championships 2011
- 17th place Wyoming Invitational 2010
- 18th place CSU Invitational 2010
- 32nd place MW Cross Country Championships 2010

Track & Field

- NCAA National Qualifier 1500 Meter Run - 2013
- Second place MW Outdoor Championships -5,000 Meter Run - 2013
- MW All-Conference Outdoor Track & Field Team -5,000 Meter Run - 2013
- Fifth place MW Outdoor Championships - 1500 Meter Run - 2012

- Track & Field Academic All-Mountain West - 2012. 2013
- Cross Country Academic All-Mountain West - 2010. 2011, 2012







CHLOE PHILLIPS Senior | Flagstaff, Ariz. | Mississippi State

Cross Country

- 38th place NCAA South Regional Cross Country Championships – 2012
- 49th place SEC Cross Country Championships 2012
- 14th place Crimson Classic 2012
- 25th place Commodore Classic 2012
- 3rd place Berry/University of the South Invite 2012
- 49th place SEC Cross Country Championships 2010
- 22nd place Georgia Invitational 2010
- 50th place Chile Pepper Cross Country Festival 2009
- 38th place Greater Louisville Classic 2009
- 2nd place Mississippi State Invite 2009
- 4th place Sewanee Invite – 2009

Track & Field

NCAA National Qualifier – 1500 Meter Run
 – 2013







LAURA YARROW Sophomore | Colorado Springs, Colo. | Tampa

Cross Country

- USTFCCCA Division II All-Region Cross Country – South Region – 2012
- 2nd place NCAA DII South Regional Cross Country Championships – 2012
- Sunshine State All-Conference Outdoor Cross Country Team 2012
- 2nd place Sunshine State Cross Country Championships 2012
- 14th place Florida State Invite 2012
- 4th place Saint Leo Invitational 2012
- 6th place USF Open 2012
- 6th place UT Early Bird Classic – 2012







MARINA ROBERTS

Sophomore | Kingston, Wash. | Kingston

Cross Country

 34th place – MW Cross Country Championships – 2012



Academics

- MW Track & Field Scholar Athlete 2013
- MW Cross Country Scholar Athlete 2012
- Cross Country Academic All-Mountain West – 2012



EMILY BRIGGS

Sophomore | Longmont, Colo. | Niwot HS

Cross Country

Ninth place – Colorado State Open – 2012

Academics

- MW Cross Country Scholar Athlete 2012
- MW Track & Field Scholar Athlete 2012



JOSEPHINE BUSH

Freshman | Telluride, Colo. | Telluride HS

Track & Field

- Third place MW Indoor Championships Distance Medley Relay – 2013
- MW All-Conference Indoor Track & Field Team Distance Medley Relay – 2013

Academics

Track & Field Academic All-Mountain West – 2013





LYDIA FAHRENKRUG

Freshman | Neenah, Wis. | Neenah HS

Cross Country

- 48th place Wisconsin State D1 Championships Cross Country 2011
- 11th place Wisconsin State D1 Championships Cross Country 2009
- 20th place Wisconsin State D1 Championships Cross Country 2008

Track & Field

- Fifth place Wisconsin State D1 Championships 4x400 Relay 2012
- Fourth place Wisconsin State D1 Championships 4x800 Relay 2010



ALEX HESS

Freshman | Sioux Falls, S.D. | Roosevelt HS

Cross Country

- First South Dakota State AA Championships Cross Country 2011
- 2011 Gatorade State Girls Cross Country Runner of the Year
- Seventh South Dakota State AA Championships Cross Country 2009
- Fifth South Dakota State AA Championships Cross Country 2008

Track & Field

Second place – South Dakota State AA Championships – 1600 Meter Run – 2012

- Fifth place South Dakota State AA Championships 800 Meter Run 2012
- Fourth place South Dakota State AA Championships 1600 Meter Run 2011
- Third place South Dakota State AA Championships 1600 Meter Run 2010
 - Fifth place South Dakota State AA Championships 800 Meter Run 2010
- Sixth place South Dakota State AA Championships 3200 Meter Run 2009



SANNE HOLLAND

Freshman | Cheney, Wash. | Cheney HS

Cross Country

- Second place Washington State 2A Championships Cross Country 2012
- 20th place Nike Cross Regionals Northwest 2011
 - Fourth place Washington State 2A Championships Cross Country 2011
 - Third place Washington State 2A Championships Cross Country 2010 Third place – Washington State 2A Championships – Cross Country – 2009

Track & Field

Third place - Washington State 2A Championships - 3200 Meters - 2013

- Fourth place Washington State 2A Championships 1600 Meters 2013
- First place Washington State 2A Championships 3200 Meters 2012
- Fifth place Washington State 2A Championships 1600 Meters 2012 First place – Washington State 2A Championships – 3200 Meters – 2011
- Third place Washington State 2A Championships 3200 Meters 2011
- Fifth place Washington State 2A Championships 3200 Meters 2010
- Fifth place Washington State 2A Championships 1600 Meters 2010



ELLE KILLINGSWORTH

Junior | Lakewood, Colo. | Green Mountain HS

Cross Country

- 18th place Rust Buster Open 2011
- 25th place Wyoming Invitational 2011

- MW Track & Field Scholar Athlete 2012, 2013
- MW Cross Country Scholar Athlete 2011, 2012
- Cross Country Academic All-Mountain West 2012



PAULINE MANDEL

Freshman | Temecula, Calif. | Great Oak HS

Cross Country

- 16th place CIF State Div. 1 Championships Cross Country 2011
- 26th place CIF State Div. 1 Championships Cross Country 2010

Track & Field

- 9th place California Southwestern League Finals 1600 Meter Run 2012
- 6th place California Southwestern League Finals 1600 Meter Run 2011



RACHAEL RUDEL

Freshman | Fort Collins, Colo. | Fort Collins HS

Track & Field

- Ninth place Colorado State 5A Championships - Triple Jump - 2011
- Fourth place Colorado State 5A Championships - Triple Jump - 2010



KARLEE SCHWARTZKOPF

Freshman | Highlands Ranch, Colo. | Mountain Vista HS

Cross Country

- 16th place Colorado State 5A Championships Cross Country 2012
- 21st place NXN Southwest Regional 2011
- 13th place Colorado State 5A Championships Cross Country 2011
- 45th place Colorado State 5A Championships Cross Country 2010

Track & Field

9th place – Colorado State 5A Championships – 3200 Meter Run – 2012



McKENNA SPILLAR

Freshman | Littleton, Colo. | Dakota Ridge HS

Cross Country

- 7th place Colorado State 5A Championships Cross Country 2012
- 40th place Colorado State 5A Championships Cross Country 2011
- 34th place Colorado State 5A Championships Cross Country 2010

Track & Field

First place – Colorado State 5A Championships – 3200 Meter Run – 2013





JESSICA SPRAY

Freshman | Bellevue, Wash. | Newport-Bellvue HS

Cross Country

- 23rd place Washington State 4A Championships Cross Country – 2012
- 43rd place Washington State 4A Championships Cross Country – 2011
- 28th place Washington State 4A Championships Cross Country 2010



ALI WILL

Sophomore | Castle Rock, Colo. | Rock Canyon HS

- MW Track & Field Scholar Athlete 2013
- MW Cross Country Scholar Athlete 2012
- Cross Country Academic All-Mountain West 2012



2012 Review: Cross Country garners five all-MW awards

The 2012 season began with wins earned by veterans Kaitlin Hanenburg and Alex Muntefering in their first races of the season. Hanenberg took first in her race with a time of 18 minutes, 6.9 seconds, which was close to 7 seconds ahead of the second-place runner. Muntefering came in third with a time of 15:29.7, just ahead of teammate Andrew Goodman, who finished at 15:30.4. To say the least, newly named CSU cross country coach Art Siemers was more than pleased with his teams' performance.

Later in the race, the men's team then supplied four of the top six times with Christian Meyer (15:35.3) and Ben Larson (15:36.7), who finished closely behind Muntefering and Goodman. For the women, Whitney Henderson grabbed eighth place at 18:43.2, Emily Briggs (18:46.7) took ninth. Holly Keeper (18:52.3) and Sarah Heuer (18:55.9) took 10th and 11th for the team.

Soon after, Colorado State traveled to Louisville to compete in their second meet at the Greater Louisville Classic. Runners Keeper and Muntefering claimed two spots among the top-40 finishers. Muntefering ran 24:21.55 while Goodman finished second for the CSU squad, 65th overall, with 24:52.23 in the men's 8-kilometer race. Keeper led the CSU women with a time of 17:30.13, putting her into 38th place. Henderson and Pensack-Rinehart, running 17:43.81 and 17:44.47, took 62nd and 63rd place, respectively. After coming off her first collegiate win, Hannenburg finished fourth on her team with a time of 17:58.03. Heuer followed close behind with 18:10.76. Overall, the men's team took 11th place with an average time of 24:57.12 for the 8-kilometer race, while the women took 12th out of 24 teams, with and average time of 17:49.44 for the 5-kilometer race.

After their strong finishes in Louisville, Colorado State traveled to Madison, Wisc., to compete in the Wisconsin Adidas Invitational. Keeper earned the top time in her squad, 83rd overall, in the women's 6-kilometer finishing in 20 minutes and 43 seconds. Henderson was close behind Keeper finishing 21:00, with Pensack-Rinehart finishing four seconds behind at 21:04. Although two meets were removed from her first cross country collegiate win, Hanenburg finished her 6-kilometer race at 21:20. For the men, Muntefering finished with another top time for the rams, coming in at 24:12

for the 8-kilometer race. Tailing Muntefering was Goodman at 24:31, Larson at 24:33 and Morgan at 24:35. Completing the top CSU times was junior Meyer who finished at 24:48. For this meet, the men's team took 33rd out of 46, with the women finished at 34th out of 49 teams.

With the strong finishes under their belts. Colorado State set out for the Mountain West Cross Country Championship in Las Vegas, Nev. The women held strong, but came in second in their nine-team based field. Henderson finished first on the CSU team and took eighth place overall with a time of 21:15.23. Hanenburg (21:27.16) took tenth place overall for her second top-ten finish of the season. Pensack-Rinehart finished seconds behind Hanenburg with a time of 21:28.01, which placed her 12th overall. 16th and 17th place went to seniors Jennifer Tavé (21:36.60) and Keeper (21:40.57). The men's team took third place tailing New Mexico and Air Force, Muntefering finishing first on CSU's team, ninth overall at 24:60.4. Meyer followed Muntefering, placing 14th overall with a time of 24:53.09. Seconds after Meyer finished, Larson came in at 24:53.62 claiming 15th place. and Morgan (25:05.04) claimed 19th place. Meanwhile Goodman rounded out the top CSU men's times with a time of 25:07.04. Completing the meet was the all-aonference awards, which were given to Muntenfering for making the men's all-conference team and Meyer for the men's second team. Henderson, Hanenburg and Pensack-Rinehart all earned second team all-conference awards.

After their successful meet in Las Vegas, the teams returned to Fort Collins to host the NCAA Cross Country Mountain Regional at Collindale Golf Course. The CSU women placed fifth in the 20-team field, while, the men placed ninth in their 18-team field. Henderson (21:10) took 20th place overall with runners Keeper (21:18.0), Heuer (21:30.5), Hanenburg (21:40.9) and Tavé (21:55.2) following. Goodman took 43rd place in the 10,000-meter race, with a finishing time of 31:30.2. Runners Andrew Lesser (31:31.5),34 Morgan (31:48.0), Alex Balsiger (31:53.0) and Meyer (32:08.8) rounded out the teams finishing times.

With many returning athletes, as well as the return of the newly appointed coaching staff, the Colorado State cross country team is looking at a promising 2013 season.





Jerry Schmidt 1962



Jerry Glyde



Jon Sinclair



Richie Harris



Sandy Ham 1991



Bryan Berryhill 1999 & 2000



Austin Vigil



Mike Nicks



All-American Marne Findlay highlights Hall of Fame Class of 2013

Marne Findlay, who ran for Colorado State from 1994-99, is arguably one of the most courageous athletes to adorn the Green and Gold

A former swimmer, Findlay made the switch to running after suffering a torn rotator cuff in high school. She quickly turned heads, becoming just the second CSU runner ever to earn a spot at the NCAA cross country championships her sophomore year.



Marne Findlay 1996 & 1997

She later earned two All-American awards in cross country in 1996 and 1997, with a best finish of 13th place in 1996. The Parker, Colo., native also won a WAC title in the 5,000-meter run in 1997, just one of her numerous all-conference accolades.

The Ponderosa High School product was named first-team all-region in cross country three times in her illustrious CSU career. She is a three-time academic All-American and four-time academic all-conference award winner.

Findlay is still ranked among the top 10 in CSU history in the 5,000 meters.

The CSU great was named the Colorado Sportswoman of the Year in 1998 for her bravery in overcoming a brain tumor and returning to competition in 1997. That year she led the Rams to their highest ever ranking, No. 12 in the nation.





MEN'S ALL-TIME NCAA CHAMPIONSHIP RESULTS

	0004			4000			10=1	
- "	2004			1988			1971	
	nish: 29th		Team fini			Team fini		
	2:45:39.0 Places = 574		Place	Name		Place	Name	Time
Place	Name	Time	142	Matt Schubert	31:58	226	Randy Yauset	30:55
26	Mike Nicks	31:47.3						
73	Josh Glaab	32:33.8		1979			1967	
131	Matt Pettit	33:19.4	Team fini	ish: 23rd		Team fini	sh: N/A	
170	Matt Cianciulli	33:57.7	Time =	Places = 540		Place	Name	Time
174	Paul Michel	34:00.8	Place	Name	Time	37	Terry Harrison	33:05
182	Jeff Scull	34:23.2		Jon Sinclair	29.27.9	39	Wesley Crist	33:07
			123	Greg Burrell	31:13.8		George Winner	34:54
	2003		136	Manuel Miranda	31:24.2	-	g	
Team fir	nish: 17th		199	Mike Sullivan	32:24.4		1966	
	2:34:47.0 Places = 436		234	Rick Lundt		Team fini		
Place	Name	Time		Bill McGrath	33.40.3	Time =	Places = 339	
								T:
31	Austin Vigil, Sr	30:18.4	DNF	Richie Harris		Place	Name	Time
40	Josh Glaab, So	30:25.5				27	Terry Harison	31:10
72	Bill Michel, Sr	30:49.4		1978		48	Wayne Henderson	31:29
123	Mike Nicks, So	31:19.1	Team fin	ish: 9th		103	Phil Davis	32:48.2
170	Paul Michel, So	31:54.6	Time =	Places = 255		123	Auther Sanchez	32:57
177	Paul DiGrappa, Sr	32:02.0	Place	Name	Time	136	Rolland Mcdonald	33:33
196	Matt Caincuilli, So	32:32.9		Richie Harris	30:14.3	146	Bob Lowe	33:46
	mati camcami, co	02.02.0	49	Michael Bordell	30:32.1		200 20110	00.10
	2002		59	John Harding	30:40.6		1965	
Toom fir	nish: 27th		65			Team fini		
				Elliot Drumright				T:
	2:38:15.8 Places = 592		150	Rick Lundt	31:38.9		Name	Time
Place	Name	Time		Phil Hornig	31:48.8	60	Bob Lowe	31:49
91	Raegan Robb, Sr	31:17.0	209	Dan Lawson	32:40.1			
108	Austin Vigil, Jr	31:29.1					1964	
110	Josh Glaab, Fr	31:31.5		1977		Team fini	sh: N/A	
111	Dylan Olchin, Jr	31:31.5	Team fini	ish: N/A		Place	Name	Time
172	Ammon Larsen, Sr	32:26.7	Place	Name	Time	81	Robert Lalley	21:34.7
179	Bill Michel, Jr	32:35.4		Mike Bordell	30:28.0		,	
191	Matt Cainciulli, Fr	32:56.8	, ,	WIING BOTGOT	00.20.0		1962	
101	matt oamoram, 11	02.00.0						
				1976		leam fini		
	2001		Toom fin	1976		Team fini		Timo
Toom fir	2001		Team fini	ish: N/A	Time	Place	Name	Time
	nish: 22nd		Place	ish: N/A Name	Time	Place		Time 20:44.5
Time = 2	nish: 22nd 2:36:01 Places = 491	T	Place 42	ish: N/A Name Greg Duhaime	29:31.01	Place	Name Gerald P. Glyde	
Time = 2	nish: 22nd 2:36:01 Places = 491 Name	Time	Place 42	ish: N/A Name		Place 47	Name Gerald P. Glyde	
Time = 2 Place 61	nish: 22nd 2:36:01 Places = 491 Name Bill Michel	30:41	Place 42	ish: N/A Name Greg Duhaime John Bramley	29:31.01	Place 47 Team fini	Name Gerald P. Glyde 1961 ish: N/A	20:44.5
Time = 2 Place 61 82	nish: 22nd 2:36:01 Places = 491 Name	30:41 31:02	Place 42 103	ish: N/A Name Greg Duhaime John Bramley 1975	29:31.01	Place 47	Name Gerald P. Glyde 1961 ish: N/A Name	20:44.5 Time
Time = 2 Place 61	nish: 22nd 2:36:01 Places = 491 Name Bill Michel	30:41 31:02	Place 42	ish: N/A Name Greg Duhaime John Bramley 1975	29:31.01	Place 47 Team fini	Name Gerald P. Glyde 1961 ish: N/A	20:44.5
Time = 2 Place 61 82	nish: 22nd 2:36:01 Places = 491 Name Bill Michel Dylan Olchin	30:41 31:02 31:09	Place 42 103	ish: N/A Name Greg Duhaime John Bramley 1975	29:31.01	Place 47 Team fini Place	Name Gerald P. Glyde 1961 ish: N/A Name	20:44.5 Time
Time = 2 Place 61 82 92	nish: 22nd 2:36:01 Places = 491 Name Bill Michel Dylan Olchin Raegan Robb	30:41 31:02 31:09 31:13	Place 42 103	ish: N/A Name Greg Duhaime John Bramley 1975 ish: 8th	29:31.01	Place 47 Team fini Place 10	Name Gerald P. Glyde 1961 sh: N/A Name Gerald P. Glyde	20:44.5 Time 20:25
Time = 2 Place 61 82 92 99 157	nish: 22nd 2:36:01 Places = 491 Name Bill Michel Dylan Olchin Raegan Robb Josh Lybarger Paul Michel	30:41 31:02 31:09 31:13 31:56	Place 42 103 Team fini Time = Place	ish: N/A Name Greg Duhaime John Bramley 1975 ish: 8th Places = 300 Name	29:31.01 30:04.35	Place 47 Team fini Place 10	Name Gerald P. Glyde 1961 sh: N/A Name Gerald P. Glyde	20:44.5 Time 20:25
Time = 2 Place 61 82 92 99 157 171	nish: 22nd 2:36:01 Places = 491 Name Bill Michel Dylan Olchin Raegan Robb Josh Lybarger Paul Michel Mike Nicks	30:41 31:02 31:09 31:13 31:56 32:14	Place 42 103 Team fini Time = Place 36	ish: N/A Name Greg Duhaime John Bramley 1975 ish: 8th Places = 300 Name Don Howieson	29:31.01 30:04.35 Time 29:38.5	Place 47 Team fini Place 10 13	Name Gerald P. Glyde 1961 sh: N/A Name Gerald P. Glyde Jerry E. Schmidt	20:44.5 Time 20:25
Time = 2 Place 61 82 92 99 157	nish: 22nd 2:36:01 Places = 491 Name Bill Michel Dylan Olchin Raegan Robb Josh Lybarger Paul Michel	30:41 31:02 31:09 31:13 31:56	Place 42 103 Team fini Time = Place 36 65	ish: N/A Name Greg Duhaime John Bramley 1975 ish: 8th Places = 300 Name Don Howieson Gregg Duhaime	29:31.01 30:04.35 Time 29:38.5 30:00.2	Place 47 Team fini Place 10 13	Name Gerald P. Glyde 1961 sh: N/A Name Gerald P. Glyde Jerry E. Schmidt 1960 sh: 5th	20:44.5 Time 20:25
Time = 2 Place 61 82 92 99 157 171	nish: 22nd 2:36:01 Places = 491 Name Bill Michel Dylan Olchin Raegan Robb Josh Lybarger Paul Michel Mike Nicks Paul Digrappa	30:41 31:02 31:09 31:13 31:56 32:14	Place 42 103 Team fini Time = Place 36 65 73	ish: N/A Name Greg Duhaime John Bramley 1975 ish: 8th Places = 300 Name Don Howieson Gregg Duhaime Bobby Grubbs	29:31.01 30:04.35 Time 29:38.5 30:00.2 30:02.1	Place 47 Team fini Place 10 13 Team fini Time =	Name Gerald P. Glyde 1961 sh: N/A Name Gerald P. Glyde Jerry E. Schmidt 1960 sh: 5th Places =118	20:44.5 Time 20:25 20:35
Time = 2 Place 61 82 92 99 157 171 175	nish: 22nd 2:36:01 Places = 491 Name Bill Michel Dylan Olchin Raegan Robb Josh Lybarger Paul Michel Mike Nicks Paul Digrappa	30:41 31:02 31:09 31:13 31:56 32:14	Place 42 103 Team fini Time = Place 36 65 73 102	ish: N/A Name Greg Duhaime John Bramley 1975 ish: 8th Places = 300 Name Don Howieson Gregg Duhaime Bobby Grubbs Ed Bundy A.	29:31.01 30:04.35 Time 29:38.5 30:00.2 30:02.1 30:19.9	Place 47 Team fini Place 10 13 Team fini Time = Place	Name Gerald P. Glyde 1961 sh: N/A Name Gerald P. Glyde Jerry E. Schmidt 1960 sh: 5th Places = 118 Name	20:44.5 Time 20:25 20:35
Time = 2 Place 61 82 92 99 157 171 175	nish: 22nd 2:36:01 Places = 491 Name Bill Michel Dylan Olchin Raegan Robb Josh Lybarger Paul Michel Mike Nicks Paul Digrappa 2000 nish: 21st	30:41 31:02 31:09 31:13 31:56 32:14	Place 42 103 Team fini Time = Place 36 65 73 102 157	ish: N/A Name Greg Duhaime John Bramley 1975 ish: 8th Places = 300 Name Don Howieson Gregg Duhaime Bobby Grubbs Ed Bundy A. Scott Boyd W.	29:31.01 30:04.35 Time 29:38.5 30:00.2 30:02.1 30:19.9 30:46.3	Place 47 Team fini Place 10 13 Team fini Time = Place 3	Name Gerald P. Glyde 1961 sh: N/A Name Gerald P. Glyde Jerry E. Schmidt 1960 sh: 5th Places = 118 Name Gerald P. Glyde	20:44.5 Time 20:25 20:35 Time 19:58
Time = 2 Place 61 82 92 99 157 171 175 Team fir Time = 2	nish: 22nd 2:36:01 Places = 491 Name Bill Michel Dylan Olchin Raegan Robb Josh Lybarger Paul Michel Mike Nicks Paul Digrappa 2000 nish: 21st 2:39:44.3 Places = 520	30:41 31:02 31:09 31:13 31:56 32:14 32:19	Place 42 103 Team fini Time = Place 36 65 73 102 157 197	ish: N/A Name Greg Duhaime John Bramley 1975 ish: 8th Places = 300 Name Don Howieson Gregg Duhaime Bobby Grubbs Ed Bundy A. Scott Boyd W. Elliott Drumright	29:31.01 30:04.35 Time 29:38.5 30:00.2 30:02.1 30:19.9 30:46.3 31:08.3	Place 47 Team fini Place 10 13 Team fini Time = Place 3 25	Name Gerald P. Glyde 1961 sh: N/A Name Gerald P. Glyde Jerry E. Schmidt 1960 sh: 5th Places = 118 Name Gerald P. Glyde Gery R. Eliasen	20:44.5 Time 20:25 20:35 Time 19:58 20:49
Time = 2 Place 61 82 92 99 157 171 175 Team fir Time = 2 Place	nish: 22nd 2:36:01 Places = 491 Name Bill Michel Dylan Olchin Raegan Robb Josh Lybarger Paul Michel Mike Nicks Paul Digrappa 2000 nish: 21st 2:39:44.3 Places = 520 Name	30:41 31:02 31:09 31:13 31:56 32:14 32:19	Place 42 103 Team fini Time = Place 36 65 73 102 157 197	ish: N/A Name Greg Duhaime John Bramley 1975 ish: 8th Places = 300 Name Don Howieson Gregg Duhaime Bobby Grubbs Ed Bundy A. Scott Boyd W.	29:31.01 30:04.35 Time 29:38.5 30:00.2 30:02.1 30:19.9 30:46.3	Place 47 Team fini Place 10 13 Team fini Time = Place 3 25 36	Name Gerald P. Glyde 1961 sh: N/A Name Gerald P. Glyde Jerry E. Schmidt 1960 sh: 5th Places =118 Name Gerald P. Glyde Gery R. Eliasen Richard D. Peckham	20:44.5 Time 20:25 20:35 Time 19:58 20:49 21:02
Time = 2 Place 61 82 92 99 157 171 175 Team filt Time = 2 Place 13	nish: 22nd 2:36:01 Places = 491 Name Bill Michel Dylan Olchin Raegan Robb Josh Lybarger Paul Michel Mike Nicks Paul Digrappa 2000 nish: 21st 2:39:44.3 Places = 520 Name Bryan Berryhill, Sr	30:41 31:02 31:09 31:13 31:56 32:14 32:19 Time 30:46.8	Place 42 103 Team fini Time = Place 36 65 73 102 157 197	ish: N/A Name Greg Duhaime John Bramley 1975 ish: 8th Places = 300 Name Don Howieson Gregg Duhaime Bobby Grubbs Ed Bundy A. Scott Boyd W. Jon Sinclair	29:31.01 30:04.35 Time 29:38.5 30:00.2 30:02.1 30:19.9 30:46.3 31:08.3	Place 47 Team fini Place 10 13 Team fini Time = Place 3 25 36 40	Name Gerald P. Glyde 1961 sh: N/A Name Gerald P. Glyde Jerry E. Schmidt 1960 sh: 5th Places =118 Name Gerald P. Glyde Gery R. Eliasen Richard D. Peckham Jerry E. Schmidt	Time 20:25 20:35 Time 19:58 20:49 21:02 21:05
Time = 2 Place 61 82 92 99 157 171 175 Team fir Time = 4 Place 13 108	nish: 22nd 2:36:01 Places = 491 Name Bill Michel Dylan Olchin Raegan Robb Josh Lybarger Paul Michel Mike Nicks Paul Digrappa 2000 nish: 21st 2:39:44.3 Places = 520 Name Bryan Berryhill, Sr Reagan Robb, So	30:41 31:02 31:09 31:13 31:56 32:14 32:19 Time 30:46.8 32:01.9	Place 42 103 Team fini Time = Place 36 65 73 102 157 197 225	ish: N/A Name Greg Duhaime John Bramley 1975 ish: 8th Places = 300 Name Don Howieson Gregg Duhaime Bobby Grubbs Ed Bundy A. Scott Boyd W. Elliott Drumright Jon Sinclair	29:31.01 30:04.35 Time 29:38.5 30:00.2 30:02.1 30:19.9 30:46.3 31:08.3	Place 47 Team fini Place 10 13 Team fini Time = Place 3 25 36	Name Gerald P. Glyde 1961 sh: N/A Name Gerald P. Glyde Jerry E. Schmidt 1960 sh: 5th Places =118 Name Gerald P. Glyde Gery R. Eliasen Richard D. Peckham	20:44.5 Time 20:25 20:35 Time 19:58 20:49 21:02
Time = 2 Place 61 82 92 99 157 171 175 Team filt Time = 2 Place 13	nish: 22nd 2:36:01 Places = 491 Name Bill Michel Dylan Olchin Raegan Robb Josh Lybarger Paul Michel Mike Nicks Paul Digrappa 2000 nish: 21st 2:39:44.3 Places = 520 Name Bryan Berryhill, Sr	30:41 31:02 31:09 31:13 31:56 32:14 32:19 Time 30:46.8 32:01.9 32:13.7	Place 42 103 Team fini Time = Place 36 65 73 102 157 197 225	ish: N/A Name Greg Duhaime John Bramley 1975 ish: 8th Places = 300 Name Don Howieson Gregg Duhaime Bobby Grubbs Ed Bundy A. Scott Boyd W. Elliott Drumright Jon Sinclair	29:31.01 30:04.35 Time 29:38.5 30:00.2 30:02.1 30:19.9 30:46.3 31:08.3 31:31.9	Place 47 Team fini Place 10 13 Team fini Time = Place 3 25 36 40	Name Gerald P. Glyde 1961 sh: N/A Name Gerald P. Glyde Jerry E. Schmidt 1960 sh: 5th Places =118 Name Gerald P. Glyde Gery R. Eliasen Richard D. Peckham Jerry E. Schmidt	Time 20:25 20:35 Time 19:58 20:49 21:02 21:05
Time = 2 Place 61 82 92 99 157 171 175 Team fir Time = 4 Place 13 108	nish: 22nd 2:36:01 Places = 491 Name Bill Michel Dylan Olchin Raegan Robb Josh Lybarger Paul Michel Mike Nicks Paul Digrappa 2000 nish: 21st 2:39:44.3 Places = 520 Name Bryan Berryhill, Sr Reagan Robb, So Josh Lybarger, Jr Dylan Olchin, So	30:41 31:02 31:09 31:13 31:56 32:14 32:19 Time 30:46.8 32:01.9	Place 42 103 Team fini Time = Place 36 65 73 102 157 197 225	ish: N/A Name Greg Duhaime John Bramley 1975 ish: 8th Places = 300 Name Don Howieson Gregg Duhaime Bobby Grubbs Ed Bundy A. Scott Boyd W. Elliott Drumright Jon Sinclair	29:31.01 30:04.35 Time 29:38.5 30:00.2 30:02.1 30:19.9 30:46.3 31:08.3	Place 47 Team fini Place 10 13 Team fini Time = Place 3 25 36 40	Name Gerald P. Glyde 1961 sh: N/A Name Gerald P. Glyde Jerry E. Schmidt 1960 sh: 5th Places =118 Name Gerald P. Glyde Gery R. Eliasen Richard D. Peckham Jerry E. Schmidt	Time 20:25 20:35 Time 19:58 20:49 21:02 21:05
Time = 2 Place 61 82 92 99 157 171 175 Team fir Time = 2 Place 13 108 121	nish: 22nd 2:36:01 Places = 491 Name Bill Michel Dylan Olchin Raegan Robb Josh Lybarger Paul Michel Mike Nicks Paul Digrappa 2000 nish: 21st 2:39:44.3 Places = 520 Name Bryan Berryhill, Sr Reagan Robb, So Josh Lybarger, Jr	30:41 31:02 31:09 31:13 31:56 32:14 32:19 Time 30:46.8 32:01.9 32:13.7	Place 42 103 Team fini Time = Place 36 65 73 102 157 197 225 Team fini Place	ish: N/A Name Greg Duhaime John Bramley 1975 ish: 8th Places = 300 Name Don Howieson Gregg Duhaime Bobby Grubbs Ed Bundy A. Scott Boyd W. Elliott Drumright Jon Sinclair	29:31.01 30:04.35 Time 29:38.5 30:00.2 30:02.1 30:19.9 30:46.3 31:08.3 31:31.9	Place 47 Team fini Place 10 13 Team fini Time = Place 3 25 36 40	Name Gerald P. Glyde 1961 sh: N/A Name Gerald P. Glyde Jerry E. Schmidt 1960 sh: 5th Places =118 Name Gerald P. Glyde Gery R. Eliasen Richard D. Peckham Jerry E. Schmidt	Time 20:25 20:35 Time 19:58 20:49 21:02 21:05
Time = 2 Place 61 82 92 99 157 171 175 Team fir Time = 2 Place 13 108 121 134	nish: 22nd 2:36:01 Places = 491 Name Bill Michel Dylan Olchin Raegan Robb Josh Lybarger Paul Michel Mike Nicks Paul Digrappa 2000 nish: 21st 2:39:44.3 Places = 520 Name Bryan Berryhill, Sr Reagan Robb, So Josh Lybarger, Jr Dylan Olchin, So	30:41 31:02 31:09 31:13 31:56 32:14 32:19 Time 30:46.8 32:01.9 32:13.7 32:18.6	Place 42 103 Team fini Time = Place 36 65 73 102 157 197 225 Team fini Place 58	ish: N/A Name Greg Duhaime John Bramley 1975 ish: 8th Places = 300 Name Don Howieson Gregg Duhaime Bobby Grubbs Ed Bundy A. Scott Boyd W. Elliott Drumright Jon Sinclair 1974 ish: N/A Name	29:31.01 30:04.35 Time 29:38.5 30:00.2 30:02.1 30:19.9 30:46.3 31:08.3 31:31.9	Place 47 Team fini Place 10 13 Team fini Time = Place 3 25 36 40	Name Gerald P. Glyde 1961 sh: N/A Name Gerald P. Glyde Jerry E. Schmidt 1960 sh: 5th Places =118 Name Gerald P. Glyde Gery R. Eliasen Richard D. Peckham Jerry E. Schmidt	Time 20:25 20:35 Time 19:58 20:49 21:02 21:05
Time = 2 Place 61 82 92 99 157 171 175 Team fir Time = 2 Place 13 108 121 134	nish: 22nd 2:36:01 Places = 491 Name Bill Michel Dylan Olchin Raegan Robb Josh Lybarger Paul Michel Mike Nicks Paul Digrappa 2000 nish: 21st 2:39:44.3 Places = 520 Name Bryan Berryhill, Sr Reagan Robb, So Josh Lybarger, Jr Dylan Olchin, So Chris Cole, Sr	30:41 31:02 31:09 31:13 31:56 32:14 32:19 Time 30:46.8 32:01.9 32:13.7 32:18.6 32:23.3	Place 42 103 Team fini Time = Place 36 65 73 102 157 197 225 Team fini Place 58	ish: N/A Name Greg Duhaime John Bramley 1975 ish: 8th Places = 300 Name Don Howieson Gregg Duhaime Bobby Grubbs Ed Bundy A. Scott Boyd W. Elliott Drumright Jon Sinclair 1974 ish: N/A Name Greg Duhaime	29:31.01 30:04.35 Time 29:38.5 30:00.2 30:02.1 30:19.9 30:46.3 31:08.3 31:31.9	Place 47 Team fini Place 10 13 Team fini Time = Place 3 25 36 40	Name Gerald P. Glyde 1961 sh: N/A Name Gerald P. Glyde Jerry E. Schmidt 1960 sh: 5th Places =118 Name Gerald P. Glyde Gery R. Eliasen Richard D. Peckham Jerry E. Schmidt	Time 20:25 20:35 Time 19:58 20:49 21:02 21:05
Time = 2 Place 61 82 92 99 157 171 175 Team fir Time = 2 Place 13 108 121 134 144 183	nish: 22nd 2:36:01 Places = 491 Name Bill Michel Dylan Olchin Raegan Robb Josh Lybarger Paul Michel Mike Nicks Paul Digrappa 2000 nish: 21st 2:39:44.3 Places = 520 Name Bryan Berryhill, Sr Reagan Robb, So Josh Lybarger, Jr Dylan Olchin, So Chris Cole, Sr Gabe Olchin, Fr	30:41 31:02 31:09 31:13 31:56 32:14 32:19 Time 30:46.8 32:01.9 32:13.7 32:18.6 32:23.3 32:55.7	Place 42 103 Team fini Time = Place 36 65 73 102 157 197 225 Team fini Place 58	ish: N/A Name Greg Duhaime John Bramley 1975 ish: 8th Places = 300 Name Don Howieson Gregg Duhaime Bobby Grubbs Ed Bundy A. Scott Boyd W. Elliott Drumright Jon Sinclair 1974 ish: N/A Name Greg Duhaime	29:31.01 30:04.35 Time 29:38.5 30:00.2 30:02.1 30:19.9 30:46.3 31:08.3 31:31.9	Place 47 Team fini Place 10 13 Team fini Time = Place 3 25 36 40	Name Gerald P. Glyde 1961 sh: N/A Name Gerald P. Glyde Jerry E. Schmidt 1960 sh: 5th Places =118 Name Gerald P. Glyde Gery R. Eliasen Richard D. Peckham Jerry E. Schmidt	Time 20:25 20:35 Time 19:58 20:49 21:02 21:05
Time = 2 Place 61 82 92 99 157 171 175 Team fir Time = 2 Place 13 108 121 134 144 183	nish: 22nd 2:36:01 Places = 491 Name Bill Michel Dylan Olchin Raegan Robb Josh Lybarger Paul Michel Mike Nicks Paul Digrappa 2000 nish: 21st 2:39:44.3 Places = 520 Name Bryan Berryhill, Sr Reagan Robb, So Josh Lybarger, Jr Dylan Olchin, So Chris Cole, Sr Gabe Olchin, Fr Rob Vermillion, Jr	30:41 31:02 31:09 31:13 31:56 32:14 32:19 Time 30:46.8 32:01.9 32:13.7 32:18.6 32:23.3 32:55.7	Place 42 103 Team fini Time = Place 36 65 73 102 157 197 225 Team fini Place 58	ish: N/A Name Greg Duhaime John Bramley 1975 ish: 8th Places = 300 Name Don Howieson Gregg Duhaime Bobby Grubbs Ed Bundy A. Scott Boyd W. Elliott Drumright Jon Sinclair 1974 ish: N/A Name Greg Duhaime Don Howieson	29:31.01 30:04.35 Time 29:38.5 30:00.2 30:02.1 30:19.9 30:46.3 31:08.3 31:31.9	Place 47 Team fini Place 10 13 Team fini Time = Place 3 25 36 40	Name Gerald P. Glyde 1961 sh: N/A Name Gerald P. Glyde Jerry E. Schmidt 1960 sh: 5th Places =118 Name Gerald P. Glyde Gery R. Eliasen Richard D. Peckham Jerry E. Schmidt	Time 20:25 20:35 Time 19:58 20:49 21:02 21:05
Time = 2 Place 61 82 92 99 157 171 175 Team fir Time = 2 Place 13 108 121 134 144 183 198	nish: 22nd 2:36:01 Places = 491 Name Bill Michel Dylan Olchin Raegan Robb Josh Lybarger Paul Michel Mike Nicks Paul Digrappa 2000 nish: 21st 2:39:44.3 Places = 520 Name Bryan Berryhill, Sr Reagan Robb, So Josh Lybarger, Jr Dylan Olchin, So Chris Cole, Sr Gabe Olchin, Fr Rob Vermillion, Jr	30:41 31:02 31:09 31:13 31:56 32:14 32:19 Time 30:46.8 32:01.9 32:13.7 32:18.6 32:23.3 32:55.7	Place 42 103 Team fini Time = Place 36 65 73 102 157 197 225 Team fini Place 58 131	ish: N/A Name Greg Duhaime John Bramley 1975 ish: 8th Places = 300 Name Don Howieson Gregg Duhaime Bobby Grubbs Ed Bundy A. Scott Boyd W. Elliott Drumright Jon Sinclair 1974 ish: N/A Name Greg Duhaime Don Howieson	29:31.01 30:04.35 Time 29:38.5 30:00.2 30:02.1 30:19.9 30:46.3 31:08.3 31:31.9	Place 47 Team fini Place 10 13 Team fini Time = Place 3 25 36 40	Name Gerald P. Glyde 1961 sh: N/A Name Gerald P. Glyde Jerry E. Schmidt 1960 sh: 5th Places =118 Name Gerald P. Glyde Gery R. Eliasen Richard D. Peckham Jerry E. Schmidt	Time 20:25 20:35 Time 19:58 20:49 21:02 21:05
Time = 2 Place 61 82 92 99 157 171 175 Team fir Time = 2 Place 13 108 121 134 144 183 198	nish: 22nd 2:36:01 Places = 491 Name Bill Michel Dylan Olchin Raegan Robb Josh Lybarger Paul Michel Mike Nicks Paul Digrappa 2000 nish: 21st 2:39:44.3 Places = 520 Name Bryan Berryhill, Sr Reagan Robb, So Josh Lybarger, Jr Dylan Olchin, So Chris Cole, Sr Gabe Olchin, Fr Rob Vermillion, Jr	30:41 31:02 31:09 31:13 31:56 32:14 32:19 Time 30:46.8 32:01.9 32:13.7 32:18.6 32:23.3 32:55.7 33:27.4	Place 42 103 Team fini Time = Place 36 65 73 102 157 197 225 Team fini Place 58 131	ish: N/A Name Greg Duhaime John Bramley 1975 ish: 8th Places = 300 Name Don Howieson Gregg Duhaime Bobby Grubbs Ed Bundy A. Scott Boyd W. Elliott Drumright Jon Sinclair 1974 ish: N/A Name Greg Duhaime Don Howieson 1973 ish: N/A Name	29:31.01 30:04.35 Time 29:38.5 30:00.2 30:02.1 30:19.9 30:46.3 31:08.3 31:31.9 Time 31:07.92 31:54.21	Place 47 Team fini Place 10 13 Team fini Time = Place 3 25 36 40	Name Gerald P. Glyde 1961 sh: N/A Name Gerald P. Glyde Jerry E. Schmidt 1960 sh: 5th Places =118 Name Gerald P. Glyde Gery R. Eliasen Richard D. Peckham Jerry E. Schmidt	Time 20:25 20:35 Time 19:58 20:49 21:02 21:05
Time = 2 Place 61 82 92 99 157 171 175 Team fir Time = 2 Place 13 108 121 134 144 183 198	nish: 22nd 2:36:01 Places = 491 Name Bill Michel Dylan Olchin Raegan Robb Josh Lybarger Paul Michel Mike Nicks Paul Digrappa 2000 nish: 21st 2:39:44.3 Places = 520 Name Bryan Berryhill, Sr Reagan Robb, So Josh Lybarger, Jr Dylan Olchin, So Chris Cole, Sr Gabe Olchin, Fr Rob Vermillion, Jr 1999 nish: N/A Name	30:41 31:02 31:09 31:13 31:56 32:14 32:19 Time 30:46.8 32:01.9 32:13.7 32:18.6 32:23.3 32:55.7 33:27.4	Place 42 103 Team fini Time = Place 36 65 73 102 157 197 225 Team fini Place 58 131	ish: N/A Name Greg Duhaime John Bramley 1975 ish: 8th Places = 300 Name Don Howieson Gregg Duhaime Bobby Grubbs Ed Bundy A. Scott Boyd W. Elliott Drumright Jon Sinclair 1974 ish: N/A Name Greg Duhaime Don Howieson	29:31.01 30:04.35 Time 29:38.5 30:00.2 30:02.1 30:19.9 30:46.3 31:08.3 31:31.9	Place 47 Team fini Place 10 13 Team fini Time = Place 3 25 36 40	Name Gerald P. Glyde 1961 sh: N/A Name Gerald P. Glyde Jerry E. Schmidt 1960 sh: 5th Places =118 Name Gerald P. Glyde Gery R. Eliasen Richard D. Peckham Jerry E. Schmidt	Time 20:25 20:35 Time 19:58 20:49 21:02 21:05
Time = 2 Place 61 82 92 99 157 171 175 Team fir Time = 2 Place 13 108 121 134 144 183 198	nish: 22nd 2:36:01 Places = 491 Name Bill Michel Dylan Olchin Raegan Robb Josh Lybarger Paul Michel Mike Nicks Paul Digrappa 2000 nish: 21st 2:39:44.3 Places = 520 Name Bryan Berryhill, Sr Reagan Robb, So Josh Lybarger, Jr Dylan Olchin, So Chris Cole, Sr Gabe Olchin, Fr Rob Vermillion, Jr 1999 nish: N/A Name	30:41 31:02 31:09 31:13 31:56 32:14 32:19 Time 30:46.8 32:01.9 32:13.7 32:18.6 32:23.3 32:55.7 33:27.4	Place 42 103 Team fini Time = Place 36 65 73 102 157 197 225 Team fini Place 58 131	ish: N/A Name Greg Duhaime John Bramley 1975 ish: 8th Places = 300 Name Don Howieson Gregg Duhaime Bobby Grubbs Ed Bundy A. Scott Boyd W. Elliott Drumright Jon Sinclair 1974 ish: N/A Name Greg Duhaime Don Howieson 1973 ish: N/A Name Louis Groarke	29:31.01 30:04.35 Time 29:38.5 30:00.2 30:02.1 30:19.9 30:46.3 31:08.3 31:31.9 Time 31:07.92 31:54.21	Place 47 Team fini Place 10 13 Team fini Time = Place 3 25 36 40	Name Gerald P. Glyde 1961 sh: N/A Name Gerald P. Glyde Jerry E. Schmidt 1960 sh: 5th Places =118 Name Gerald P. Glyde Gery R. Eliasen Richard D. Peckham Jerry E. Schmidt	Time 20:25 20:35 Time 19:58 20:49 21:02 21:05
Time = 2 Place 61 82 92 99 157 171 175 Team fir Time = 2 Place 13 108 121 134 144 183 198	nish: 22nd 2:36:01 Places = 491 Name Bill Michel Dylan Olchin Raegan Robb Josh Lybarger Paul Michel Mike Nicks Paul Digrappa 2000 nish: 21st 2:39:44.3 Places = 520 Name Bryan Berryhill, Sr Reagan Robb, So Josh Lybarger, Jr Dylan Olchin, So Chris Cole, Sr Gabe Olchin, Fr Rob Vermillion, Jr 1999 nish: N/A Name Bryan Berryhill	30:41 31:02 31:09 31:13 31:56 32:14 32:19 Time 30:46.8 32:01.9 32:13.7 32:18.6 32:23.3 32:55.7 33:27.4	Place 42 103 Team fini Time = Place 36 65 73 102 157 197 225 Team fini Place 58 131 Team fini Place 42	ish: N/A Name Greg Duhaime John Bramley 1975 ish: 8th Places = 300 Name Don Howieson Gregg Duhaime Bobby Grubbs Ed Bundy A. Scott Boyd W. Elliott Drumright Jon Sinclair 1974 ish: N/A Name Greg Duhaime Don Howieson 1973 ish: N/A Name Louis Groarke	29:31.01 30:04.35 Time 29:38.5 30:00.2 30:02.1 30:19.9 30:46.3 31:08.3 31:31.9 Time 31:07.92 31:54.21	Place 47 Team fini Place 10 13 Team fini Time = Place 3 25 36 40	Name Gerald P. Glyde 1961 sh: N/A Name Gerald P. Glyde Jerry E. Schmidt 1960 sh: 5th Places =118 Name Gerald P. Glyde Gery R. Eliasen Richard D. Peckham Jerry E. Schmidt	Time 20:25 20:35 Time 19:58 20:49 21:02 21:05
Time = 2 Place 61 82 92 99 157 171 175 Team fir 7 Place 13 108 121 134 144 183 198 Team fir Place 33	nish: 22nd 2:36:01 Places = 491 Name Bill Michel Dylan Olchin Raegan Robb Josh Lybarger Paul Michel Mike Nicks Paul Digrappa 2000 nish: 21st 2:39:44.3 Places = 520 Name Bryan Berryhill, Sr Reagan Robb, So Josh Lybarger, Jr Dylan Olchin, So Chris Cole, Sr Gabe Olchin, Fr Rob Vermillion, Jr 1999 nish: N/A Name Bryan Berryhill 1991	30:41 31:02 31:09 31:13 31:56 32:14 32:19 Time 30:46.8 32:01.9 32:13.7 32:18.6 32:23.3 32:55.7 33:27.4	Place 42 103 Team fini Time = Place 36 65 73 102 157 197 225 Team fini Place 58 131 Team fini Place 42	ish: N/A Name Greg Duhaime John Bramley 1975 Ish: 8th Places = 300 Name Don Howieson Gregg Duhaime Bobby Grubbs Ed Bundy A. Scott Boyd W. Elliott Drumright Jon Sinclair 1974 Ish: N/A Name Greg Duhaime Don Howieson 1973 Ish: N/A Name Louis Groarke	29:31.01 30:04.35 Time 29:38.5 30:00.2 30:02.1 30:19.9 30:46.3 31:08.3 31:31.9 Time 31:07.92 31:54.21	Place 47 Team fini Place 10 13 Team fini Time = Place 3 25 36 40	Name Gerald P. Glyde 1961 sh: N/A Name Gerald P. Glyde Jerry E. Schmidt 1960 sh: 5th Places =118 Name Gerald P. Glyde Gery R. Eliasen Richard D. Peckham Jerry E. Schmidt	Time 20:25 20:35 Time 19:58 20:49 21:02 21:05
Time = 2 Place 61 82 92 99 157 171 175 Team fir Time = 2 Place 13 108 121 134 144 183 198 Team fir Place 33	nish: 22nd 2:36:01 Places = 491 Name Bill Michel Dylan Olchin Raegan Robb Josh Lybarger Paul Michel Mike Nicks Paul Digrappa 2000 nish: 21st 2:39:44.3 Places = 520 Name Bryan Berryhill, Sr Reagan Robb, So Josh Lybarger, Jr Dylan Olchin, So Chris Cole, Sr Gabe Olchin, Fr Rob Vermillion, Jr 1999 nish: N/A Name Bryan Berryhill 1991 nish: N/A	30:41 31:02 31:09 31:13 31:56 32:14 32:19 Time 30:46.8 32:01.9 32:13.7 32:18.3 32:55.7 33:27.4	Place 42 103 Team fini Time = Place 36 65 73 102 157 197 225 Team fini Place 58 131 Team fini Place 42	ish: N/A Name Greg Duhaime John Bramley 1975 ish: 8th Places = 300 Name Don Howieson Gregg Duhaime Bobby Grubbs Ed Bundy A. Scott Boyd W. Elliott Drumright Jon Sinclair 1974 ish: N/A Name Greg Duhaime Don Howieson 1973 ish: N/A Name Louis Groarke 1972 ish: N/A Name	29:31.01 30:04.35 Time 29:38.5 30:00.2 30:02.1 30:19.9 30:46.3 31:08.3 31:31.9 Time 29:40.4	Place 47 Team fini Place 10 13 Team fini Time = Place 3 25 36 40	Name Gerald P. Glyde 1961 sh: N/A Name Gerald P. Glyde Jerry E. Schmidt 1960 sh: 5th Places =118 Name Gerald P. Glyde Gery R. Eliasen Richard D. Peckham Jerry E. Schmidt	Time 20:25 20:35 Time 19:58 20:49 21:02 21:05
Time = 2 Place 61 82 92 99 157 171 175 Team fir 7 Place 13 108 121 134 144 183 198 Team fir Place 33	nish: 22nd 2:36:01 Places = 491 Name Bill Michel Dylan Olchin Raegan Robb Josh Lybarger Paul Michel Mike Nicks Paul Digrappa 2000 nish: 21st 2:39:44.3 Places = 520 Name Bryan Berryhill, Sr Reagan Robb, So Josh Lybarger, Jr Dylan Olchin, So Chris Cole, Sr Gabe Olchin, Fr Rob Vermillion, Jr 1999 nish: N/A Name Bryan Berryhill 1991 nish: N/A Name	30:41 31:02 31:09 31:13 31:56 32:14 32:19 Time 30:46.8 32:01.9 32:13.7 32:18.6 32:23.3 32:55.7 33:27.4	Place 42 103 Team fini Time = Place 36 65 73 102 157 197 225 Team fini Place 58 131 Team fini Place 42	ish: N/A Name Greg Duhaime John Bramley 1975 Ish: 8th Places = 300 Name Don Howieson Gregg Duhaime Bobby Grubbs Ed Bundy A. Scott Boyd W. Elliott Drumright Jon Sinclair 1974 Ish: N/A Name Greg Duhaime Don Howieson 1973 Ish: N/A Name Louis Groarke	29:31.01 30:04.35 Time 29:38.5 30:00.2 30:02.1 30:19.9 30:46.3 31:08.3 31:31.9 Time 31:07.92 31:54.21	Place 47 Team fini Place 10 13 Team fini Time = Place 3 25 36 40	Name Gerald P. Glyde 1961 sh: N/A Name Gerald P. Glyde Jerry E. Schmidt 1960 sh: 5th Places =118 Name Gerald P. Glyde Gery R. Eliasen Richard D. Peckham Jerry E. Schmidt	Time 20:25 20:35 Time 19:58 20:49 21:02 21:05



										. 000
	2	2009			2002				1996	
Team finis				Team finis				Team finis		
Place	Name		Timo	Place	Name		Timo	Time =	Places = 381	
										- .
128	Kristen F		21:30.2	196	Katie Yemm		22:04.1		Name	Time
162	Ellie Ras	tall	21:45.1					13	Marne Findlay	18:00
					2001			88	Sarah Piccolo	19:02
	2	2008		Team finis	sh: 20th			120	Emily Richards	19:25
Team finis				Time = 1:		- 529		131	Tami McQueen	19:37
Place	Name		Timo	Place	Name	- 020	Time			19:47
			Hille						Jeanie Crist	
146	Ellie Ras	tali		62	Katherine Yemn		21:57		Darla Spillman	20:53
				100	Jennifer Kintzley	У	22:23	171	Kristen Boneberer	20:54
	2	2007		109	Kim Leal		22:30			
Team finis	sh: 15th			118	Colleen Blair		22:34			
Time = 1:		Places =410		140	Christy Larson			In 1000 H	ne NCAA changed	the race
Place		110003 -410	Time		L. Kwiakowski			from a 6k		ino raco
	Name			10/	L. KWIAKUWSKI		23.24	IIOIII a ok	10 a 3N	
75	Kristen A		21:23.3							
92	April Tho		21:30.4		2000				1995	
102	Heather	Loseke	21:33.0	Team finis	sh: 17th			Team finis	sh: N/A	
136	Allison G			Time = 1:		s = 437		Time =	Places = 183	
146	Melissa		21:51.7		Name	0 - 101	Time	Place	Name	Time
						.11				
194	Kristen F		22:19.7		Elizabeth Roode		21:35.7	09	Marne Findlay	18:19
196	Lauren K	(leppin	22:22.5		Marissa Keefe		22:06.3			
				94	Jennifer Kintzley	y	22:12.4		1991	
	2	2006		98	Marget Larson		22:14.9	Team finis	sh: N/A	
Team finis	sh: 24th			120	Katie Yemm		22:27.4	Time =	Places = N/A	
Time = 1:		Places = 475		138	Kim Leal		22:37.4		Name	Time
		110003 - 470	Ti							
Place	Name		Time	177	Christy Virgin		23:10.7	10	Sandy Ham	17:02.1
42	April Tho		21:33.0							
124	Nicole Fe	eest	22:20.3		1999				1990	
112	Danielle	Korb	22:29.7	Team finis	sh: N/A			Team finis	sh: N/A	
113	Kristen A	Anthony	22:29.8	Place	Name		Time	Time =	Places = N/A	
123	Kristen F		22:33.0		Elizabeth Roode	Ш	17:43.3		Name	Time
				33	LIIZADEIII MOOUE	711	17.40.0			
219	Heather		23:28.2					39	Sandy Ham	17:07
240	Ashley V	'elez	24:03.3		1998					
				Team finis	sh: 25					
	2	2004		Time =	Places =185					
Team finis	sh: 26th			Place	Name		Time			
Time =1:5		Places = 635		44	Elizabeth Roode	ıll	17:48			
		r 14062 = 033				511				
Place	Name		Time		Jeanie Crist		18:06			
106	Danielle		21:59.8		Kendra Woodru		18:39			
142	Nicole Fe	eest	22:19.4	184	Kelly Schumach	ner	19:02			
152	Linnea P	udwell	22:22.4	210	Erin Cunninghai	m	19:15			
186	Michelle		22:47.8		Christy Virgin		19:26			
217	Colleen I		23:09.6		Marissa Keefe		19:33			
				222	Mai 155a Reele		19.55			
240	Rebekah	Yetzer	23:51.5							
					1997					
	2	2003		Team finis	sh: 12					
Team finis	sh: 28th			Time =	Places = 279					
Time = 1:	47·46 Q	Places = 574	1	Place	Name		Time			
Place	Name	0000 = 07=	Time		Marne Findlay		17:16			
		anot.				JI.				
80	Nicole Fe		21:18.4		Elizabeth Roode	111	17:38			
112	Michelle		21:30.7		Sarah Piccolo		17:51			
118	Katie Yer	mn	21:33.2	91	Jeanie Crist		17:54			
127	Crystal C	Clark	21:38.4	112	Kendra Woodru	ff	18:08			
137	Colleen B		21:46.2		Marisa Keefe		18:49			
146	Hennifer		21:53.0		Emily Knaub		18:54			
		,		101	Lilling Kilaub		10.04			
179	Sarah M	ckay	22:16.2							



	MEN'S ALL-TIME MW	V CHAMPIO	NSHIP R	ESULTS				
•	2012			2007			2002	
Team fi	nish: 3rd		Team fir	nish: 4th		Team fir	nish: 2nd	
Places	= 75		Places =	= 105		Places =	- 42	
Place	Name	Time	Place	Name	Time	Place	Name	Time
5	Alex Muntefering	24:40.64	9	Jeremy Freed	25:17	2	Austin Vigil	24:37.9
14	Christian Meyer	24:53.09	16	Andres Urbina	25:31	6	Bill Michel	24:44.9
15	Ben Larson	24:53.62	23	Jake Keyser	26:01	9	Dylan Olchin	24:50.4
19	Jacob Morgan	25:05.04	28	Scott Sanders	26:17	10	Josh Glaab	24:50.8
22	Andrew Goodman	25:07.08	29	Kip Taylor	26:22	20	Raegan Robb	25:07.0
	2011			2006			2001	
Team fi	nish: 3rd		Team fir	nish: 3rd		Team fir	nish: 4th	
Places	= 68		Places =	= 88		Places =	= 86	
Place	Name	Time	Place	Name	Time	Place	Name	Time
3	Spenser Lynass	25:11.5	8	Rob Watson	25:05.50	11	Bill Michel	24:48
6	Christian Meyer	25:26.2	16	Jeremy Freed	25:30.50	14	Dylan Olchin	24:58
13	Jake Keyser	25:41.7	18	Ryan Kirkpatrick	25:32.70	16	Josh Lybarger	25:05
20	Andrew Lesser	25:59.6	20	Andrew Urbina	25:38.70	20	Raegan Robb	25:11
26	Ben Larson	26:19.3	27	David Zakavec	26:02.30	25	Mike Nicks	25:30
				2005				
	2010		Team fir	nish: 2nd			2000	
Team fi	nish: 5th		Places =	= 62		Team fir	nish: 2nd	
Places	= 110		Place	Name	Time	Places =	= 56	
Place	Name	Time	6	Josh Glaab	24:41.40	Place	Name	Time
7	Daniel Wallis	25:20.90	8	Rob Watson	24:48.50	1	Bryan Berryhill	24:52.8
22	Spenser Lynass	26:08.80	13	Paul Michel	25:07.00	10	Chris Cole	25:46.8
25	Jake Keyser	26:19.30	17	Jeff Wahl	25:19.70	12	Raegan Robb	25:50.0
31	Jeff Holt	26:39.20	18	Scott Sanders	25:22.10	13	Josh Lybarger	25:51.6
32	Andrew Roberts	26:39.60				20	Dylan Olchin	26:03.0
				2004				
	2009			nish: 4th			1999	
	nish: 4th		Places =				nish: 4th	
Places			Place	Name		Places =		_
Place	Name	Time	-	Mike Nicks		Place	Name	Time
18	Daniel Wallis	24:59.70		Josh Glaab	25:20		Bryan Berryhill	24:39.4
27	John O'Neil	25:44.10		Matt Pettitt	26:05		Rob Vermillion	25:59.1
28	Spenser Lynass	26:01.60		Paul Michel	26:14		Gabe Olchin	26:11.5
29	Jeremy Freed	26:02.90	24	Rob Watson	26:19		Paul McNeely	26:25.1
34	Andrew Roberts	26:23.60				25	Raegan Robb	26:30.1
	0000		T	2003		1 lop fiv	e finishers listed	
Toom f	2008 nish: 4th			nish: 3rd				
Places			Places =	: 53 Name	Time			
Places	= 114 Name	Time		Austin Vigil	24:42			
15		25:07		Bill Michel	24:42			
15 21	Jeremy Freed Daniel Wallis	25:07		Josh Glaab	24:49			
25	Andrew Mauk	25:50		Matt Ciancuilli	24.39			
29	Ryan Friese	25:57		Paul DiGrappa	26:02			
31	Jake Keyser	26:06	22	гаш ыспарра	20.09			
31	Jake Neysel	20.00						



Place Sa					WOME	N'S ALL-TIM	E MW C	HAMPIONSHIP RES	ULTS 🐯
Place Name		2012			2007			2002	
Place Name Time Place Name Time Place Name Time Place Name Time Natitin Hanenburg 21:27.16 2	Team f	inish: 2nd		Team	finish: 1st		Team	finish: 2nd	
8 Whitney Henderson 21:15-23 1 April Thomas 21:20 9 Jennifer Kintzley 21:56.1 10 Kaitlin Hanenburg 21:27:16 2 Kirsten Anthony 21:22 10 Marget Larson 22:03.0 17	Places	= 63		Places	s = 33				
10									
12					•				
16		•			•				
The color of th									
Place Figure F									
Team finish: 2nd Places = 63 Places = 44 Places = 45	1/	Holly Keeper	21:40.57	15	Melissa Thomas	22:19	19	Kim Watson	22:19.8
Place		2011			2006			2001	
Place Name	Team f	inish: 2nd		Team			Team	finish: 2nd	
2	Places	= 63		Places	s = 44		Places	s = 45	
Nicole Peters 21:13.3 6 April Thomas 21:24.3 8 Katie Yemm 21:23 10 Hannah Pensack-Rinehart 10 Kirsten Anthony 21:49.8 10 Colleen Blair 21:34 21:25.9 11 Danielle Korb 21:51.3 13 Kim Leal 21:42 14 Whitney Henderson 21:52.0 14 Heather Loseke 22:07.8 14 Christy Virgin 22:05 2000 Team finish: 2rd Places = 75 Places = 55 15 Places = 60 Place Name Time 11 Danielle Korb 21:32.80 7 Elizabeth Roodell 21:25.7 16 Kendra Gerk 22:24.00 18 Linnea Pudwill 21:57.80 12 Katie Yemm 21:52.8 18 Nicole Peters 22:52.00 Nicole Peters 22:25.00 Nicole Feest 22:24 3 Marisa Keefe 22:46.8 19 Kristen Hemphill 21:37.70 12 Nicole Feest 22:49 13 Marisa Keefe 13:24.9 19 Kristen Hemphill 21:37.70 12 Nicole Feest 22:49 13 Marisa Keefe 13:24.9 19 Kristen Hemphill 21:37.70 12 Nicole Feest 22:49 13 Marisa Keefe 13:24.9 19 Kristen Hemphill 21:37.70 12 Nicole Feest 22:49 13 Marisa Keefe 13:24.9 19 Kristen Hemphill 21:37.70 12 Nicole Feest 22:49 13 Marisa Keefe 13:24.9 19 Kristen Hemphill 21:37.70 12 Nicole Feest 22:49 13 Marisa Keefe 13:24.9 10 Kendra Gerk 22:40.70 15 Linnea Pudwill 23:04 15 Jeanie Crist 13:34.1 14 Sarah Heuer 22:08.30 15 Linnea Pudwill 23:04 15 Jeanie Crist 18:35.1 15 Nicole Peters 22:15.80 17 Colleen Blair 23:01 18 Marget Larson 18:53.7 2008 Team finish: 2nd Team finish: 2nd Time 16 Marget Larson 18:53.7 2008 Team finish: 2nd Team finish: 2nd Time 18:34.1 21 18 Alize	Place	Name	Time	Place	Name	Time	Place	Name	Time
10	2	Ellie Keyser	21:00.4	3	Nicole Feest	21:14.1	4	Marget Larson	21:09
21:25.9 11	5	Nicole Peters	21:13.3	6	April Thomas	21:24.3	8	Katie Yemm	21:23
Whitney Henderson Kaitlin Hanenburg 21:52.0 14 Heather Loseke 22:07.8 14 Christy Virgin 22:05	10	Hannah Pensack-Rine	ehart	10	Kirsten Anthony	21:49.8	10	Colleen Blair	21:34
2010 Team finish: 2nd Places = 75 Places = 55		9		11	Danielle Korb	21:51.3	13	Kim Leal	21:42
2010 Team finish: 3rd Team finish: 2nd Places = 75 Places = 55		•		14	Heather Loseke	22:07.8	14	Christy Virgin	22:05
Team finish: 2nd	23	Kaitlin Hanenburg	22:25.4						
Places = 60		0040		T			Т		
Places Name Name Time Place Name Name Time Place Name Time Name Name Time Name Name Time Place Name Time Place Name Time Place Name Time Name Name Time Place Name Time Name Name Time Name Name Time Place Name Time Name Name Time Name Name Time Name Name Name Time Name Name Name Name Name Time Name Name Name Name Name Name Name Na	T f								
Place Name Time 11 Danielle Korb 21:32.80 7 Elizabeth Roodell 21:25.7 4 Ellie Keyser 21:44.10 12 April Thomas 21:33.90 10 Jennifer Kintzley 21:40.7 10 Aliese Willard 22:16.50 14 Kristen Hemphill 21:47.40 11 Marisa Keefe 21:46.6 12 Kendra Gerk 22:24.00 18 Linnea Pudwill 21:57.80 12 Katie Yemm 21:52.8 16 Sarah Heuer 22:36.10 20 Kirsten Anthony 22:03.40 16 Marget Larson 22:16.8 18 Nicole Peters 22:52.00 2004 1999 Team finish: 3rd Places = 59 Places = 58 Places = 64 Place Name Time Place Name Time Place Name Time Place Name Time Place Name 10 Ellie Rastall (Keyser) 21:18.40 9 Michelle Carman 22:49 1 Christy Virgin 18:34.1 14 Sarah Heuer 22:08.30 15 Linnea Pudwill 23:04 15<						Timo			Timo
Second Place Color			Timo						
10 Aliese Willard 22:16.50 14 Kristen Hemphill 21:47.40 11 Marisa Keefe 21:46.6 12 Kendra Gerk 22:24.00 18 Linnea Pudwill 21:57.80 12 Katie Yemm 21:52.8 16 Sarah Heuer 22:36.10 20 Kirsten Anthony 22:03.40 16 Marget Larson 22:16.8 18 Nicole Peters 22:52.00 2009 Team finish: 2nd Team finish: 2nd Team finish: 2nd Places = 59 Places = 58 Places = 64 Place Name Time 6 Danielle Korb 22:24 6 Elizabeth Roodell 17:46.9 5 Ellie Rastall (Keyser) 21:18.40 9 Michelle Carman 22:49 13 Marisa Keefe 18:28.9 9 Kristen Hemphill 21:37.70 12 Nicole Feest 22:53 14 Christy Virgin 18:34.1 14 Sarah Heuer 22:08.30 15 Linnea Pudwill 23:04 15 Jeanie Crist 18:35.1 15 Nicole Peters 22:15.80 17 Colleen Blair 23:10 18 Marget Larson *Top five finishers listed* 2003 Team finish: 4th Places = 62 Places = 121 Place Name Time Place Name Time 9 Katie Yemm 22:17 10 Ellie Rastall (Keyser) 21:59 10 Michelle Carman 22:19									
12 Kendra Gerk 22:24.00 18 Linnea Pudwill 21:57.80 12 Katie Yemm 21:52.8 16 Sarah Heuer 22:36.10 20 Kirsten Anthony 22:03.40 16 Marget Larson 22:16.8 18 Nicole Peters 22:52.00 2004 1999 Team finish: 3rd Places = 59 Places = 58 Place Name Time Places = 58 Places = 64 Places = 59 Places = 58 Places = 64 Place Name Time Place Name Time Place Name Time Places = 68 Time Places = 68 Time Places = 62 Places = 121 Places = 62 Places Name Time Place Name Time Name Name Name Name Name Name Name Na		•			•			•	
Sarah Heuer 22:36.10 20 Kirsten Anthony 22:03.40 16 Marget Larson 22:16.8									
Nicole Peters 22:52.00 2004 1999 1999 2009 Team finish: 2nd Team finish: 3rd Places = 59 Places = 58 Places = 64 Place Name Time Place Name Time Place Name Time Place Name Time Places 17:46.9 17:46.9 17:46.9 18:28.9 18:28.9 18:28.9 19 Kristen Hemphill 21:37.70 12 Nicole Feest 22:53 14 Christy Virgin 18:34.1 14 Sarah Heuer 22:08.30 15 Linnea Pudwill 23:04 15 Jeanie Crist 18:35.1 15 Nicole Peters 22:15.80 17 Colleen Blair 23:10 18 Marget Larson 18:53.7 18									
2009 Team finish: 2nd Places = 64 Place Name Time Place Name Time Place Name Time Place Name Time Place Name Time Place Name Time Places = 58 Places = 58 Time Place Name Time </td <td></td> <td></td> <td></td> <td></td> <td>Turotori 7 untiloriy</td> <td>LL.00.10</td> <td></td> <td>margot Laroon</td> <td>22.10.0</td>					Turotori 7 untiloriy	LL.00.10		margot Laroon	22.10.0
Team finish: 3rd Places = 59 Places = 58 Places = 64 Place Name Time Places = 58 Places = 64 Place Name Places = 58 Time Place Name Time Places = 58 Time Place Name Time Places = 58 Time Place Name Time Places = 62 Place Name Time Place Name Time Place Name Time Time Time Place N					2004			1999	
Places = 64 Place Name Time Place Name Name Name Time Place Name Name Name Name Name Name Name Nam		2009		Team	finish: 2nd		Team	finish: 2nd	
Place Name Time of Ellie Rastall (Keyser) Danielle Korb 22:24 6 Elizabeth Roodell 17:46.9 5 Ellie Rastall (Keyser) 21:18.40 9 Michelle Carman 22:49 13 Marisa Keefe 18:28.9 9 Kristen Hemphill 21:37.70 12 Nicole Feest 22:53 14 Christy Virgin 18:34.1 14 Sarah Heuer 22:08.30 15 Linnea Pudwill 23:04 15 Jeanie Crist 18:35.1 15 Nicole Peters 22:15.80 17 Colleen Blair 23:10 18 Marget Larson 18:53.7 22 Kendra Gerk 22:40.70 *Top five finishers listed									
5 Ellie Rastall (Keyser) 21:18.40 9 Michelle Carman 22:49 13 Marisa Keefe 18:28.9 9 Kristen Hemphill 21:37.70 12 Nicole Feest 22:53 14 Christy Virgin 18:34.1 14 Sarah Heuer 22:08.30 15 Linnea Pudwill 23:04 15 Jeanie Crist 18:35.1 15 Nicole Peters 22:15.80 17 Colleen Blair 23:10 18 Marget Larson 18:53.7 20 Kendra Gerk 22:40.70 *Top five finishers listed *Top five finishers listed 2003 Team finish: 2nd Team finish: 4th Places = 62 Places = 121 Place Name Time Place Name Time Place Rastall (Keyser) 21:59 10 Michelle Carman 22:17									
9 Kristen Hemphill 21:37.70 12 Nicole Feest 22:53 14 Christy Virgin 18:34.1 14 Sarah Heuer 22:08.30 15 Linnea Pudwill 23:04 15 Jeanie Crist 18:35.1 15 Nicole Peters 22:15.80 17 Colleen Blair 23:10 18 Marget Larson 18:53.7 22 Kendra Gerk 22:40.70 *Top five finishers listed *Top five finishers listed* **Top five finishers listed* **Top five finishers listed *Top five fi									
14 Sarah Heuer 22:08.30 15 Linnea Pudwill 23:04 15 Jeanie Crist 18:35.1 15 Nicole Peters 22:15.80 17 Colleen Blair 23:10 18 Marget Larson 18:53.7 22 Kendra Gerk 22:40.70 2003 Team finish: 2nd Team finish: 4th Places = 62 Place Same Time Place Name Time Place Rastall (Keyser) 21:59 10 Michelle Carman 22:19		, ,							
15 Nicole Peters 22:15.80 17 Colleen Blair 23:10 18 Marget Larson *Top five finishers listed 18:53.7 22 Kendra Gerk 22:40.70 *Top five finishers listed								, ,	
22 Kendra Gerk 22:40.70 *Top five finishers listed 2003 2008 Team finish: 2nd Team finish: 4th Places = 62 Places = 121 Place Name Time Place Name Valie Yemm 22:17 10 Ellie Rastall (Keyser) 21:59 10 Michelle Carman 22:19									
2008 Team finish: 2nd Team finish: 4th Places = 62 Places = 121 Place Name Time Place Name Time 9 Katie Yemm 22:17 10 Ellie Rastall (Keyser) 21:59 10 Michelle Carman 22:19				1/	Colleen Blair	23:10		•	18:53.7
2008 Team finish: 2nd Team finish: 4th Places = 62 Time Places = 121 Place Name Time Place Name Time 9 Katie Yemm 22:17 10 Ellie Rastall (Keyser) 21:59 10 Michelle Carman 22:19	22	Kendra Gerk	22:40.70		2003		10p 1	ive finishers listed	
Team finish: 4th Places = 62 Places = 121 Place Name Time Place Name Time 9 Katie Yemm 22:17 10 Ellie Rastall (Keyser) 21:59 10 Michelle Carman 22:19		2008		Team					
Places = 121 Place Name Time Place Name Time 9 Katie Yemm 22:17 10 Ellie Rastall (Keyser) 21:59 10 Michelle Carman 22:19	Team f								
Place NameTime 9Katie Yemm22:1710Ellie Rastall (Keyser)21:5910Michelle Carman22:19						Time			
10 Ellie Rastall (Keyser) 21:59 10 Michelle Carman 22:19		. = .	Time						
		, ,							
28 Marissa Saunders 22:52 14 Colleen Blair 22:41					,				
30 Nicole Peters 22:58 18 Nicole Feest 22:59	30	Nicole Peters	22:58	18	Nicole Feest	22:59			



2013 COLORADO STATE CROSS COUNTRY

SCHEDULE

<u>Date</u>	Day	Event	Location
09/06/13	Friday	CSU Invite	Fort Collins, Colo.
09/28/13	Saturday	Roy Griak Invitational	St. Paul, Minn.
10/04/13	Friday	Notre Dame Invitational	South Bend, Ind.
10/04/13	Friday	Rocky Mountain Shootout	Boulder, Colo.
10/19/13	Saturday	Pre-Nationals	Terra Haute, Ind.
11/01/13	Friday	Mountain West Championships	Colorado Springs, Colo.
11/15/13	Friday	NCAA Mountain Regional	Ogden, Utah
11/23/13	Saturday	NCAA Championships	Terra Haute, Ind.



