#### HOW DOES LAND USE AFFECT THE RELATIVE ABUNDANCE OF TWO MESOPREDATORS IN THE EASTERN CAPE, SOUTH AFRICA

A.D. Kok, D.M. Parker, T.W. Perr



# FISH-KOWIE CORRIDOR



#### LAND USE CHANGE

- 1800's Present: Livestock pastoralism
- Increase in the number of game farms in the last 20 years
- Hunting, game viewing, conservation
- 9.5% of the landscape is officially protected



#### **HUMAN-CARNIVORE CONFLICT**



## BLACK-BACKED JACKAL (Canis mesomelas)

- Live in pairs and small groups
- Scavenger and hunter
- Diet: vertebrates, invertebrates, plant matter and seeds (Brassine and Parker 2012)



#### CARACAL (*Caracal caracal*)

- Solitary
- Strictly carnivorous
- Diet: rodents and small ungulates
  (Braczkowski et al. 2012)



#### QUESTION

Does the relative abundance of black-backed jackal and caracal differ with regards to land use type in the Fish-Kowie Corridor?

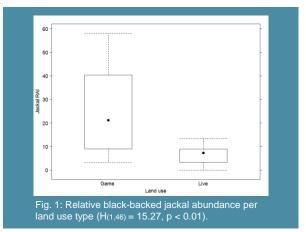


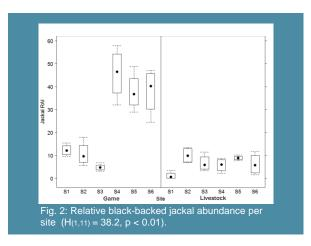
#### **STUDY SITES: SIX PER LAND USE**

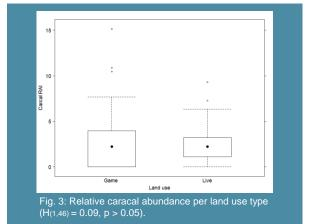


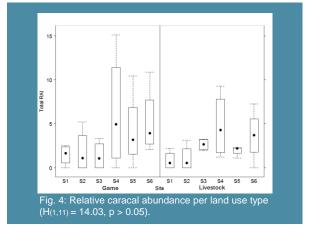
	2	3	
	5	6	
p 1 3	8	9 Rilometers	
	1st Random Points  2nd Random Points  3rd_Random_Points  4th Rotation Points  ETA grid	ך <i>ו</i>	

<b>RESULTS</b> Trap effort and number of photographs taken on two land use types					
	GAME	LIVESTOCK	TOTAL		
Trap nights	18313	18311	36634		
Total photos	35446	45023	80469		
Jackal photos	2456	243	2699		
Caracal photos	89	55	144		









#### CONCLUSION

- Jackal relative abundance is higher on game farms compared to livestock farms
- Localized effect = increasing sample size important
- Caracal relative abundance is similar on both land use types
- Future analysis: effects of covariates and occupancy modelling

### ACKNOWLEDGEMENTS

